



Matthew G. Bevin Governor KENTUCKY STATE POLICE 919 VERSAILLES ROAD FRANKFORT, KY 40601 Phone: (502) 782-1800 www.kentuckystatepolice.org

John C. Tilley Secretary

Richard W. Sanders Commissioner

Crime in Kentucky recipient:

Enclosed is your copy of *Crime in Kentucky* - 2016. This publication would not have been possible to produce without the continued cooperation of all Kentucky Law Enforcement Agencies.

Questions concerning this annual publication or statistics provided by your individual law enforcement agency should be directed to the Program Coordinator of the Kentucky State Police Uniform Crime Reporting section at 502-227-8700.

These statistics will also be available in the future on the Kentucky State Police website at <u>www.kentuckystatepolice.org</u>

Respectfully, C. Newton, Jr. Lt. L

Kentucky State Police Criminal Identification & Records Branch

Enclosure

Kentuc

An Equal Opportunity Employer M/F/D

KentuckyUnbridledSpirit.com

# CRIME IN KENTUCKY

### COMMONWEALTH OF KENTUCKY 2016 CRIME REPORT

MATTHEW G. BEVIN GOVERNOR

RICHARD W. SANDERS COMMISSIONER KENTUCKY STATE POLICE

### TABLE OF CONTENTS

MESSAGE FROM THE GOVERNOR	vi
LETTER OF TRANSMITTAL, COMMISSIONER, KENTUCKY STATE POLICE	vii
DEDICATION	viii
KENTUCKY CRIME FACTS	ix
KENTUCKY'S UNIFORM CRIME REPORTING	1
KENTUCKY UNIFORM CRIME REPORTING SYSTEM	. 3
STATE OFFENSE DATA	. 4
OFFENSE DATA - COLLEGES AND UNIVERSITIES	. 5
CITIES OVER 10,000 IN POPULATION - GROUP A OFFENSES	. 6
TOTAL POPULATION BY COUNTY MAP	. 8
CLEARANCE RATES	. 9
ANIMAL CRUELTY	. 10
ARSON	. 12
ASSAULT OFFENSES	. 14
BRIBERY	. 16
BURGLARY / BREAKING AND ENTERING	. 18
COUNTERFEITING / FORGERY	. 20
DESTRUCTION / DAMAGE / VANDALISM OF PROPERTY	. 22
DRUG / NARCOTIC OFFENSES	. 24
EXTORTION / BLACKMAIL	. 26
FRAUD OFFENSES	. 28
GAMBLING OFFENSES	. 30
HOMICIDE OFFENSES	. 32
HUMAN TRAFFICKING	. 34
KIDNAPPING / ABDUCTION	. 36
LARCENY / THEFT OFFENSES	. 38

### TABLE OF CONTENTS

١	/ALUE OF PROPERTY STOLEN / RECOVERED	39
Ν	MOTOR VEHICLE THEFT	41
F	PORNOGRAPHY / OBSCENE MATERIAL	43
F	PROSTITUTION	45
F	ROBBERY	47
S	SEX OFFENSES (FORCIBLE)	49
S	SEX OFFENSES (NON-FORCIBLE)	51
S	STOLEN PROPERTY	53
V	NEAPON LAW VIOLATIONS	55
OFFEN	NSES BY COUNTY AND AGENCY - REPORTED AND CLEARED	57
PROG	RAMS OF INTEREST	317
0	DOMESTIC VIOLENCE	318
F	HATE / BIAS CRIME	320
DRIVIN	NG UNDER THE INFLUENCE	323
0	DUI ARRESTS BY AGE, SEX, AND RACE	324
۵	DUI CONVICTIONS BY COUNTY	328
STATE	E ARREST DATA	333
S	STATE ARREST DATA - GROUP A & B OFFENSES	334
2	2016 TOTAL ARRESTS BY AGE	335
2	2016 TOTAL ARRESTS BY SEX	336
2	2016 TOTAL ARRESTS BY RACE	337
Т	TOTAL ARRESTS BY COUNTY - ADULT AND JUVENILE	338
C	GROUP-A ARRESTS BY COUNTY MAP	379
C	GROUP-B ARRESTS BY COUNTY MAP	380

### TABLE OF CONTENTS

2016 DRUG ARRESTS	381
BY AREA DEVELOPMENT DISTRICT AND DRUG TYPE	382
BY COUNTY AND DRUG TYPE	383
DRUG LAW ARRESTS BY COUNTY MAP	386
METHAMPHETAMINE LAB RESPONSE GRAPH	387
METHAMPHETAMINE LABS BY COUNTY MAP	388
LAW ENFORCEMENT EMPLOYEES	389
MUNICIPAL POLICE DEPARTMENTS	390
SHERIFF'S DEPARTMENTS	395
COUNTY POLICE DEPARTMENTS	397
DRUG TASK FORCES	398
OTHER LAW ENFORCEMENT AGENCIES	398
COLLEGES/SCHOOLS/UNIVERSITIES & STATE AGENCIES	399
LAW ENFORCEMENT OFFICERS KILLED OR ASSAULTED	401
ELECTRONIC FINGERPRINTS	403
GLOSSARY	407



#### COMMONWEALTH OF KENTUCKY OFFICE OF THE GOVERNOR

MATTHEW G. BEVIN GOVERNOR 700 CAPITOL AVENUE SUITE 100 FRANKFORT, KY 40601 (502) 564-2611 FAX: (502) 564-2517

My Fellow Kentuckians:

The report you are about to read gives an account of serious crimes committed in Kentucky throughout 2016. Each criminal act is a stain on the beauty and integrity of the Commonwealth. In order for Kentucky to be the best possible version of itself, we must focus our energy on preventing crime and developing effective strategies to combat criminal acts.

On the front lines of the fight against crime are our law enforcement officials. The world we live in is unpredictable, at best, and I pray for the safety of those who wear a badge others don't want to put on. I urge you to support our law enforcement officials as they make a daily decision to lay aside their own needs to serve others.



We owe a tremendous debt of gratitude for their protection and service, but the fight against crime in our communities should not begin and end with law enforcement. It should be a priority of all citizens to become actively involved in crime prevention. The information contained in this report is a useful resource for all Kentuckians.

As citizens, we should take our state motto to heart: "United We Stand, Divided We Fall." Together, we must take pride in our Commonwealth. Although there will be challenges in the years to come, with the help of citizens like you, we can make Kentucky not only the greatest, but safest version of itself. United, we can create a Kentucky that shines like a beacon for the entire world to see and emulate.

Sincerely,

Matthew G. Bevin Governor



An Equal Opportunity Employer M/F/D

KentuckyUnbridledSpirit.com



KENTUCKY STATE POLICE 919 Versailles Road Frankfort, Kentucky 40601 www.kentuckystatepolice.org

John C. Tilley Secretary

Richard W. Sanders Commissioner

The Honorable Matthew G. Bevin Governor of Kentucky The Capitol Frankfort, Kentucky 40601

Dear Governor Bevin:

Matthew G. Bevin

Governor

In accordance with Chapter 17 of the Kentucky Revised Statutes, I am pleased to submit to you and the citizens of Kentucky the 47th annual Crime in Kentucky Report.

It should be noted that these crime statistics could not have been accurately compiled without the dedication and cooperation of all law enforcement agencies throughout the Commonwealth.

The Kentucky State Police pledges its continued support to improving the quality, accuracy, and timeliness of Kentucky's Uniform Crime Reporting System.



Respectfully Submitted,

VilW. Santu

Richard W. Sanders Commissioner




An Equal Opportunity Employer M/F/D

### **DEDICATION**

We are very proud to report that in 2016, no Kentucky law enforcement officer had to pay the ultimate sacrifice of giving their life in the line of duty for the citizens of this great Commonwealth.

This book is dedicated to all of the law enforcement officers and support personnel that were dedicated to upholding the laws and serving the citizens of Kentucky. Their continued support and cooperation made possible the 2016 **Crime in Kentucky** publication.



### 2016 KENTUCKY CRIME FACTS

- 280,581 serious crimes reported in 2016.
- A serious crime was committed every approximately every 2 minutes.
- Homicide offenses were committed approximately every 18 hours.
- Firearms were used in 71% of all homicides.
- Motor vehicle thefts were committed approximately every 49 minutes.
- Forcible sex offenses were committed approximately every 1.5 hours.
- Robbery was committed approximately every 2 hours.
- 45% of violent crimes were cleared by an arrest.
- 1,732 police officers were assaulted.
- 19% of property crimes were cleared by an arrest.
- Property crimes outnumbered violent crimes by 2.7 to 1.
- There were 23,443 counts of DUI violations.
- There were 75,710 counts of drug violations.
- Arrests for crimes in 2016 totaled 395,695 counts.



# KENTUCKY'S UNIFORM CRIME REPORTING SYSTEM

#### KENTUCKY'S UNIFORM CRIME REPORTING SYSTEM

**Prior to July 1, 1987**, Kentucky's Uniform Crime Reporting System was based on the accumulation of a monthly summary of criminal offenses and arrests by state and local law enforcement agencies. The data submitted was sufficient for broad analysis of general crime trends, however, it did not provide necessary tools for detailed studies required to meet the needs of criminal justice professionals, the law enforcement community, and Kentucky Legislators. **After July 1, 1987**, law enforcement agencies began a transition to "incident" information, which differed from "summary" in that it provided full detail crime specifics. This marked the beginning of Kentucky's Incident Based Reporting System, which required the submission of either the Uniform Offense Report (UOR1) or the uniform data elements as contained in the statewide database. The state has been certified for National Incident Based Reporting System (NIBRS) reporting, which is already taking place in the majority of law enforcement agencies within Kentucky. As more agencies become technologically able to submit incident based information, our crime data will become more complete – thus greatly enhancing our query capabilities.

#### 2011

Previous versions of the Crime in Kentucky publication have provided data in the format of Part I and Part II crimes. Part I crimes consisted of 8 offense categories that were considered to be serious crimes. These were listed on individual offense pages and statistical information was provided with regard to the particular offense. In an effort to reflect the standards of reporting and information gathering that the FBI uses when compiling data, the Kentucky State Police repository moved in 2011 from a Part I and II crime reporting format to a Group-A and Group-B format.

#### 2015

Publications for the years spanning 2011 through 2014 did not include summary agency data in Group-A and Group-B format due to the differing crime categories. For these statistical books, this information was provided in a separate location from the IBR agency data, and placed in a "Summary Agency" section provided in Part-I/Part-II format. Those remaining agencies that submitted data in Summary format have since moved to NIBRS reporting and are now included with the rest of the IBR data. The Summary section has been removed as a result with the caveat that a single agency remains Summary. This remaining agency, however, only reports Arson offenses and therefore was able to be added accurately with the rest of the IBR data.

#### 2016

In 2016, the categories of Animal Cruelty and Human Trafficking were added to the Group-A offenses list.

#### **Group-A**

Like Part-I offense categories, Group-A categories comprise the more serious crimes, such as Homicide, Robbery, and Arson, yet expands the number collected compared to Part-I. Many of the offense categories carry subcategories that break down crimes even further. As an example: Aggravated Assault, Simple Assault, and Intimidation all fall under the Assault Offense category. Impersonation, Welfare Fraud, and Wire Fraud would all fall under the Fraud Offense category.

#### **Group-B**

Group-B Crimes consist of the less severe offenses such as Trespassing, Drunkenness, and Disorderly Conduct, as well as, All Other Offenses for those Group-B crimes that do not fall directly into a specified offense.

#### Note

The offenses listed in this publication match the FBI's Group-A and B categories, less those that Kentucky does not recognize. For example, the FBI has a category for Embezzlement, however, Kentucky does not have a violation code for embezzlement and instead sees this as a theft offense, therefore, these categories have not been included.

Group-A Offenses	Offenses Reported						
Classification	2015	2016	Increase or Decrease	% of Total Offenses			
Animal Cruelty	-	449	-	0.16%			
Arson	627	778	24.08%	0.28%			
Assault Offenses	41,531	41,823	0.70%	14.91%			
Bribery	75	85	13.33%	0.03%			
Burglary/Breaking and Entering	23,430	21,989	-6.15%	7.84%			
Counterfeiting/Forgery	7,757	7,050	-9.11%	2.51%			
Destruction/Damage/Vandalism of Property	24,586	25,231	2.62%	8.99%			
Drug/Narcotic Offenses	55,267	59,887	8.36%	21.34%			
Extortion/Blackmail	47	66	40.43%	0.02%			
Fraud Offenses	12,947	12,363	-4.51%	4.41%			
Gambling Offenses	31	18	-41.94%	0.01%			
Homicide Offenses	367	474	29.16%	0.17%			
Human Trafficking	-	43	-	0.02%			
Kidnapping/Abduction	936	994	6.20%	0.35%			
Larceny/Theft Offenses	77,881	77,588	-0.38%	27.65%			
Motor Vehicle Theft	9,500	10,620	11.79%	3.79%			
Pornography/Obscene Material	3,618	3,018	-16.58%	1.08%			
Prostitution Offenses	404	424	4.95%	0.15%			
Robbery	3,826	3,623	-5.31%	1.29%			
Sex Offenses (Forcible)	4,709	5,050	7.24%	1.80%			
Sex Offenses (Non-Forcible)	625	582	-6.88%	0.21%			
Stolen Property Offenses (Receiving, etc.)	4,183	4,531	8.32%	1.61%			
Weapon Law Violations	3,400	3,895	14.56%	1.39%			
Total Group-A Offenses	275,747	280,581	1.75%	100.00%			

The total number of Group A crimes reported by law enforcement agencies in Kentucky during 2016 is shown in the chart above. These overall statistics reflect only offenses reported to or known by the police.

When making comparisons between years, the following should be taken into account: (1) Data is not inclusive of all offenses reported to the police; (2) Increases or decreases in the number of crimes reported can be attributed to a variety of factors, including methods of reporting and tabulating on the part of law enforcement agencies; (3) Differing levels of citizen awareness and their responsibility to report crimes have a direct impact on the number of reports received by police.

Note: A comparison of data for Animal Cruelty and Human Trafficking offenses cannot be made from prior year statistics, as these offense categories were only recently added to the Group-A crimes list in 2016.

#### OFFENSE DATA COLLEGES AND UNIVERSITIES

GROUP-A	Eastern KY University	Kentucky State University	Morehead University	Transylvania University	Murray St. University	Northern KY University	of	University of Louisville	Western KY University	Total
Animal Cruelty	0	0	0	0	0	0	0	0	0	0
Arson	0	0	0	0	0	0	1	1	1	3
Assault Offenses	40	2	14	0	22	18	162	59	16	333
Bribery	2	0	0	0	0	0	0	0	0	2
Burglary / Breaking and Entering	48	2	15	0	7	10	23	25	28	158
Counterfeiting / Forgery	1	0	0	0	0	7	3	3	6	20
Destruction / Damage / Vandalism of Property	95	1	13	0	20	13	167	97	48	454
Drug / Narcotic Offenses	62	6	5	0	42	29	341	12	36	533
Extortion / Blackmail	0	0	0	0	0	1	0	1	2	4
Fraud Offenses	5	0	8	0	6	3	33	8	3	66
Gambling Offenses	0	0	0	0	0	0	0	0	0	0
Homicide Offenses	0	0	0	0	0	0	0	0	0	0
Human Trafficking	0	0	0	0	0	0	0	0	0	0
Kidnapping / Abduction	0	0	0	0	0	0	0	0	0	0
Larceny / Theft Offenses	161	12	41	2	67	61	533	294	97	1,268
Motor Vehicle Theft	6	0	0	0	7	0	31	15	2	61
Pornography/Obscene Material	1	0	0	0	0	0	0	0	0	1
Prostitution Offenses	0	0	0	0	0	0	0	0	0	0
Robbery	2	0	0	0	0	0	8	6	1	17
Sex Offenses (Forcible)	11	0	2	0	8	0	12	5	2	40
Sex Offenses (Nonforcible)	0	0	0	0	0	0	0	0	0	0
Stolen Property Offenses (Receiving, etc.)	2	0	1	0	0	0	25	5	0	33
Weapon Law Violations	4	0	0	0	0	0	3	1	1	9
TOTAL GROUP-A OFFENSES	440	23	99	2	179	142	1,342	532	243	3,002

\*The chart above shows Group-A offenses which were reported by college and university campuses with security/police departments.

#### **KENTUCKY "CRIME INDEX" = 6,325**

The crime index, or rate, is used nationally and is derived from the following formula: Population divided by 100,000 = XNumber of offenses divided by X =Crime Index

Kentucky's crime index for 2016 is based on the current estimated population of 4.43 million.

#### A SERIOUS CRIME OCCURS IN KENTUCKY APPROXIMATELY EVERY 2 MINUTES

#### Below, Group-A offenses are shown for those cities with over 10,000 in population.

\*\* The crime index number calculated above is based only on Group-A Offense data that was reported to the state.

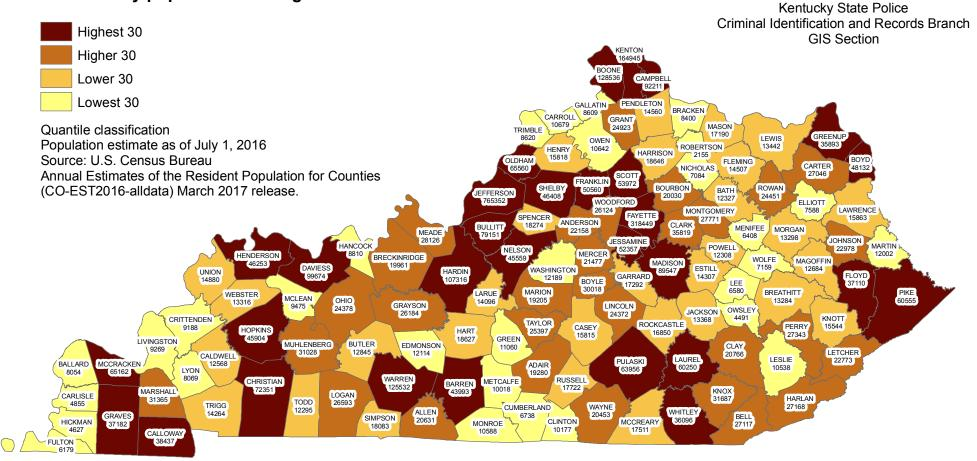
	-			liculated abo	ve is based o	iny on Oroup		iata tilat was	reported to t	ne state.		
CITIES	Animal Cruelty Offenses	Arson	Assault Offenses	Bribery	Burglary / Breaking and Entering	Counterfeiting/Forgery	Destruction/Damage/Vandalism of Property	Drug/Narcotic Offenses	Extortion/Blackmail	Fraud Offenses	Gambling Offenses	Homicide Offenses
Ashland	2	9	297	3	159	47	158	332	1	94	0	5
Bardstown	0	1	151	1	80	67	65	505	0	117	0	8
Berea	1	1	244	0	158	120	117	324	0	68	0	2
Bowling Green	11	8	1,228	3	599	317	1,140	1,351	2	570	1	7
Campbellsville	2	0	256	0	169	43	136	333	0	56	0	4
Covington	0	6	812	2	296	96	484	1,377	0	158	0	3
Danville	0	3	220	1	116	33	114	422	0	77	0	1
Elizabethtown	0	2	347	1	135	69	102	851	1	89	1	10
Erlanger	0	3	127	0	40	12	93	232	2	40	0	2
Florence	0	5	352	0	159	138	397	629	1	246	0	4
Fort Thomas	0	0	55	0	16	3	36	183	0	27	0	1
Frankfort	7	13	939	0	356	258	424	784	0	356	0	7
Georgetown	1	9	556	0	203	92	323	472	1	133	0	0
Glasgow	1	2	401	0	169	86	190	644	1	57	0	3
Henderson	1	1	667	3	216	83	371	809	0	86	0	1
Hopkinsville	109	2	535	2	275	172	334	817	1	376	2	6
Independence	0	2	188	0	51	21	94	180	1	75	0	0
Jeffersontown	0	0	82	2	91	22	117	35	0	30	0	1
Lawrenceburg	2	5	108	0	49	28	27	252	0	72	0	1
Lexington	18	43	4,326	6	2,513	958	4,840	3,698	12	1,480	0	28
Louisville	1	408	11,213	3	6,464	611	6,509	11,627	13	3,264	7	128
Lyndon	0	0	1	0	0	2	0	0	0	0	0	0
Madisonville	9	2	300	1	101	122	64	758	0	78	0	3
Mayfield	3	4	380	2	156	71	142	707	0	86	0	0
Mt. Washington	0	1	120	0	42	9	77	152	0	46	0	2
Murray	3	4	376	0	216	66	226	554	2	72	0	6
Newport	1	3	196	3	104	67	199	579	0	74	0	4
Nicholasville	4	5	334	1	303	149	268	478	0	153	0	0
Owensboro	1	19	1,291	5	606	64	893	1,812	1	154	0	4
Paducah	0	11	1,302	1	282	214	590	1,363	0	320	0	3
Radcliff	2	10	939	0	157	80	132	674	1	80	0	3
Richmond	8	9	718	3	466	104	458	1,566	1	229	0	3
Shelbyville	1	6	235	0	126	96	154	262	1	80	0	1
Shepherdsville	5	5	363	0	186	64	192	334	1	80	0	5
Shively	1	1	248	1	153	15	215	46	2	50	0	4
Somerset	5	6	234	1	201	109	74	474	0	188	0	2
St. Matthews	0	1	145	0	91	14	145	80	0	153	0	0
Winchester	0	0	412	1	255	66	278	435	0	85	0	3
Total	199	610	30,698	46	15,759	4,588	20,178	36,131	45	9,399	11	265

#### CONTINUED

CITIES	Human Trafficking Offenses	Kidnapping/Abduction	Larceny/Theft Offenses	Motor Vehicle Theft	Pornography/Obscene Material	Prostitution Offenses	Robbery	Sex Offenses, Forcible	Sex Offenses, Non-Forcible	Stolen Property Offenses (Receiving, etc.)	Weapon Law Violations	Total
Ashland	0	5	879	44	10	2	20	44	12	57	9	2,189
Bardstown	0	2	257	48	58	0	8	20	8	15	12	1,423
Berea	0	7	519	72	1	0	8	290	11	59	25	2,027
Bowling Green	2	24	3,168	209	41	2	94	175	19	102	100	9,173
Campbellsville	0	9	395	36	3	0	10	34	9	16	20	1,531
Covington	2	26	1,072	130	8	3	110	82	7	120	68	4,862
Danville	0	8	237	28	1	2	8	18	1	30	22	1,342
Elizabethtown	0	10	439	54	121	1	24	47	6	35	31	2,376
Erlanger	0	6	265	28	4	1	13	24	3	13	5	913
Florence	1	5	1,655	107	8	93	51	68	1	69	15	4,004
Fort Thomas	0	0	95	10	0	1	1	4	1	6	5	444
Frankfort	2	25	1,146	125	29	0	41	71	2	51	59	4,695
Georgetown	0	14	1,013	72	15	0	27	46	6	46	35	3,064
Glasgow	0	3	428	54	55	0	6	22	7	23	33	2,185
Henderson	0	21	718	72	17	0	28	35	1	52	55	3,237
Hopkinsville	0	25	895	80	4	0	51	62	11	41	63	3,863
Independence	2	4	188	17	4	1	5	21	3	26	11	894
Jeffersontown	0	2	502	82	1 23	0	23	11	0	32	5	1,038
Lawrenceburg	2 21	6 118	239 11,691	18 1,354	23	0 82	8 613	14 590	4 28	7 484	13 288	878
Lexington Louisville	0	222	22,375	4,563	356	82 189	1,652	427	28 16	484	288 949	33,420
Lyndon	0	0	5	4,303	0	0	0	0	0	0	0	72,066
Madisonville	1	11	385	31	6	0	8	25	2	24	43	1,974
Mayfield	0	13	440	37	83	0	12	42	4	41	59	2,282
Mt. Washington	0	2	247	21	4	0	4	12	1	8	7	760
Murray	1	10	702	33	2	0	11	42	5	36	56	2,423
Newport	0	3	630	50	3	0	34	22	1	59	19	2,051
Nicholasville	1	9	1,015	75	129	0	32	42	5	122	33	3,158
Owensboro	0	22	2,583	293	28	1	59	125	6	30	89	8,086
Paducah	0	19	1,506	126	38	2	37	97	8	51	94	6,064
Radcliff	0	17	542	45	4	0	30	52	6	39	58	2,871
Richmond	0	32	1,747	127	11	1	49	73	4	154	58	5,821
Shelbyville	0	8	451	33	106	0	7	21	1	24	8	1,621
Shepherdsville	0	4	629	118	9	1	14	41	5	58	17	2,131
Shively	0	7	417	135	0	1	66	16	0	81	9	1,468
Somerset	0	8	606	81	9	0	12	30	16	39	43	2,138
St. Matthews	0	5	672	64	0	0	26	8	0	20	2	1,426
Winchester	0	15	969	70	6	1	22	43	3	12	18	2,694
Total	35	727	61,722	8,543	1,426	384	3,224	2,801	223	3,151	2,436	202,601

#### Group-A offenses are shown for those cities with over 10,000 in population.

#### Total county population ranking



# Year 2016

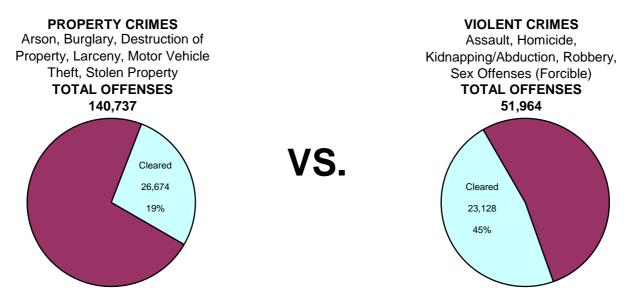
### **Total Population by County**

#### CLEARANCE RATES

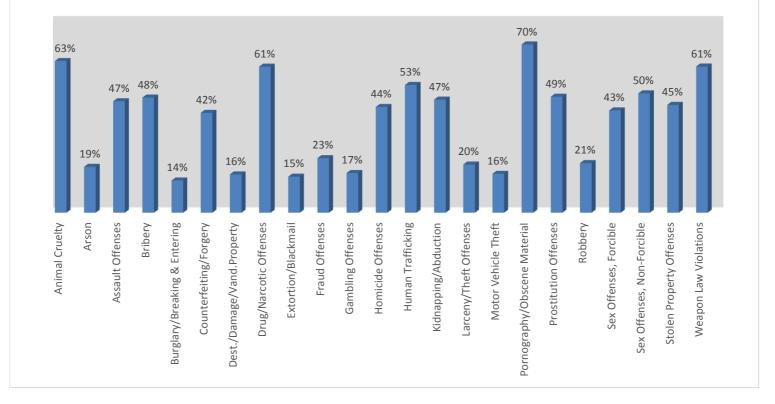
Clearance rates are the percentages of cases cleared (through arrest or exceptional means) when compared with the total number of offenses reported to or known by the police. As shown in the chart, clearance rates for property crimes are traditionally low. With the exception of robbery, clearance rates for violent crimes are high. High clearance rates for murder, rape, and assault are attributable to the fact that the perpetrator is known, recognizable, or in some way usually associated with the victim. Low clearance rates for property crimes can be attributed to the difficulty of the victim identifying the perpetrator.

The pie charts below depict the relative clearance rates of property versus violent Group A crimes.

#### Property Crimes Outnumbered Violent Crimes approximately 2.7 to 1



The graph below depicts relative clearance rates for each of the Group-A crimes.



#### **CLEARANCE RATES (%)**

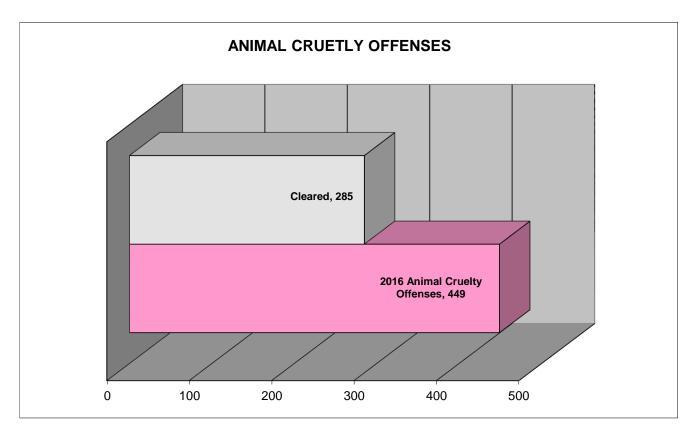
#### ANIMAL CRUELTY

#### **DEFINITION**

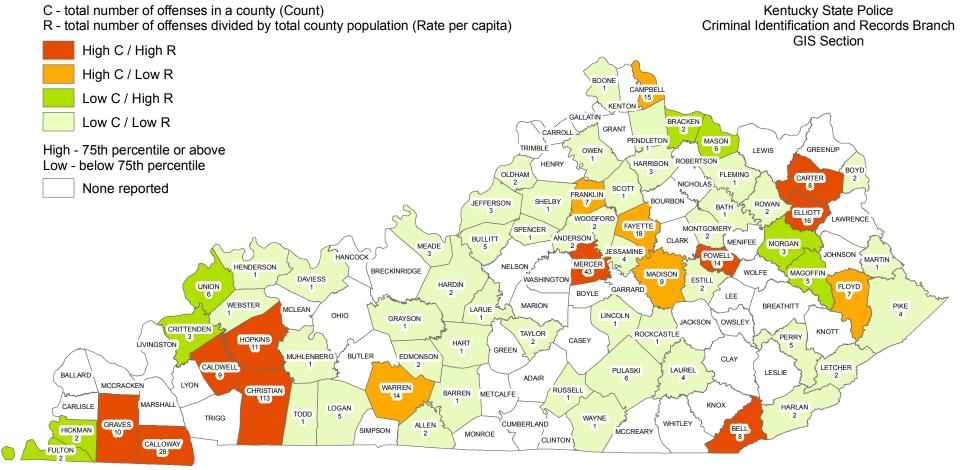
Intentionally, knowingly, or recklessly taking an action that mistreats or kills any animal without just cause, such as torturing, tormenting, mutilation, maiming, poisoning, or abandonment. Included are instances of duty to provide care, e.g., shelter, food, water, care if sick or injured; transporting or confining an animal in a manner likely to cause injury or death; causing an animal to fight with another; inflicting excessive or repeated unnecessary pain or suffering, e.g., uses objects to beat or injure an animal.

NUMBER OF ANIMAL CRUELTY OFFENSES	CLEARED	CLEARANCE RATE
449	285	63%

#### ANIMAL CRUELTY WAS COMMITTED APPROXIMATELY EVERY 19 HOURS



\*Definitions acquired from www.fbi.gov



## Year 2016 Animal Cruelty Offenses by County

#### ARSON

#### DEFINITION

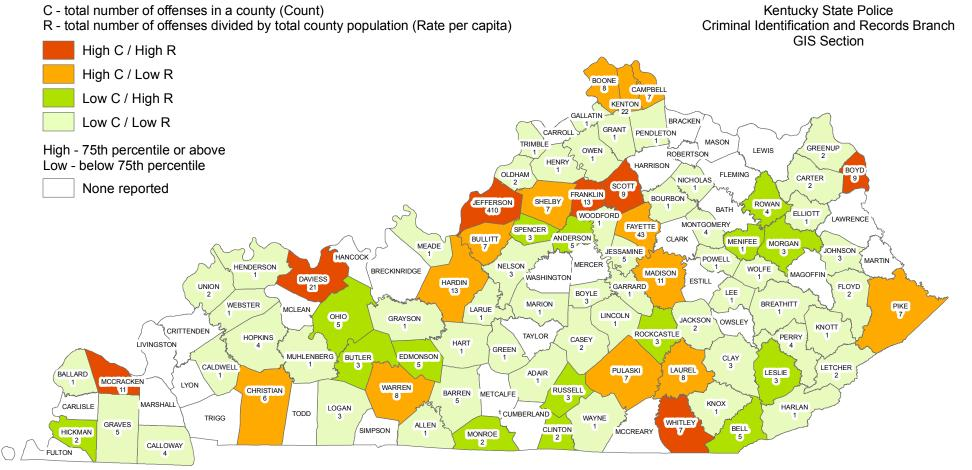
Arson includes any willful or malicious burning or attempt to burn (with or without intent to defraud) a residence, public building, motor vehicle or aircraft, personal property of another, etc. Only fires determined to have been willfully or maliciously set are classified as arson.

NUMBER OF ARSONS	CLEARED	CLEARANCE RATE
778	150	19%

The chart below shows the number of arsons by property classification, and the estimated value of property damage or destruction.

#### ARSON WAS COMMITTED APPROXIMATELY EVERY 11 HOURS

PROPERTY CLASSIFICATION	NUMBER OF PROPERTIES DAMAGED	ESTIMATED VALUE OF PROPERTY DAMAGED
Single Occupancy Residential (Houses, Townhouses, Duplexes, etc.)	207	\$ 4,696,495.01
Other Residential (Apartments, Flats, Hotels, Motels, Dorms, etc.)	115	\$ 1,837,450.00
Storage (Barns, Garages, Warehouses, etc.)	28	\$ 511,184.00
Industrial/Manufacturing	0	\$ -
Other Commercial (Stores, Restaurants, Offices, etc.)	28	\$ 2,905,175.00
Community/Public (Churches, Jails, Schools, Colleges, Hospitals, etc.)	17	\$ 133,011.00
All Other Structures (Outbuildings, Monuments, Buildings under Construction, etc.)	36	\$ 1,098,119.00
TOTAL STRUCTURE	431	\$ 11,181,434.01
Motor Vehicles (Autos, Trucks, Buses, Motorcycles, etc.)	111	\$ 744,241.26
Other Mobile Property (Trailers, Recreational Vehicles, Airplanes, Boats, etc.)	5	\$ 25,500.00
TOTAL MOBILE	116	\$ 769,741.26
TOTAL OTHER	231	\$ 108,757.93
GRAND TOTAL	778	\$ 12,059,933.20



## Year 2016 Arson Offenses by County

#### ASSAULT

#### DEFINITION

An unlawful attack by one person upon another.

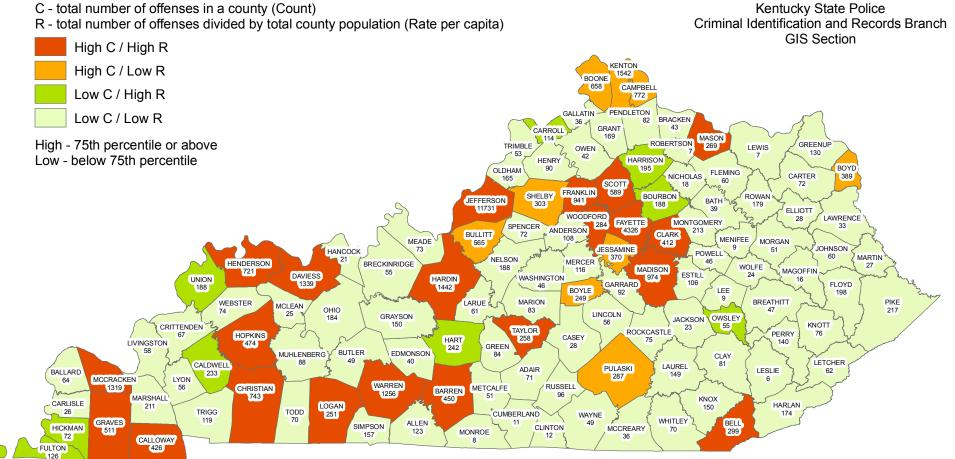
NUMBER OF ASSAULTS	CLEARED	CLEARANCE RATE
41,823	19,527	47%

#### ASSAULT WAS COMMITTED APPROXIMATELY EVERY 12 MINUTES

BREAKDOWN	# OF OFFENSES	CLEARED	CLEARANCE RATE
AGGRAVATED ASSAULT	5,739	2,356	41%
SIMPLE ASSAULT	21,534	9,594	45%
INTIMIDATION	14,550	7,577	52%

Aggravated Assault is an unlawful attack by one person upon another wherein the offender uses a weapon or displays it in a threatening manner, or the victim suffers obvious severe or aggravated bodily injury involving apparent broken bones, loss of teeth, possible internal injury, severe laceration, or loss of consciousness.

WEAPONS USED IN AGGRAVATED ASSAULT				
WEAPON TYPE	NUMBER	% OF TOTAL		
FIREARMS	1,650	25%		
KNIVES	713	11%		
PERSONAL WEAPONS	2,130	33%		
OTHER WEAPONS	1,995	31%		
TOTAL	6,488	100%		



Kentucky State Police

# Year 2016 **Assault Offenses by County**

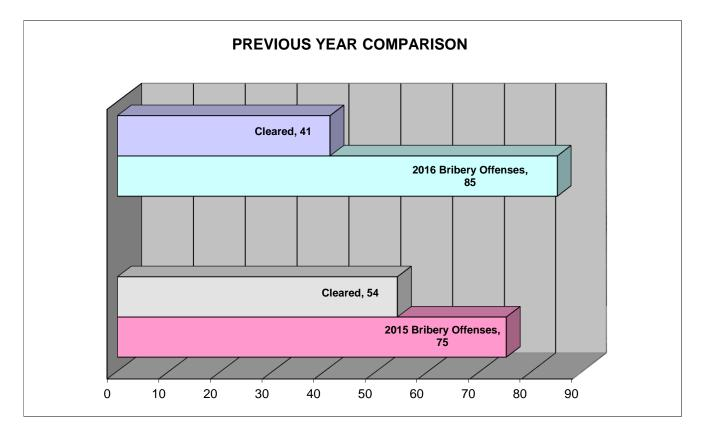
#### BRIBERY

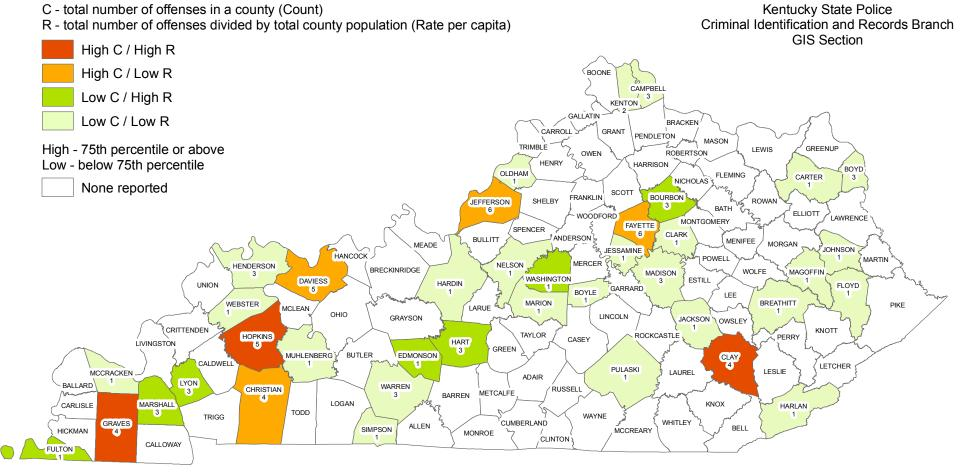
#### **DEFINITION**

The offering, giving, receiving, or soliciting of anything of value (i.e., a bribe, gratuity, or kickback) to sway the judgment or action of a person in a position of trust or influence.

NUMBER OF BRIBERY OFFENSES	CLEARED	CLEARANCE RATE	
85	41	48%	

#### **BRIBERY WAS COMMITTED APPROXIMATELY EVERY 4 DAYS**





### Year 2016 Bribery Offenses by County

#### **BURGLARY / BREAKING AND ENTERING**

#### **DEFINITION**

The unlawful entry into a building or other structure with the intent to commit a felony or a theft.

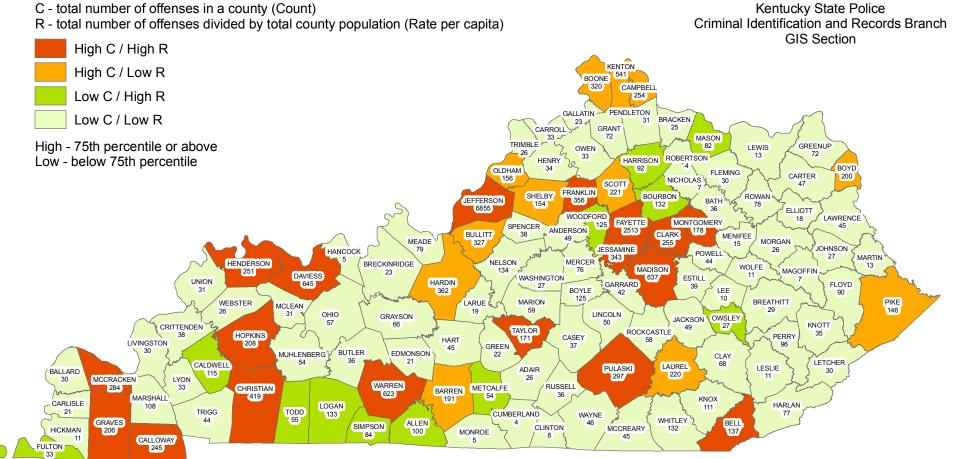
NUMBER OF BURGLARY/BREAKING AND ENTERING OFFENSES	CLEARED	CLEARANCE RATE
21,989	2,974	14%

#### BURGLARY / BREAKING AND ENTERING WAS COMMITTED APPROXIMATELY EVERY 24 MINUTES

#### THE COST OF BURGLARY

Burglary is a crime of opportunity and is most likely to occur when a home or business is not occupied. The burglaries have been separated into residential and non-residential categories. The totals listed below include both day and night occurrences, and the value of property losses reported.

CLASSIFICATION	NUMBER OF OFFENSES	PERCENT OF DISTRIBUTION	то	TAL VALUE	AVERAGE VALUE
	- RESIDENTIAL -				
NIGHT	6,127	28%	\$	12,575,512	\$ 2,052
DAY	9,860	45%	\$	17,957,680	\$ 1,821
UNKNOWN	444	2%	\$	303,498	\$ 684
SUBTOTAL	16,431	75%	\$	30,836,690	\$ 1,877
	- NON-RESIDENTIAL -				
NIGHT	2,962	13%	\$	6,649,164	\$ 2,245
DAY	2,226	10%	\$	4,890,636	\$ 2,197
UNKNOWN	370	2%	\$	234,148	\$ 633
SUBTOTAL	5,558	25%	\$	11,773,948	\$ 2,118
TOTAL	21,989	100%	\$	42,610,638	\$ 3,995



Kentucky State Police

# Year 2016

**Burglary / Breaking and Entering Offenses by County** 

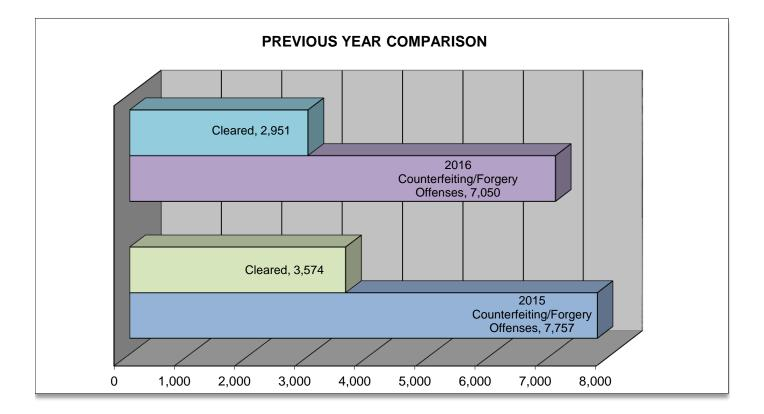
#### **COUNTERFEITING / FORGERY**

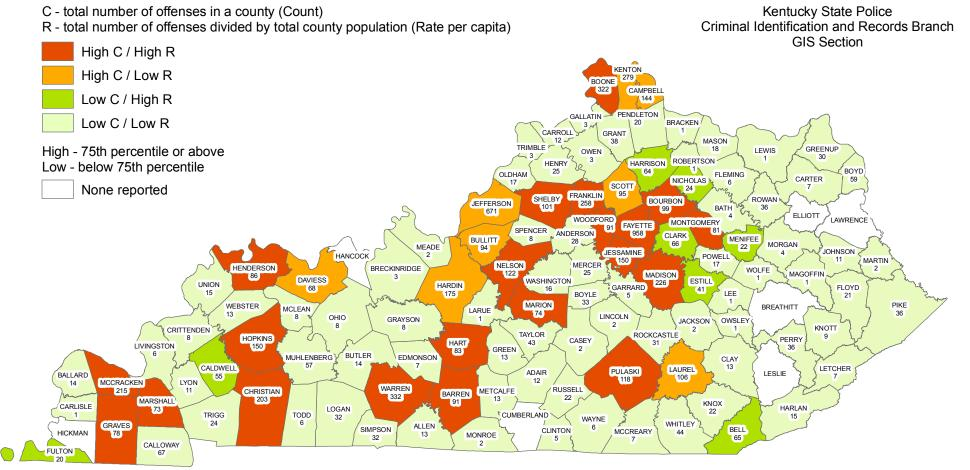
#### DEFINITION

The altering, copying, or imitation of something, without authority or right, with the intent to deceive or defraud by passing the copy or thing altered or imitated as that which is original or genuine or the selling, buying, or possession of an altered, copied, or imitated thing with the intent to deceive or defraud.

NUMBER OF COUNTERFEITING/FORGERY OFFENSES	CLEARED	CLEARANCE RATE
7,050	2,951	42%

#### COUNTERFEITING/FORGERY OFFENSES WERE COMMITTED APPROXIMATELY EVERY 60 MINUTES





# Year 2016

**Counterfeiting / Forgery Offenses by County** 

21

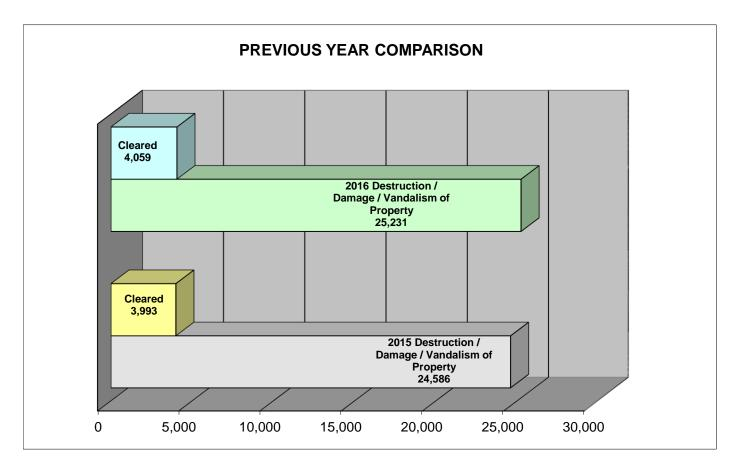
#### **DESTRUCTION / DAMAGE / VANDALISM OF PROPERTY**

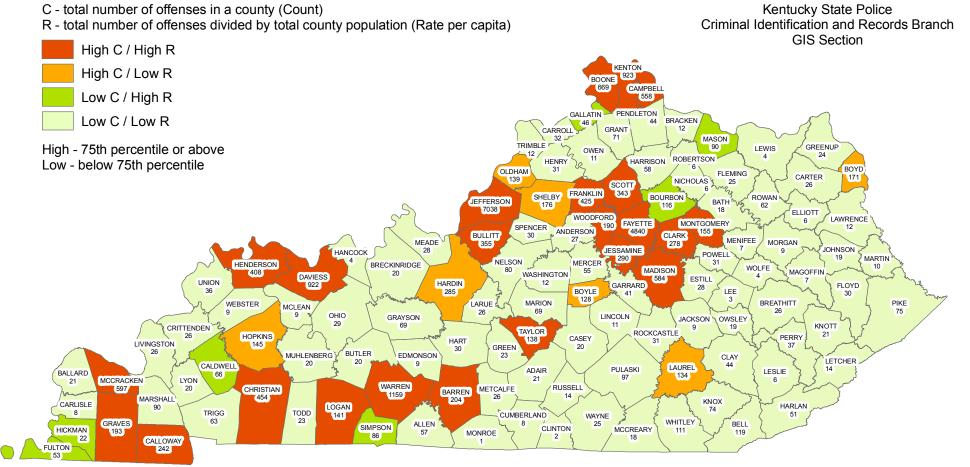
#### DEFINITION

To willfully or maliciously destroy, damage, deface, or otherwise injure real or personal property without the consent of the owner or the person having custody or control of it.

NUMBER OF DESTRUCTION / DAMAGE / VANDALISM OF PROPERTY OFFENSES	CLEARED	CLEARANCE RATE
25,231	4,059	16%

#### DESTRUCTION / DAMAGE / VANDALISM OF PROPERTY OFFENSES WERE COMMITTED APPROXIMATELY EVERY 20 MINUTES





Year 2016

**Destruction / Damage / Vandalism of Property Offenses by County** 

23

# DRUG / NARCOTIC OFFENSES

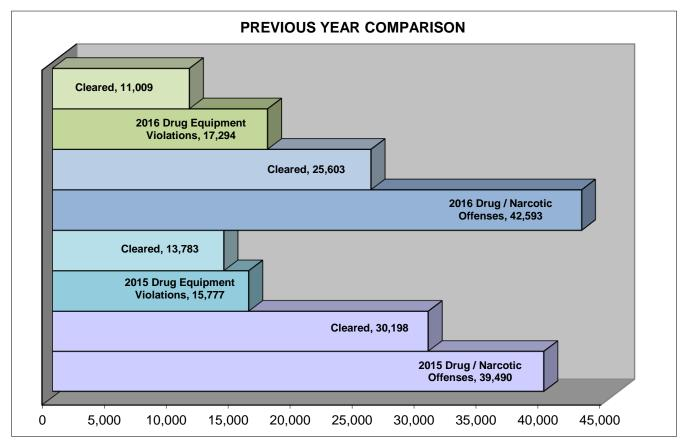
#### DEFINITION

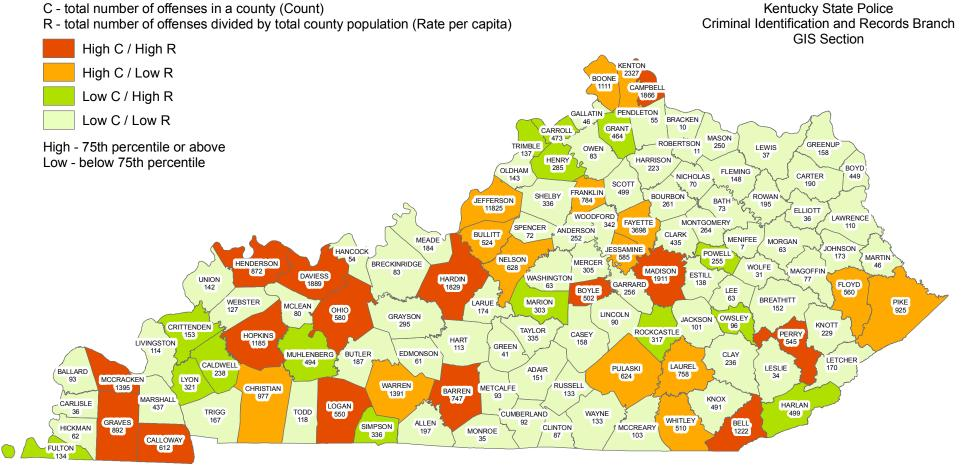
The violation of laws prohibiting the production, distribution, and/or use of certain controlled substances and the equipment or devices utilized in their preparation and/or use.

NUMBER OF DRUG/NARCOTIC VIOLATIONS	CLEARED	CLEARANCE RATE
42,593	25,603	60%

#### DRUG/NARCOTIC OFFENSES WERE COMMITTED APPROXIMATELY EVERY 8 MINUTES

NUMBER OF DRUG EQUIPMENT VIOLATIONS	CLEARED	CLEARANCE RATE
17,294	11,009	64%





# Year 2016 Drug / Narcotic Offenses by County

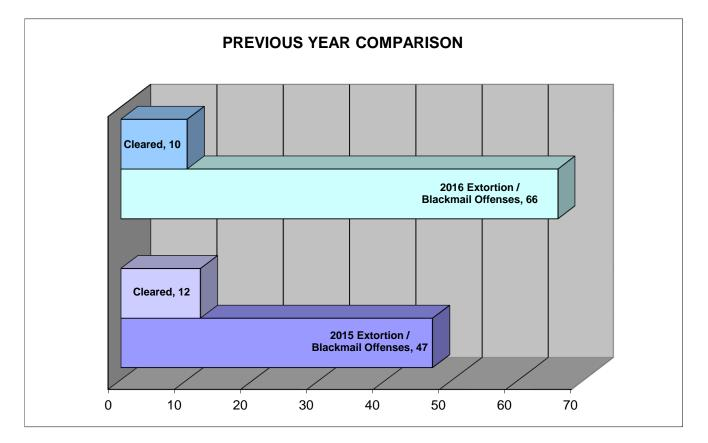
## **EXTORTION / BLACKMAIL**

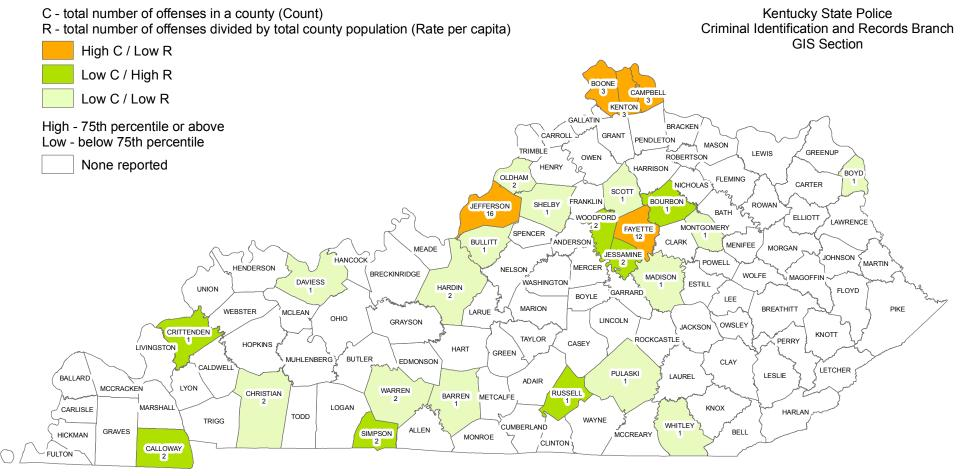
#### **DEFINITION**

To unlawfully obtain money, property, or any other thing of value, either tangible or intangible, through the use or threat of force, misuse of authority, threat of criminal prosecution, threat of destruction of reputation or social standing, or through other coercive means.

NUMBER OF EXTORTION / BLACKMAIL OFFENSES	CLEARED	CLEARANCE RATE
66	10	15%

## EXTORTION / BLACKMAIL OFFENSES WERE COMMITTED APPROXIMATELY EVERY 5 DAYS





# Year 2016 Extortion / Blackmail Offenses by County

27

# FRAUD OFFENSES

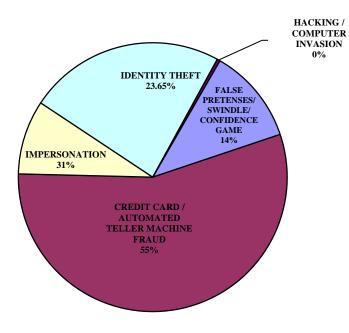
#### DEFINITION

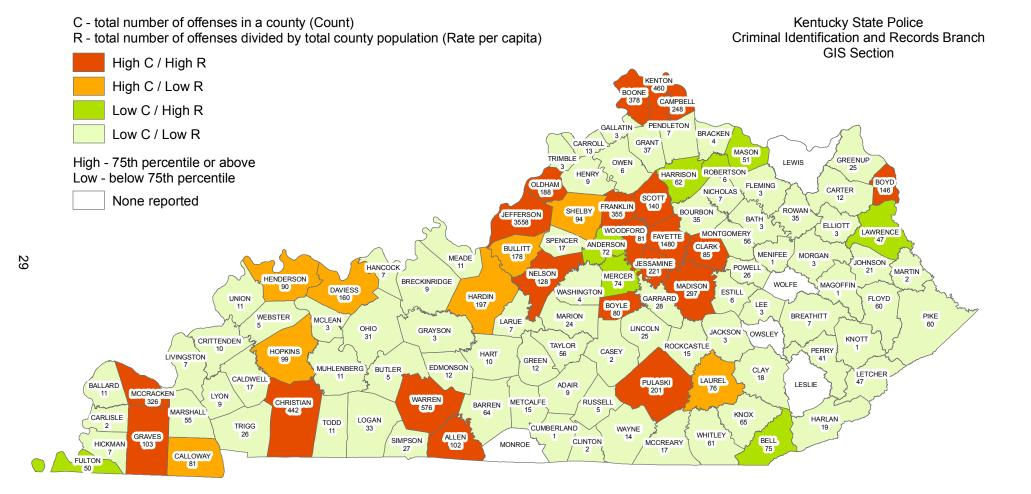
The intentional perversion of the truth for the purpose of inducing another person or other entity in reliance upon it to part with something of value or to surrender a legal right.

NUMBER OF FRAUD OFFENSES	CLEARED	CLEARANCE RATE
11,951	2,696	23%

#### FRAUD WAS COMMITTED APPROXIMATELY EVERY 44 MINUTES

BREAKDOWN	# OF OFFENSES	# CLEARED	CLEARANCE RATE
FALSE PRETENSES / SWINDLE/CONFIDENCE GAME	1,376	552	40%
CREDIT CARD/AUTOMATED TELLER MACHINE FRAUD	6,638	1,245	19%
IMPERSONATION	1,067	77	7%
IDENTITY THEFT	2,827	799	0%
HACKING / COMPUTER INVASION	43	23	0%





# Year 2016 Fraud Offenses by County

## GAMBLING OFFENSES

#### DEFINITION

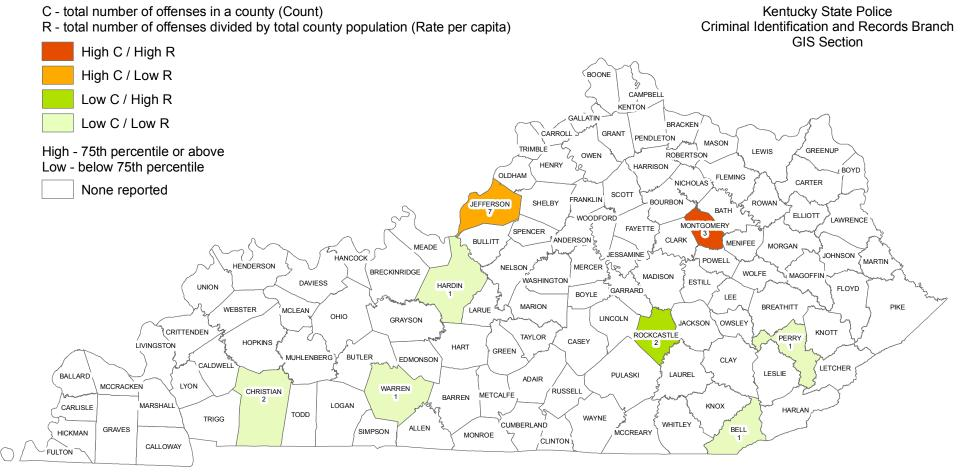
To unlawfully bet or wager money or something else of value; assist, promote, or operate a game of chance for money or some other stake; possess or transmit wagering information; manufacture, sell, purchase, possess, or transport gambling equipment, devices, or goods; or tamper with the outcome of a sporting event or contest to gain a gambling advantage.

NUMBER OF GAMBLING OFFENSES	CLEARED	CLEARANCE RATE
18	3	17%

### GAMBLING OFFENSES WERE COMMITTED APPROXIMATELY EVERY 20 DAYS

BREAKDOWN	# OF OFFENSES	# CLEARED	CLEARANCE RATE
BETTING / WAGERING	0	0	0%
OPERATING / PROMOTING / ASSISTING GAMBLING	11	3	27%
GAMBLING EQUIPMENT VIOLATIONS	7	0	0%
SPORTS TAMPERING	0	0	0%





# Year 2016 Gambling Offenses by County

### **HOMICIDE OFFENSES**

#### **DEFINITION**

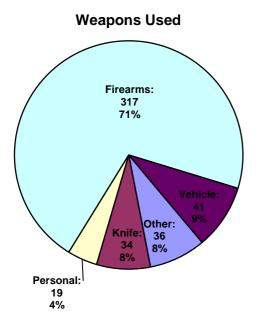
The killing of one human being by another.

NUMBER OF HOMICIDE OFFENSES	CLEARED	CLEARANCE RATE
474	210	44%

### HOMICIDE OFFENSES WERE COMMITTED APPROXIMATELY EVERY 18 HOURS

BREAKDOWN	# OF OFFENSES	# CLEARED	CLEARANCE RATE
MURDER AND NONNEGLIGENT			
MANSLAUGHTER	413	190	46%
NEGLIGENT MANSLAUGHTER	39	20	51%
JUSTIFIABLE HOMICIDE	22	0	0%
*Kentucky considers some DUI related deaths as a Homicide, however, Federal guidelines do not consider them as such and numbers for these offenses are not included in the FBI's data under Homicide.			

Homicide offenses are the most serious of all Group-A crimes and has one of the highest clearance rates at **44%**. Though some homicides are difficult to solve, the intensity of investigations by police, together with solvability factors, account for the high clearance rate.



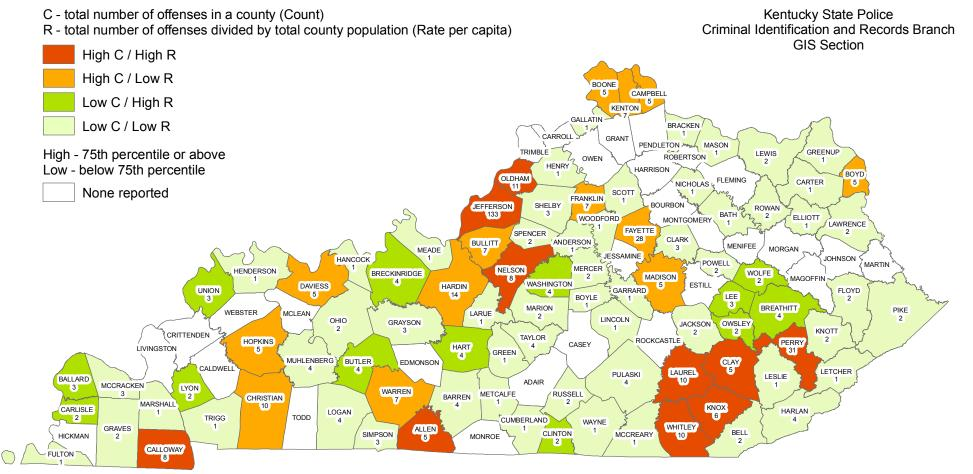
CIRCUMSTANCES		
Argument	71	
Assault on Law Enforcement Officers	44	
Drug Dealing	25	
Gangland	3	
Juvenile Gang	2	
Lovers' Quarrel	20	
Mercy Killing	11	
Other Felony Involved	39	
Other Circumstances	57	
Unknown Circumstances	167	
Other Negligent Weapon Handling	3	
Other Negligent Killings	32	

The charts to the left and above depict murder weapons and circumstances as reported by police officers. The unknown category reflects instances where the weapons/circumstances were not known at the time the report was submitted, or were not specified on the report. Some offenses may have had multiple circumstances.

In 2016, a firearm was used in 71% of homicide offenses.

\*Definitions acquired from the U.S. Department of Justice publication: August 2000 National Incident Based Reporting System-Volume 1

#### 32



# Year 2016 Homicide Offenses by County

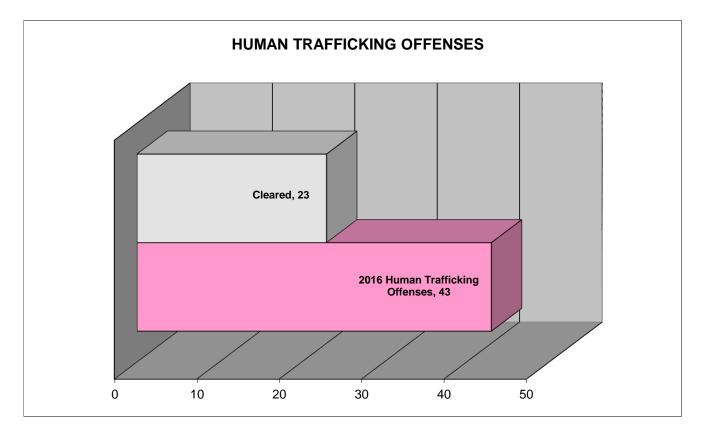
# **HUMAN TRAFFICKING**

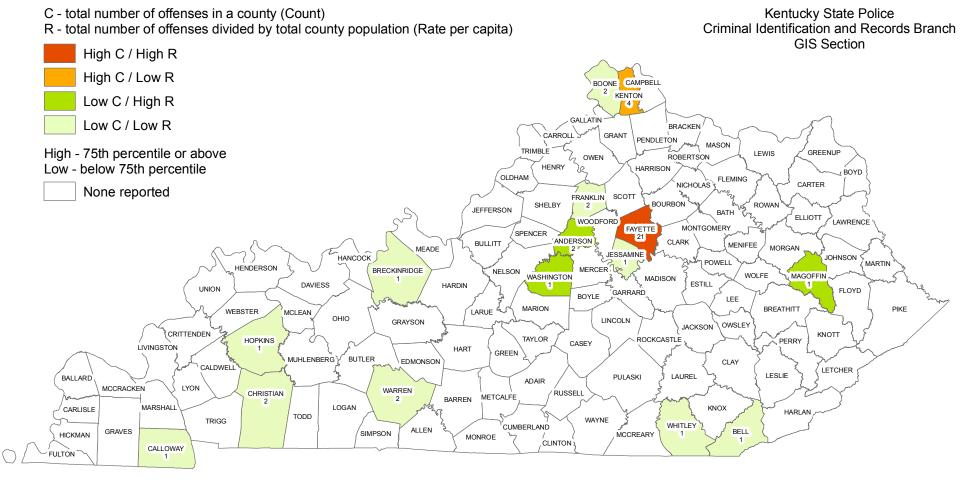
#### **DEFINITION**

The inducement of a person to perform a commercial sex act, or labor, or services, through force, fraud, or coercion. Human trafficking has also occurred if a person under 18 years of age has been induced, or enticed, regardless of force, fraud, or coercion, to perform a commercial sex act.

NUMBER OF HUMAN TRAFFICKING OFFENSES	CLEARED	CLEARANCE RATE
43	23	53%

### HUMAN TRAFFICKING OFFENSES WERE COMMITTED APPROXIMATELY EVERY 8 DAYS





Year 2016 Human Trafficking Offenses by County

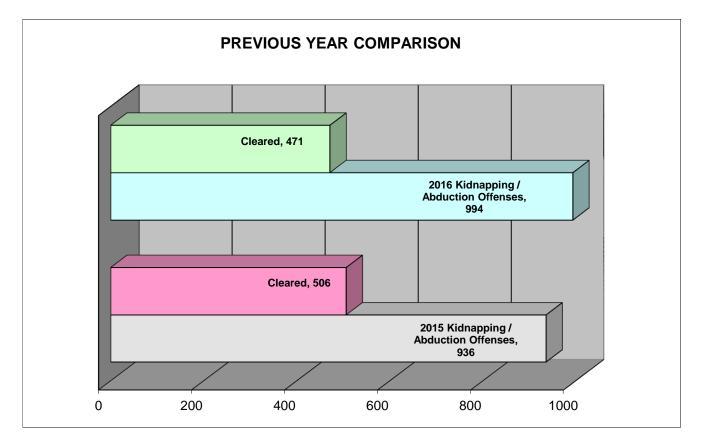
## **KIDNAPPING / ABDUCTION**

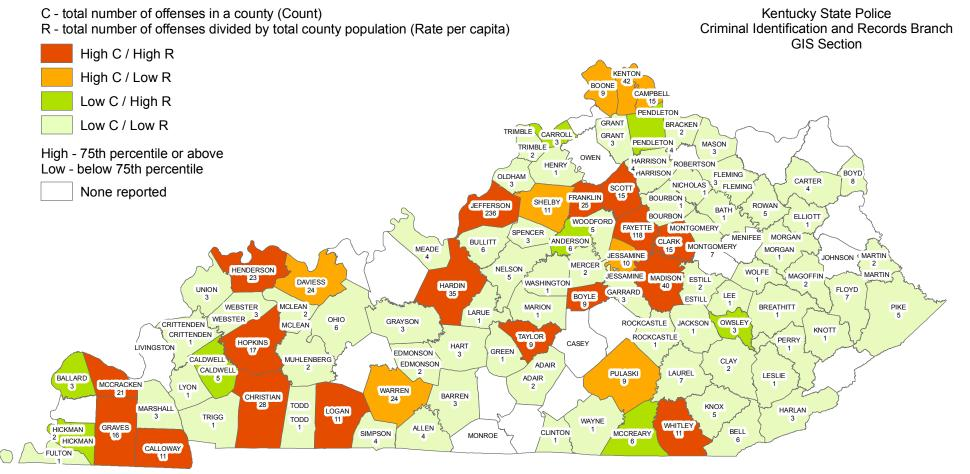
#### DEFINITION

The unlawful seizure, transportation, and/or detention of a person against his/her will or of a minor without the consent of his/her custodial parent(s) or legal guardian.

NUMBER OF KIDNAPPING / ABDUCTION OFFENSES	CLEARED	CLEARANCE RATE
994	471	47%

### KIDNAPPING / ABDUCTION OFFENSES WERE COMMITTED APPROXIMATELY EVERY 8 HOURS





# Year 2016 Kidnapping / Abduction Offenses by County

# LARCENY / THEFT OFFENSES

#### DEFINITION

The unlawful taking, carrying, leading, or riding away of property from the possession or constructive possession of another person.

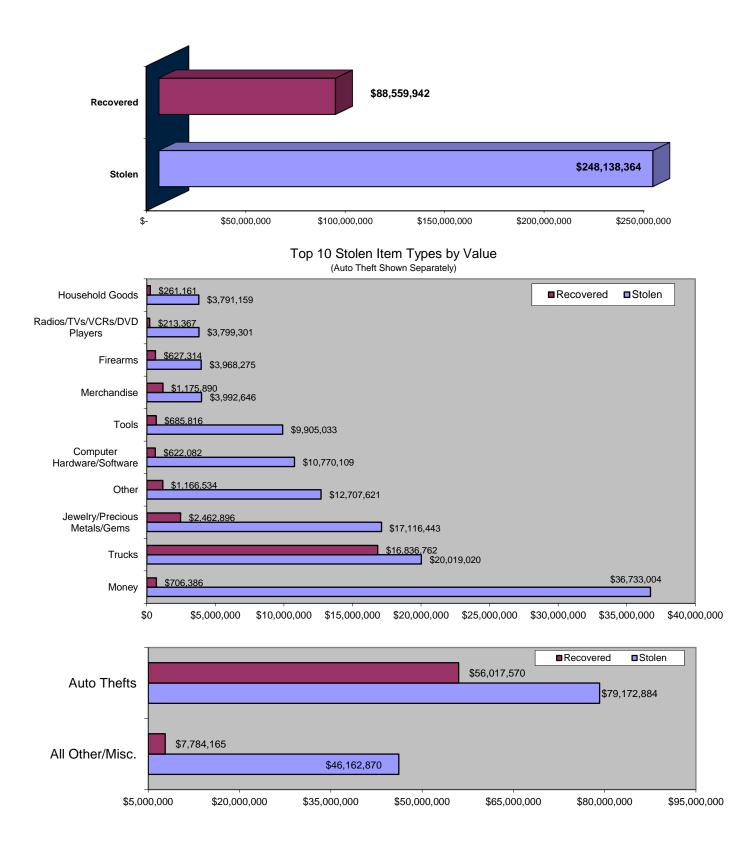
NUMBER OF LARCENY / THEFT OFFENSES	CLEARED	CLEARANCE RATE
77,588	15,709	20%

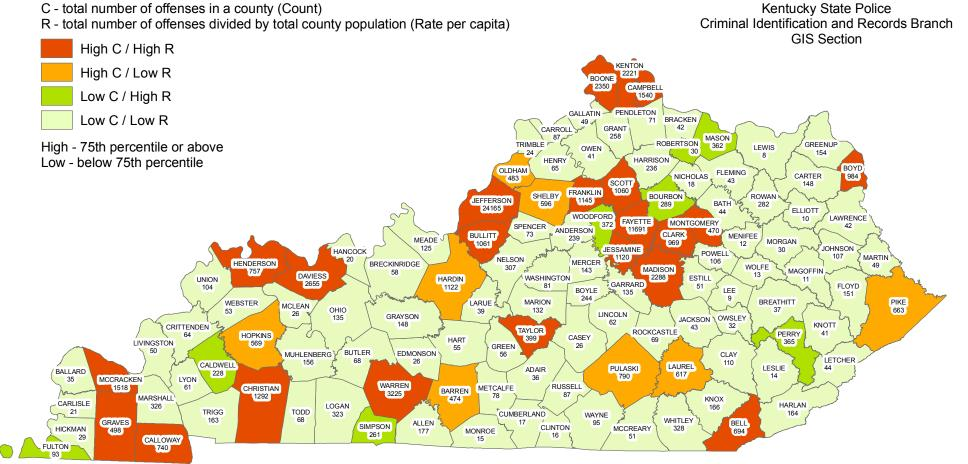
## LARCENY / THEFT OFFENSES WERE COMMITTED APPROXIMATELY EVERY 6 MINUTES

BREAKDOWN	# OF OFFENSES	# CLEARED	CLEARANCE RATE
POCKET-PICKING	173	19	11%
PURSE-SNATCHING	222	26	12%
SHOPLIFTING	17,662	8,045	46%
THEFT FROM BUILDING	5,259	606	12%
THEFT FROM COIN-OPERATED MACHINE OR DEVICE	87	13	15%
THEFT FROM MOTOR VEHICLE	14,749	844	6%
THEFT OF MOTOR VEHICLE PARTS OR ACCESSORIES	1,635	52	3%
ALL OTHER LARCENY	37,801	6,104	16%

### VALUE OF PROPERTY STOLEN / RECOVERED

The estimated value of property reported stolen and recovered in Kentucky during 2016 is illustrated by the graphs below. (Graphs only show stolen and recovered value ratios for each category. Categories should not be compared to each other.)





# Year 2016 Larceny / Theft Offenses by County

### **MOTOR VEHICLE THEFT**

#### DEFINITION

The theft of a motor vehicle.

NUMBER OF MOTOR VEHICLE THEFT OFFENSES	CLEARED	CLEARANCE RATE
10,620	1,735	16%

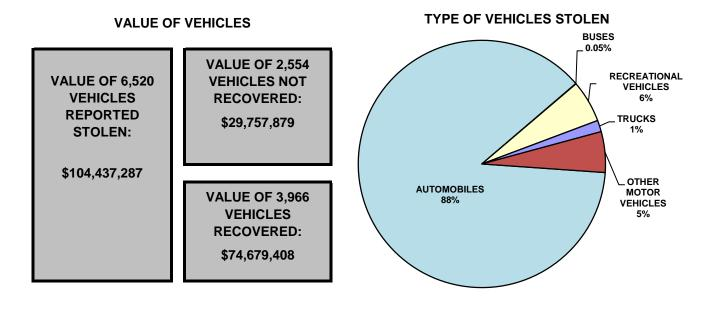
#### MOTOR VEHICLE THEFT OFFENSES WERE COMMITTED APPROXIMATELY EVERY 49 MINUTES

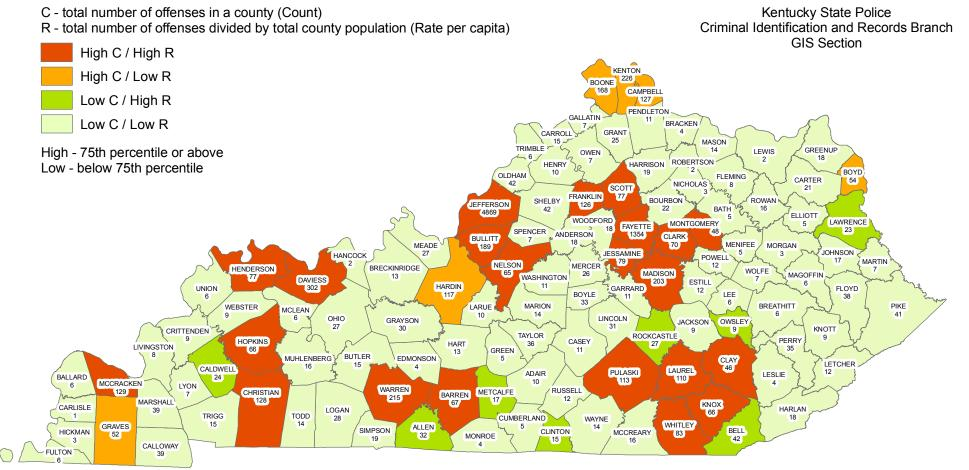
#### THE COST OF MOTOR VEHICLE THEFT

The value of stolen vehicles as well as recovered and non-recovered vehicles is shown in the chart below. It should be noted that multiple vehicles can be listed as stolen on a single report.

Of the vehicles stolen, **61%** were recovered. These figures do not include vehicles stolen out of state and recovered in Kentucky.

#### A breakdown by the type of vehicles stolen is shown in the chart below. "Automobiles" include cars, taxi cabs, and other passenger vehicles. "Other Vehicles" include mopeds, motorcycles, motor scooters, trail bikes, etc.





# Year 2016 Motor Vehicle Theft Offenses by County

42

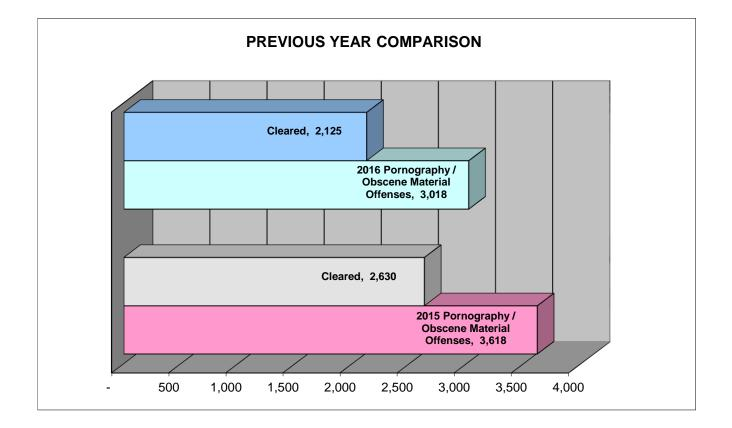
### **PORNOGRAPHY / OBSCENE MATERIAL**

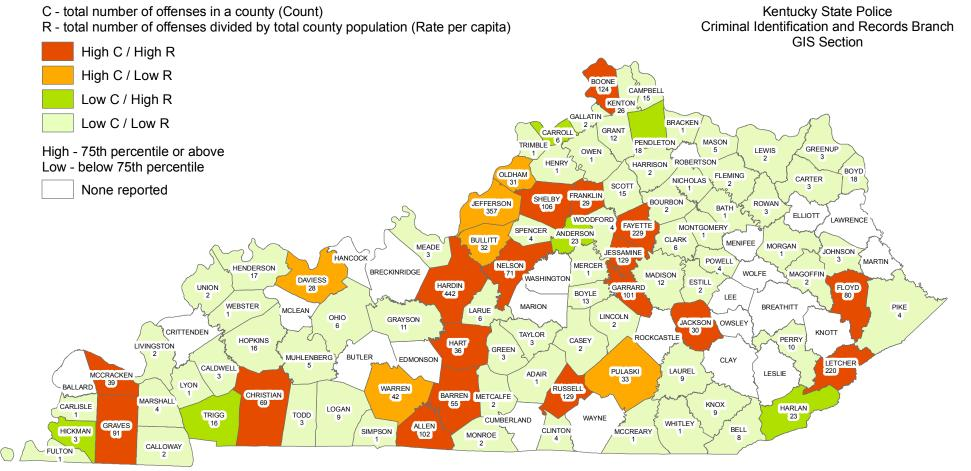
#### DEFINITION

The violation of laws or ordinances prohibiting the manufacture, publishing, sale, purchase, or possession of sexually explicit material, e.g., literature or photographs.

NUMBER OF PORNOGRAPHY / OBSCENE MATERIAL OFFENSES	CLEARED	CLEARANCE RATE
3,018	2,125	70%

### PORNOGRAPHY / OBSCENE MATERIAL OFFENSES WERE COMMITTED APPROXIMATELY EVERY 3 HOURS





# Year 2016

**Pornography / Obscene Material Offenses by County** 

# PROSTITUTION OFFENSES

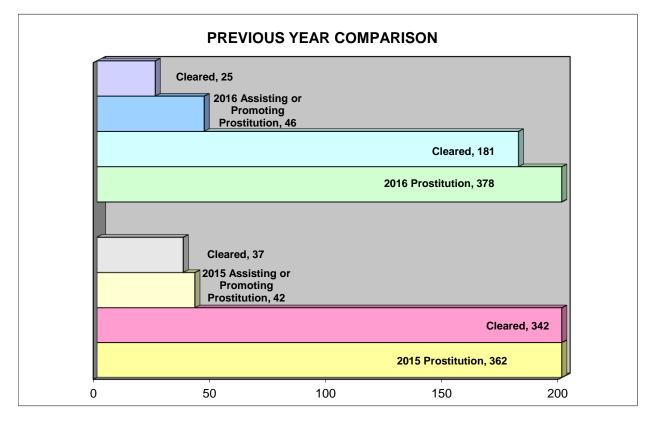
#### DEFINITION

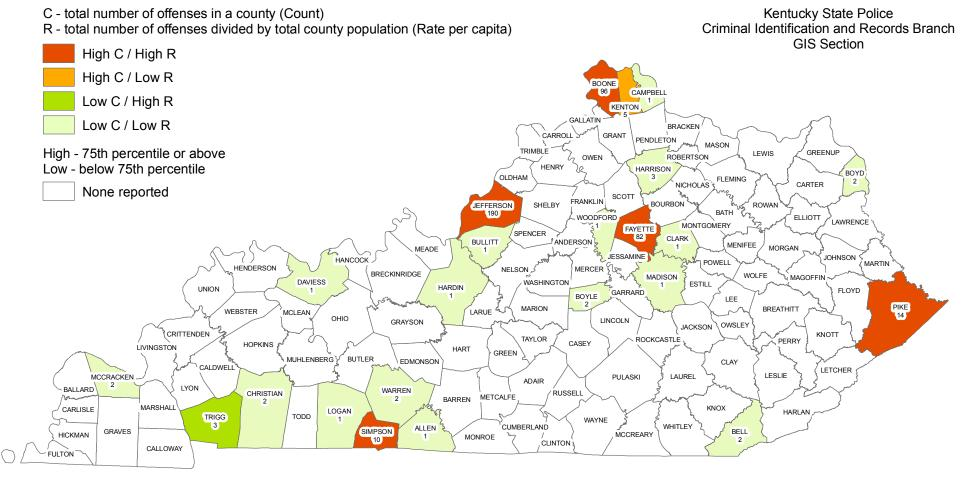
To unlawfully engage in or promote sexual activities for profit.

NUMBER OF PROSTITUTION OFFENSES	CLEARED	CLEARANCE RATE
424	206	49%

#### PROSTITUTION OFFENSES WERE COMMITTED APPROXIMATELY EVERY 20 HOURS

BREAKDOWN	<b># OF OFFENSES</b>	# CLEARED	CLEARANCE RATE
PROSTITUTION	378	181	48%
ASSISTING OR PROMOTING PROSTITUTION	46	25	54%





# Year 2016 Prostitution Offenses by County

### ROBBERY

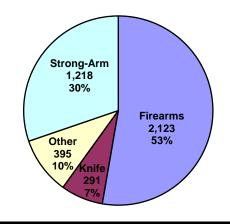
#### **DEFINITION**

The taking or attempting to take anything of value under confrontational circumstances from the control, custody, or care of another person by force or threat of force or violence and/or by putting the victim in fear of immediate harm.

NUMBER OF ROBBERY OFFENSES	CLEARED	CLEARANCE RATE
3,623	755	21%

Robbery is considered to be a serious crime because the element of fear and personal confrontation with a weapon or strong-arm tactic is always present. The 21% clearance rate for robbery is higher than other crimes motivated by the theft of property, but low in comparison to murder and assault in which the element of personal confrontation is also present. This is attributed to the fact that the perpetrator usually conceals his personal identity from the victim.

WEAPONS USED IN ROBBERY



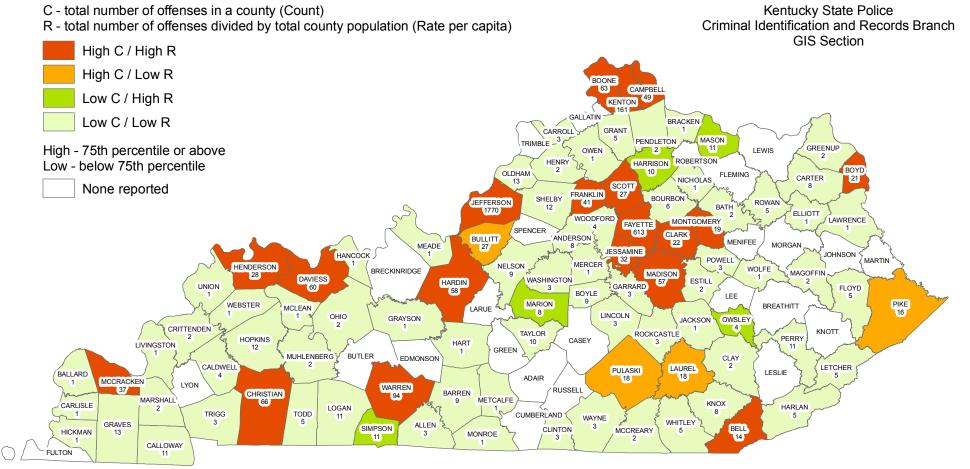
#### **ROBBERY WAS COMMITTED APPROXIMATELY EVERY 2 HOURS**

	NUMBER OF	PERCENT OF				
CLASSIFICATION	ROBBERIES	DISTRIBUTION	то	TAL VALUE	AVERAGE VA	LUE
Highway/Road/Alley (Includes Street)	984	24.5%	\$	970,127	\$	986
Residence/Home	639	15.9%	\$	968,232	\$	1,515
Parking Lot/Garage	195	4.8%	\$	405,764	\$	2,081
Department/Discount Store	178	4.4%	\$	50,744	\$	285
Chain Store	154	3.8%	\$	78,901	\$	512
All Other Locations	1,871	46.5%	\$	2,112,836	\$	1,129
TOTAL	4,021	100.0%	\$	4,586,604	\$	6,509

#### TOP 5 HIGHEST NUMBER OF ROBBERIES BY LOCATION TYPE

Note: The number of robbery offenses may differ from the amout of robberies listed in the above tabe due to time/place occurance and how crime reports are submitted. A perpetrator could commit a string of robberies that would be considered a single case depending on the circumstances and how law enforcement chooses to report it.

Robbery classifications denote the type of robbery reported. Highway robberies occur on any roadway, whether it is a highway, county road, or city street. Commercial house robberies are those perpetrated in hotels, motels, restaurants, and like businesses. Chain store robberies include convenience type stores, groceries, and like businesses. Residences include homes, apartments, and other dwellings.



# Year 2016 Robbery Offenses by County

# SEX OFFENSES (FORCIBLE)

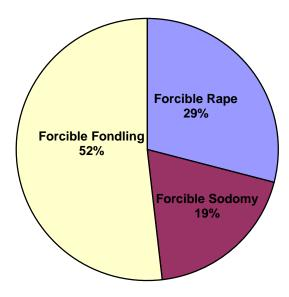
#### DEFINITION

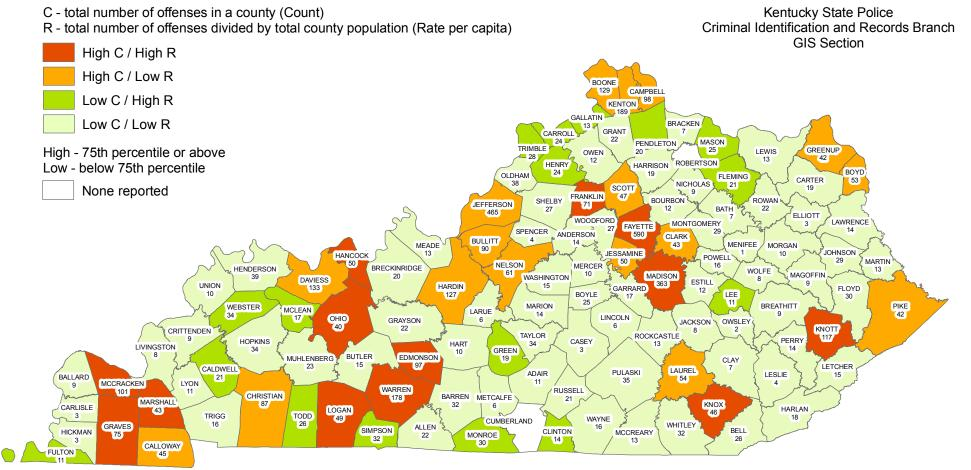
Any sexual act directed against another person, forcibly and/or against that person's will or not forcibly or against the person's will in instances where the victim is incapable of giving consent.

NUMBER OF FORCIBLE SEX OFFENSES	CLEARED	CLEARANCE RATE
5,050	2,165	43%

#### FORCIBLE SEX OFFENSES WERE COMMITTED APPROXIMATELY EVERY 1.5 HOURS

BREAKDOWN	# OF OFFENSES	# CLEARED	CLEARANCE RATE
FORCIBLE RAPE	1,466	616	42%
FORCIBLE SODOMY	967	451	47%
FORCIBLE FONDLING	2,617	1,098	42%





# Year 2016 Sex Offenses (Forcible) by County

# SEX OFFENSES (NON-FORCIBLE)

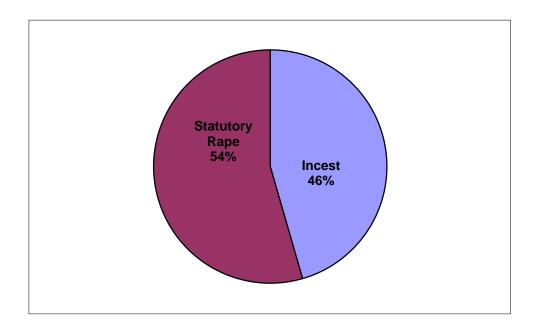
#### DEFINITION

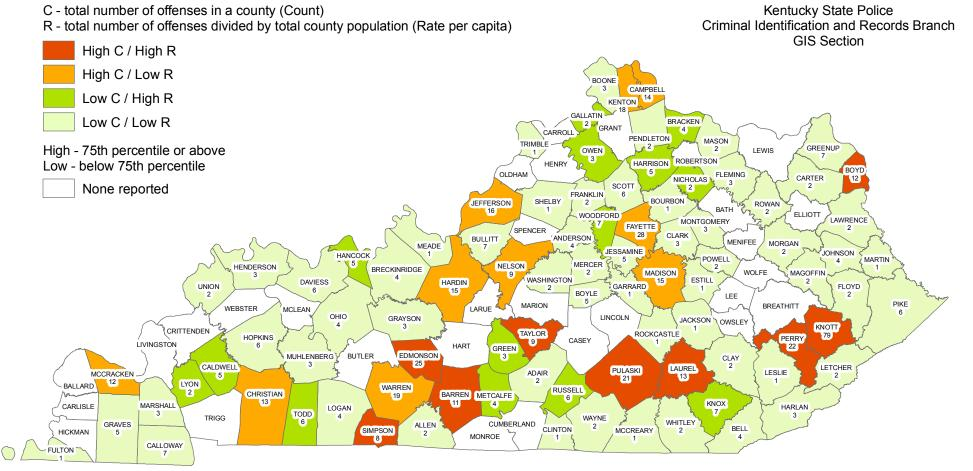
Unlawful, nonforcible sexual intercourse.

NUMBER OF NON- FORCIBLE SEX OFFENSES	CLEARED	CLEARANCE RATE
582	291	50%

### NON-FORCIBLE SEX OFFENSES WERE COMMITTED APPROXIMATELY EVERY 15 HOURS

BREAKDOWN	# OF OFFENSES	# CLEARED	CLEARANCE RATE
INCEST	265	159	60%
STATUTORY RAPE	317	132	42%





# Year 2016 Sex Offenses (Non-Forcible) by County

52

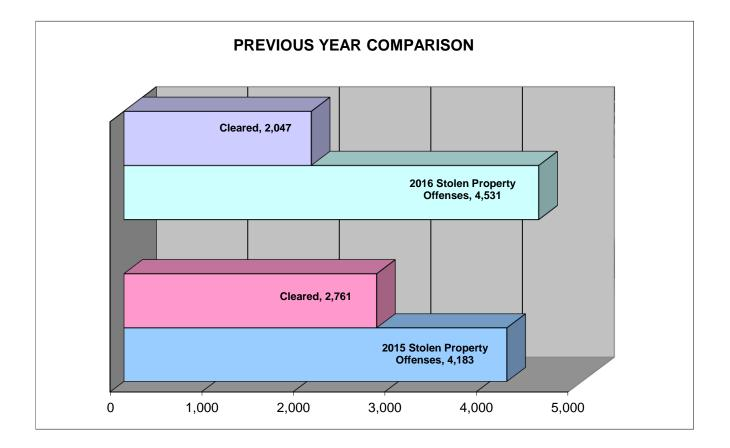
# STOLEN PROPERTY OFFENSES

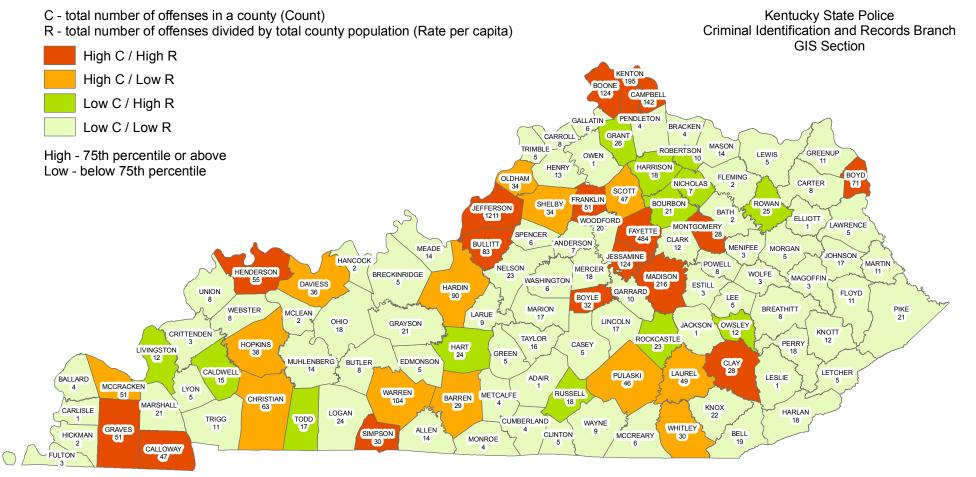
#### DEFINITION

Receiving, buying, selling, possessing, concealing, or transporting any property with the knowledge that it has been unlawfully taken, as by Burglary, Embezzlement, Fraud, Larceny, Robbery, etc.

NUMBER OF STOLEN PROPERTY OFFENSES	CLEARED	CLEARANCE RATE	
4,531	2,047	45%	

### STOLEN PROPERTY OFFENSES WERE COMMITTED APPROXIMATELY EVERY 2 HOURS





# Year 2016 Stolen Property Offenses by County

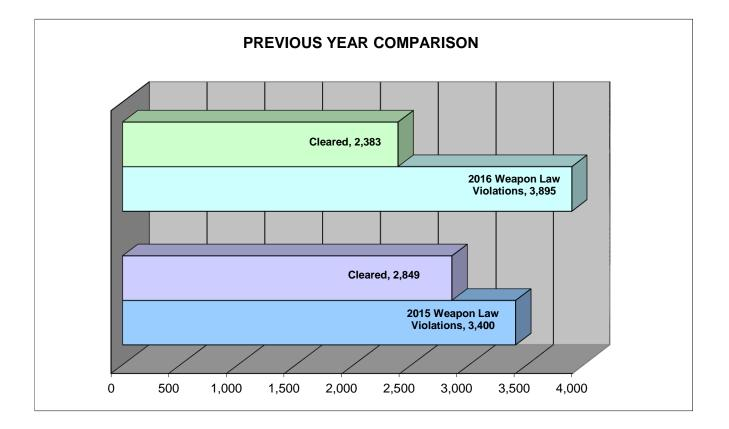
### WEAPON LAW VIOLATIONS

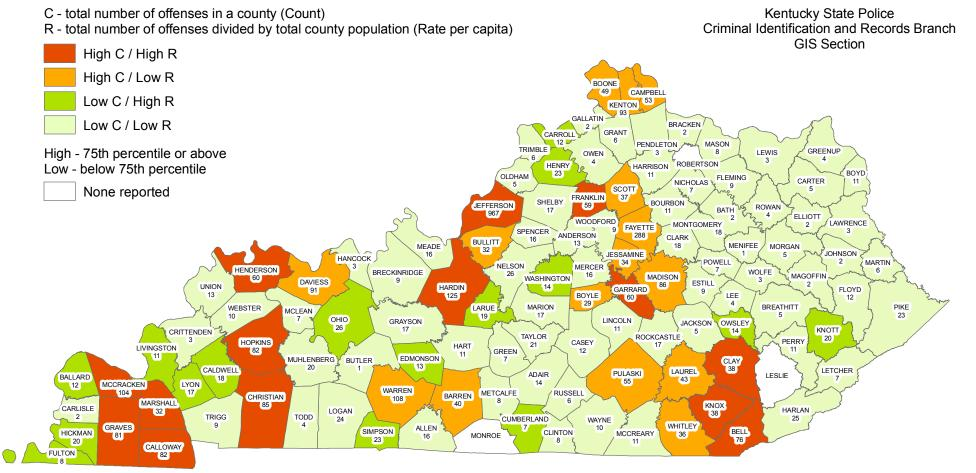
#### **DEFINITION**

The violation of laws or ordinances prohibiting the manufacture, sale, purchase, transportation, possession, concealment, or use of firearms, cutting instruments, explosives, incendiary devices, or other deadly weapons.

NUMBER OF WEAPON LAW VIOLATIONS	CLEARED	CLEARANCE RATE	
3,895	2,383	61%	

#### WEAPON LAW VIOLATIONS WERE COMMITTED APPROXIMATELY EVERY 2 HOURS





# Year 2016 Weapon Law Violations by County

56



# OFFENSES BY COUNTY AND AGENCY REPORTED AND CLEARED

# Adair County

#### A CRIME IS COMMITTED IN ADAIR COUNTY APPROXIMATELY EVERY 24 HOURS

#### FULL TIME SWORN LAW ENFORCEMENT EMPLOYEES

Agency	Male	Female	Total
STATE POLICE	30	0	30
ADAIR COUNTY SHERIFF'S OFFICE	6	0	6
COLUMBIA POLICE DEPARTMENT	12	0	12
ADAIR COUNTY CONSTABLE DISTRCIT 6	1	0	1

\*\*Kentucky State Police Troopers may be assigned to multiple counties per post.



County Seat: Columbia Population: 19,280 Registered Sex Offenders: 58

# ADAIR COUNTY

Group A Offenses	State	Police	She	eriff	Colum	bia PD	Adiar Co.	Constable	All Other	Agencies	То	otal
By Category	Offe	nses	Offe	nses	Offe	nses	Offe	nses	Offe	nses	Offe	nses
by calegoly	Reported	Cleared	Reported	Cleared	Reported	Cleared	Reported	Cleared	Reported	Cleared	Reported	Cleared
Animal Cruelty	0	0	0	0	0	0	0	0	0	0	0	0
Arson	1	0	0	0	0	0	0	0	0	0	1	0
Assault Offenses	42	34	12	10	15	6	2	2	0	0	71	52
Bribery	0	0	0	0	0	0	0	0	0	0	0	0
Burglary/Breaking and Entering	7	0	13	8	6	1	0	0	0	0	26	9
Counterfeiting/Forgery	6	2	1	1	5	5	0	0	0	0	12	8
Destruction/Damage/Vandalism Of Property	7	5	9	4	3	0	2	2	0	0	21	11
Drug/Narcotic Offenses	80	61	34	28	36	9	0	0	1	1	151	99
Extortion/Blackmail	0	0	0	0	0	0	0	0	0	0	0	0
Fraud Offenses	7	1	2	1	0	0	0	0	0	0	9	2
Gambling Offenses	0	0	0	0	0	0	0	0	0	0	0	0
Homicide Offenses	0	0	0	0	0	0	0	0	0	0	0	0
Human Trafficking	0	0	0	0	0	0	0	0	0	0	0	0
Kidnapping/Abduction	0	0	2	1	0	0	0	0	0	0	2	1
Larceny/Theft Offenses	12	1	15	7	9	0	0	0	0	0	36	8
Motor Vehicle Theft	1	0	7	1	2	0	0	0	0	0	10	1
Pornography/Obscene Material	1	0	0	0	0	0	0	0	0	0	1	0
Prostitution Offenses	0	0	0	0	0	0	0	0	0	0	0	0
Robbery	0	0	0	0	0	0	0	0	0	0	0	0
Sex Offenses, Forcible	11	4	0	0	0	0	0	0	0	0	11	4
Sex Offenses, Nonforcible	2	0	0	0	0	0	0	0	0	0	2	0
Stolen Property Offenses (Receiving, etc.)	0	0	1	1	0	0	0	0	0	0	1	1
Weapon Law Violations	10	10	2	2	1	1	0	0	1	1	14	14
Total	187	118	98	64	77	22	4	4	2	2	368	210

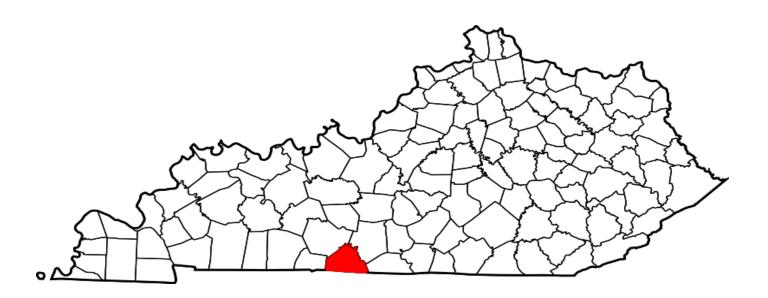
# Allen County

### A CRIME IS COMMITTED IN ALLEN COUNTY APPROXIMATELY EVERY 9 HOURS

#### FULL TIME SWORN LAW ENFORCEMENT EMPLOYEES

Agency	Male	Female	Total
STATE POLICE	67	4	71
ALLEN COUNTY SHERIFF'S OFFICE	16	0	16
SCOTTSVILLE POLICE DEPARTMENT	16	2	18

\*\*Kentucky State Police Troopers may be assigned to multiple counties per post.



County Seat: Scottsville Population: 20,631 Registered Sex Offenders: 86

# ALLEN COUNTY

Group A Offenses	State	Police	She	eriff	Scotts	ville PD	All Other	Agencies	То	tal
By Category	Offe	nses	Offe	nses	Offe	nses	Offe	nses	Offe	nses
by category	Reported	Cleared	Reported	Cleared	Reported	Cleared	Reported	Cleared	Reported	Cleared
Animal Cruelty	0	0	2	0	0	0	0	0	2	0
Arson	0	0	1	1	0	0	0	0	1	1
Assault Offenses	2	2	82	67	39	23	0	0	123	92
Bribery	0	0	0	0	0	0	0	0	0	0
Burglary/Breaking and Entering	1	0	67	8	32	6	0	0	100	14
Counterfeiting/Forgery	0	0	2	0	11	5	0	0	13	5
Destruction/Damage/Vandalism Of Property	1	0	34	3	22	4	0	0	57	7
Drug/Narcotic Offenses	4	2	100	93	44	37	49	23	197	155
Extortion/Blackmail	0	0	0	0	0	0	0	0	0	0
Fraud Offenses	0	0	90	1	12	1	0	0	102	2
Gambling Offenses	0	0	0	0	0	0	0	0	0	0
Homicide Offenses	1	1	2	2	2	1	0	0	5	4
Human Trafficking	0	0	0	0	0	0	0	0	0	0
Kidnapping/Abduction	1	1	2	0	1	1	0	0	4	2
Larceny/Theft Offenses	6	1	78	17	93	7	0	0	177	25
Motor Vehicle Theft	0	0	17	4	15	3	0	0	32	7
Pornography/Obscene Material	0	0	1	0	0	0	101	101	102	101
Prostitution Offenses	0	0	1	0	0	0	0	0	1	0
Robbery	0	0	1	1	2	1	0	0	3	2
Sex Offenses, Forcible	1	0	14	5	7	4	0	0	22	9
Sex Offenses, Nonforcible	1	0	0	0	1	0	0	0	2	0
Stolen Property Offenses (Receiving, etc.)	0	0	8	6	6	5	0	0	14	11
Weapon Law Violations	1	1	8	7	5	1	2	1	16	10
Total	19	8	510	215	292	99	152	125	973	447

## Anderson County

### A CRIME IS COMMITTED IN ANDERSON COUNTY APPROXIMATELY EVERY 9 HOURS

#### FULL TIME SWORN LAW ENFORCEMENT EMPLOYEES

Agency	Male	Female	Total
STATE POLICE	247	14	261
ANDERSON COUNTY SHERIFF'S OFFICE	16	1	17
LAWRENCEBURG POLICE DEPARTMENT	13	1	14

\*\*Kentucky State Police Troopers may be assigned to multiple counties per post.



County Seat: Lawrenceburg Population: 22,158 Registered Sex Offenders: 50

### ANDERSON COUNTY

Group A Offenses	State	Police	She	eriff	Lawrence	eburg PD	All Other	Agencies	Тс	tal
By Category	Offe	nses	Offe	nses	Offe	nses	Offe	nses	Offe	nses
By Calegory	Reported	Cleared	Reported	Cleared	Reported	Cleared	Reported	Cleared	Reported	Cleared
Animal Cruelty	0	0	0	0	2	2	0	0	2	2
Arson	5	4	0	0	0	0	0	0	5	4
Assault Offenses	16	14	23	17	69	52	0	0	108	83
Bribery	0	0	0	0	0	0	0	0	0	0
Burglary/Breaking and Entering	5	1	25	3	19	12	0	0	49	16
Counterfeiting/Forgery	1	1	7	5	20	3	0	0	28	9
Destruction/Damage/Vandalism Of Property	3	2	12	4	12	5	0	0	27	11
Drug/Narcotic Offenses	45	32	64	49	143	135	0	0	252	216
Extortion/Blackmail	0	0	0	0	0	0	0	0	0	0
Fraud Offenses	5	2	41	0	26	9	0	0	72	11
Gambling Offenses	0	0	0	0	0	0	0	0	0	0
Homicide Offenses	0	0	0	0	1	1	0	0	1	1
Human Trafficking	1	0	0	0	1	0	0	0	2	0
Kidnapping/Abduction	2	2	1	0	3	2	0	0	6	4
Larceny/Theft Offenses	22	7	56	20	161	74	0	0	239	101
Motor Vehicle Theft	3	2	4	0	11	2	0	0	18	4
Pornography/Obscene Material	23	22	0	0	0	0	0	0	23	22
Prostitution Offenses	0	0	0	0	0	0	0	0	0	0
Robbery	1	0	2	0	5	3	0	0	8	3
Sex Offenses, Forcible	7	2	0	0	7	4	0	0	14	6
Sex Offenses, Nonforcible	2	1	0	0	2	2	0	0	4	3
Stolen Property Offenses (Receiving, etc.)	1	0	1	1	5	4	0	0	7	5
Weapon Law Violations	0	0	8	5	5	5	0	0	13	10
Total	142	92	244	104	492	315	0	0	878	511

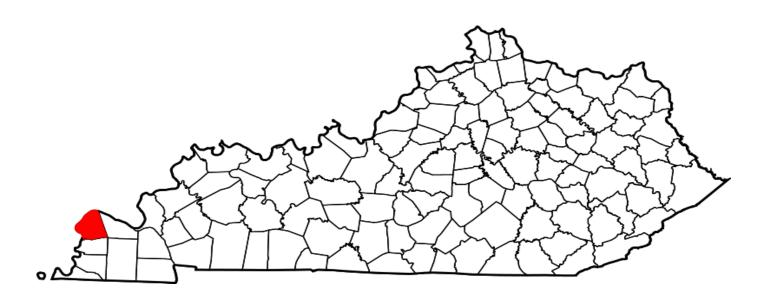
# **Ballard County**

### A CRIME IS COMMITTED IN BALLARD COUNTY APPROXIMATELY EVERY 28 HOURS

#### FULL TIME SWORN LAW ENFORCEMENT EMPLOYEES

Agency	Male	Female	Total
STATE POLICE	41	1	42
BALLARD COUNTY SHERIFF'S OFFICE	10	0	10
LACENTER POLICE DEPARTMENT	2	0	2

\*\*Kentucky State Police Troopers may be assigned to multiple counties per post.



County Seat: Wickliffe Population: 8,054 Registered Sex Offenders: 41

# BALLARD COUNTY

Group A Offenses	State	Police	She	eriff	LaCen	iter PD	All Other	Agencies	Тс	otal
By Category	Offe	nses	Offe	nses	Offe	nses	Offe	nses	Offe	nses
By Calegoly	Reported	Cleared	Reported	Cleared	Reported	Cleared	Reported	Cleared	Reported	Cleared
Animal Cruelty	0	0	0	0	0	0	0	0	0	0
Arson	0	0	1	1	0	0	0	0	1	1
Assault Offenses	7	7	50	30	7	0	0	0	64	37
Bribery	0	0	0	0	0	0	0	0	0	0
Burglary/Breaking and Entering	1	1	27	6	2	0	0	0	30	7
Counterfeiting/Forgery	1	0	13	0	0	0	0	0	14	0
Destruction/Damage/Vandalism Of Property	1	0	18	7	2	0	0	0	21	7
Drug/Narcotic Offenses	20	16	67	54	2	0	4	2	93	72
Extortion/Blackmail	0	0	0	0	0	0	0	0	0	0
Fraud Offenses	2	1	9	1	0	0	0	0	11	2
Gambling Offenses	0	0	0	0	0	0	0	0	0	0
Homicide Offenses	2	2	0	0	1	0	0	0	3	2
Human Trafficking	0	0	0	0	0	0	0	0	0	0
Kidnapping/Abduction	3	3	0	0	0	0	0	0	3	3
Larceny/Theft Offenses	2	1	28	4	5	0	0	0	35	5
Motor Vehicle Theft	0	0	6	2	0	0	0	0	6	2
Pornography/Obscene Material	0	0	0	0	0	0	0	0	0	0
Prostitution Offenses	0	0	0	0	0	0	0	0	0	0
Robbery	0	0	1	0	0	0	0	0	1	0
Sex Offenses, Forcible	6	2	3	0	0	0	0	0	9	2
Sex Offenses, Nonforcible	0	0	0	0	0	0	0	0	0	0
Stolen Property Offenses (Receiving, etc.)	0	0	4	3	0	0	0	0	4	3
Weapon Law Violations	4	4	8	5	0	0	0	0	12	9
Total	49	37	235	113	19	0	4	2	307	152

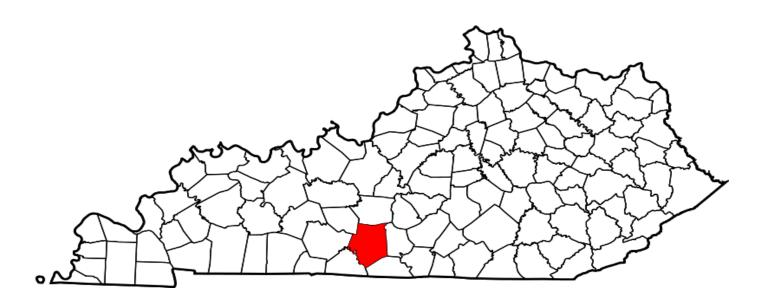
# **Barren County**

### A CRIME IS COMMITTED IN BARREN COUNTY APPROXIMATELY EVERY 3 HOURS

#### FULL TIME SWORN LAW ENFORCEMENT EMPLOYEES

Agency	Male	Female	Total
STATE POLICE	67	4	71
BARREN COUNTY SHERIFF'S OFFICE	14	1	15
BARREN RIVER DRUG TASK FORCE	1	0	1
CAVE CITY POLICE DEPARTMENT	7	0	7
GLASGOW POLICE DEPARTMENT	28	3	31

\*\*Kentucky State Police Troopers may be assigned to multiple counties per post.



County Seat: Glasgow Population: 43,993 Registered Sex Offenders: 135

# BARREN COUNTY

Group A Offenses	State	Police	She	eriff	Barren Riv	v. Drug TF	Cave (	City PD	Glasg	ow PD	All Other	Agencies	То	tal
By Category	Offe	nses	Offe	nses	Offe	nses	Offe	nses	Offe	nses	Offe	nses	Offe	nses
By Calegory	Reported	Cleared	Reported	Cleared	Reported	Cleared	Reported	Cleared	Reported	Cleared	Reported	Cleared	Reported	Cleared
Animal Cruelty	0	0	0	0	0	0	0	0	1	0	0	0	1	0
Arson	2	0	0	0	1	1	1	1	1	0	0	0	5	2
Assault Offenses	18	15	48	36	3	3	36	29	345	203	0	0	450	286
Bribery	0	0	0	0	0	0	0	0	0	0	0	0	0	0
Burglary/Breaking and Entering	4	1	57	6	0	0	13	1	117	7	0	0	191	15
Counterfeiting/Forgery	0	0	13	0	2	1	4	1	72	4	0	0	91	6
Destruction/Damage/Vandalism Of Property	2	1	27	5	2	2	11	2	162	17	0	0	204	27
Drug/Narcotic Offenses	31	25	67	53	178	69	51	47	418	378	2	2	747	574
Extortion/Blackmail	0	0	1	1	0	0	0	0	0	0	0	0	1	1
Fraud Offenses	2	2	3	0	1	1	5	2	52	2	1	1	64	8
Gambling Offenses	0	0	0	0	0	0	0	0	0	0	0	0	0	0
Homicide Offenses	1	0	1	1	0	0	0	0	2	1	0	0	4	2
Human Trafficking	0	0	0	0	0	0	0	0	0	0	0	0	0	0
Kidnapping/Abduction	0	0	0	0	0	0	0	0	3	1	0	0	3	1
Larceny/Theft Offenses	13	3	50	6	1	0	33	3	376	107	1	0	474	119
Motor Vehicle Theft	1	0	22	3	0	0	5	0	39	3	0	0	67	6
Pornography/Obscene Material	51	51	0	0	0	0	0	0	4	0	0	0	55	51
Prostitution Offenses	0	0	0	0	0	0	0	0	0	0	0	0	0	0
Robbery	1	0	0	0	0	0	2	0	6	5	0	0	9	5
Sex Offenses, Forcible	7	2	9	0	0	0	3	0	13	1	0	0	32	3
Sex Offenses, Nonforcible	4	2	2	0	0	0	2	0	3	0	0	0	11	2
Stolen Property Offenses (Receiving, etc.)	1	0	9	8	1	0	4	0	14	11	0	0	29	19
Weapon Law Violations	1	1	8	6	6	2	4	4	21	18	0	0	40	31
Total	139	103	317	125	195	79	174	90	1649	758	4	3	2478	1158

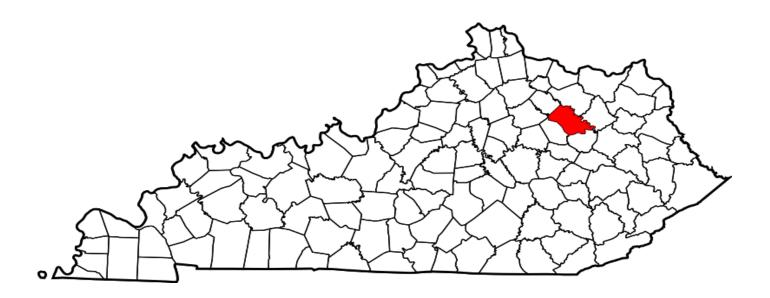
# **Bath County**

### A CRIME IS COMMITTED IN BATH COUNTY APPROXIMATELY EVERY 1.5 DAYS

#### FULL TIME SWORN LAW ENFORCEMENT EMPLOYEES

Agency	Male	Female	Total
STATE POLICE	58	3	61
BATH COUNTY SHERIFF'S OFFICE	5	0	5
OWINGSVILLE POLICE DEPARTMENT	5	0	5

\*\*Kentucky State Police Troopers may be assigned to multiple counties per post.



County Seat: Owingsville Population: 12,327 Registered Sex Offenders: 50

# BATH COUNTY

Group A Offenses	State	Police	She	eriff	Owings	ville PD	All Other	Agencies	То	tal
By Category	Offe	nses	Offe	nses	Offe	nses	Offe	nses	Offe	nses
By Calegory	Reported	Cleared	Reported	Cleared	Reported	Cleared	Reported	Cleared	Reported	Cleared
Animal Cruelty	0	0	0	0	1	0	0	0	1	0
Arson	0	0	0	0	0	0	0	0	0	0
Assault Offenses	25	18	11	5	3	1	0	0	39	24
Bribery	0	0	0	0	0	0	0	0	0	0
Burglary/Breaking and Entering	20	0	16	0	0	0	0	0	36	0
Counterfeiting/Forgery	3	2	1	0	0	0	0	0	4	2
Destruction/Damage/Vandalism Of Property	3	1	13	0	2	1	0	0	18	2
Drug/Narcotic Offenses	52	34	3	3	18	13	0	0	73	50
Extortion/Blackmail	0	0	0	0	0	0	0	0	0	0
Fraud Offenses	1	0	1	0	0	0	1	0	3	0
Gambling Offenses	0	0	0	0	0	0	0	0	0	0
Homicide Offenses	1	1	0	0	0	0	0	0	1	1
Human Trafficking	0	0	0	0	0	0	0	0	0	0
Kidnapping/Abduction	0	0	1	1	0	0	0	0	1	1
Larceny/Theft Offenses	16	6	20	0	8	2	0	0	44	8
Motor Vehicle Theft	1	0	2	0	2	0	0	0	5	0
Pornography/Obscene Material	1	0	0	0	0	0	0	0	1	0
Prostitution Offenses	0	0	0	0	0	0	0	0	0	0
Robbery	1	0	0	0	1	0	0	0	2	0
Sex Offenses, Forcible	6	2	1	0	0	0	0	0	7	2
Sex Offenses, Nonforcible	0	0	0	0	0	0	0	0	0	0
Stolen Property Offenses (Receiving, etc.)	1	1	1	0	0	0	0	0	2	1
Weapon Law Violations	2	1	0	0	0	0	0	0	2	1
Total	133	66	70	9	35	17	1	0	239	92

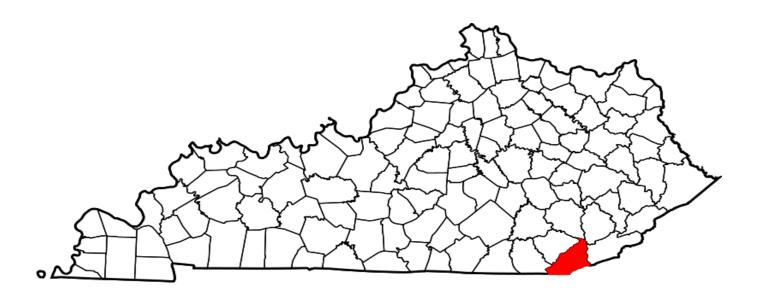
## **Bell County**

### A CRIME IS COMMITTED IN BELL COUNTY APPROXIMATELY EVERY 3 HOURS

#### FULL TIME SWORN LAW ENFORCEMENT EMPLOYEES

Agency	Male	Female	Total
STATE POLICE	38	1	39
BELL COUNTY SHERIFF'S OFFICE	9	0	9
CUMBERLAND POLICE DEPARTMENT	6	0	6
MIDDLESBORO POLICE DEPARTMENT	24	0	24
PINEVILLE POLICE DEPARTMENT	5	0	5

\*\*Kentucky State Police Troopers may be assigned to multiple counties per post.



County Seat: Pineville Population: 27,117 Registered Sex Offenders: 56

# BELL COUNTY

Group A Offenses	State	Police	She	eriff	Cumber	land PD	Middles	boro PD	Pinevi	ille PD	All Other	Agencies	То	tal
By Category	Offe	nses	Offe	nses	Offe	nses								
By Calegory	Reported	Cleared	Reported	Cleared	Reported	Cleared								
Animal Cruelty	0	0	6	4	0	0	2	0	0	0	0	0	8	4
Arson	1	0	2	0	0	0	1	0	1	0	0	0	5	0
Assault Offenses	24	20	131	72	0	0	131	88	12	10	1	1	299	191
Bribery	0	0	0	0	0	0	0	0	0	0	0	0	0	0
Burglary/Breaking and Entering	17	4	42	5	0	0	66	11	12	1	0	0	137	21
Counterfeiting/Forgery	2	1	2	0	0	0	60	32	1	1	0	0	65	34
Destruction/Damage/Vandalism Of Property	8	4	36	4	0	0	64	11	9	1	2	1	119	21
Drug/Narcotic Offenses	197	76	189	154	0	0	795	767	37	33	4	4	1222	1034
Extortion/Blackmail	0	0	0	0	0	0	0	0	0	0	0	0	0	0
Fraud Offenses	7	5	8	0	0	0	58	24	2	0	0	0	75	29
Gambling Offenses	0	0	0	0	0	0	0	0	1	1	0	0	1	1
Homicide Offenses	1	1	0	0	0	0	1	0	0	0	0	0	2	1
Human Trafficking	0	0	0	0	0	0	1	0	0	0	0	0	1	0
Kidnapping/Abduction	0	0	1	0	0	0	4	4	1	1	0	0	6	5
Larceny/Theft Offenses	22	6	106	8	0	0	541	327	24	7	1	0	694	348
Motor Vehicle Theft	7	1	13	1	0	0	20	2	2	0	0	0	42	4
Pornography/Obscene Material	6	3	2	1	0	0	0	0	0	0	0	0	8	4
Prostitution Offenses	0	0	0	0	0	0	2	0	0	0	0	0	2	0
Robbery	0	0	1	0	0	0	13	9	0	0	0	0	14	9
Sex Offenses, Forcible	15	11	6	0	0	0	4	1	1	0	0	0	26	12
Sex Offenses, Nonforcible	1	0	2	0	0	0	1	0	0	0	0	0	4	0
Stolen Property Offenses (Receiving, etc.)	4	4	1	0	0	0	14	9	0	0	0	0	19	13
Weapon Law Violations	15	14	10	6	0	0	51	51	0	0	0	0	76	71
Total	327	150	558	255	0	0	1829	1336	103	55	8	6	2825	1802

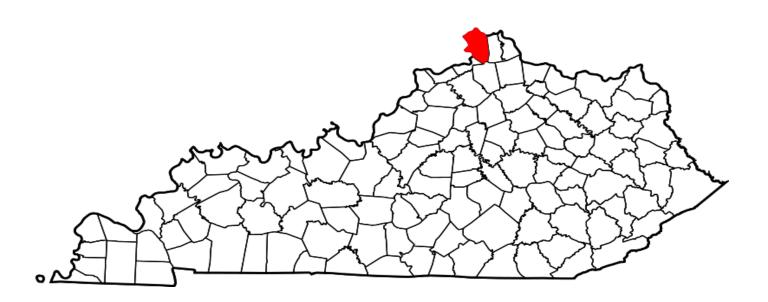
# **Boone County**

### A CRIME IS COMMITTED IN BOONE COUNTY APPROXIMATELY EVERY 60 MINUTES

#### FULL TIME SWORN LAW ENFORCEMENT EMPLOYEES

Agency	Male	Female	Total
STATE POLICE	34	0	34
BOONE COUNTY SHERIFF'S OFFICE	126	7	133
FLORENCE POLICE DEPARTMENT	61	3	64
CINCINNATI NORTHERN KY AIRPORT PD	45	3	48

\*\*Kentucky State Police Troopers may be assigned to multiple counties per post.



County Seat: Burlington Population: 128,536 Registered Sex Offenders: 270

# BOONE COUNTY

Group A Offenses	State	Police	She	eriff	Florer	ice PD	Cin-N KY	Airport PD	All Other	Agencies	То	otal
By Category	Offe	nses	Offe	nses	Offe	nses	Offe	nses	Offe	nses	Offe	nses
by category	Reported	Cleared	Reported	Cleared	Reported	Cleared	Reported	Cleared	Reported	Cleared	Reported	Cleared
Animal Cruelty	0	0	1	1	0	0	0	0	0	0	1	1
Arson	0	0	4	1	4	1	0	0	0	0	8	2
Assault Offenses	6	6	421	289	222	89	8	7	1	1	658	392
Bribery	0	0	0	0	0	0	0	0	0	0	0	0
Burglary/Breaking and Entering	0	0	216	55	103	26	0	0	1	0	320	81
Counterfeiting/Forgery	1	0	81	51	109	65	130	130	1	0	322	246
Destruction/Damage/Vandalism Of Property	0	0	374	111	283	39	12	8	0	0	669	158
Drug/Narcotic Offenses	8	7	504	473	449	428	115	115	35	26	1111	1049
Extortion/Blackmail	0	0	2	0	1	0	0	0	0	0	3	0
Fraud Offenses	1	0	148	52	201	77	25	9	3	1	378	139
Gambling Offenses	0	0	0	0	0	0	0	0	0	0	0	0
Homicide Offenses	0	0	2	1	3	1	0	0	0	0	5	2
Human Trafficking	0	0	1	1	1	1	0	0	0	0	2	2
Kidnapping/Abduction	0	0	6	4	3	3	0	0	0	0	9	7
Larceny/Theft Offenses	0	0	850	246	1445	708	52	18	3	2	2350	974
Motor Vehicle Theft	1	0	91	37	72	26	4	0	0	0	168	63
Pornography/Obscene Material	3	0	10	7	5	2	1	1	105	102	124	112
Prostitution Offenses	0	0	0	0	96	95	0	0	0	0	96	95
Robbery	0	0	19	11	44	18	0	0	0	0	63	29
Sex Offenses, Forcible	8	2	83	67	38	23	0	0	0	0	129	92
Sex Offenses, Nonforcible	0	0	2	1	1	1	0	0	0	0	3	2
Stolen Property Offenses (Receiving, etc.)	0	0	48	34	56	38	19	11	1	0	124	83
Weapon Law Violations	0	0	18	17	10	9	19	19	2	2	49	47
Total	28	15	2881	1459	3146	1650	385	318	152	134	6592	3576

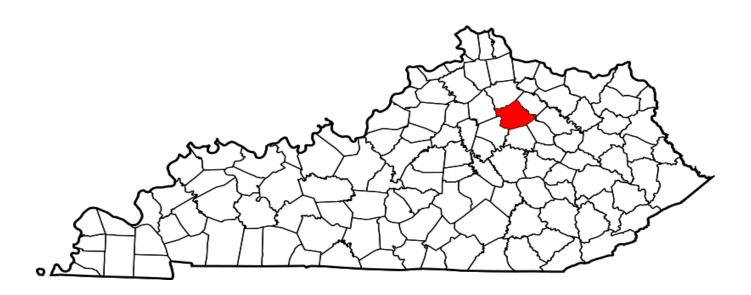
# **Bourbon County**

### A CRIME IS COMMITTED IN BOURBON COUNTY APPROXIMATELY EVERY 7 HOURS

#### FULL TIME SWORN LAW ENFORCEMENT EMPLOYEES

Agency	Male	Female	Total
STATE POLICE	34	0	34
BOURBON COUNTY SHERIFF'S OFFICE	12	0	12
MILLERSBURG POLICE DEPARTMENT	1	0	1
PARIS POLICE DEPARTMENT	28	1	29

\*\*Kentucky State Police Troopers may be assigned to multiple counties per post.



County Seat: Paris Population: 20,030 Registered Sex Offenders: 40

# BOURBON COUNTY

Group A Offenses	State	Police	She	eriff	Pari	s PD	Millerst	ourg PD	All Other	Agencies	То	otal
By Category	Offe	nses	Offe	nses	Offe	nses	Offe	nses	Offe	nses	Offe	nses
by calegoly	Reported	Cleared	Reported	Cleared	Reported	Cleared	Reported	Cleared	Reported	Cleared	Reported	Cleared
Animal Cruelty	0	0	0	0	0	0	0	0	0	0	0	0
Arson	0	0	0	0	1	0	0	0	0	0	1	0
Assault Offenses	34	34	40	20	110	72	4	0	0	0	188	126
Bribery	2	2	0	0	0	0	1	0	0	0	3	2
Burglary/Breaking and Entering	12	1	41	1	73	17	6	0	0	0	132	19
Counterfeiting/Forgery	1	1	9	4	89	29	0	0	0	0	99	34
Destruction/Damage/Vandalism Of Property	4	3	36	7	70	18	6	0	0	0	116	28
Drug/Narcotic Offenses	115	36	16	4	129	88	1	1	0	0	261	129
Extortion/Blackmail	0	0	1	0	0	0	0	0	0	0	1	0
Fraud Offenses	7	5	4	0	22	7	2	0	0	0	35	12
Gambling Offenses	0	0	0	0	0	0	0	0	0	0	0	0
Homicide Offenses	0	0	0	0	0	0	0	0	0	0	0	0
Human Trafficking	0	0	0	0	0	0	0	0	0	0	0	0
Kidnapping/Abduction	0	0	0	0	1	1	0	0	0	0	1	1
Larceny/Theft Offenses	10	3	56	4	214	72	9	0	0	0	289	79
Motor Vehicle Theft	2	1	5	2	14	4	1	0	0	0	22	7
Pornography/Obscene Material	1	1	0	0	1	1	0	0	0	0	2	2
Prostitution Offenses	0	0	0	0	0	0	0	0	0	0	0	0
Robbery	0	0	0	0	6	5	0	0	0	0	6	5
Sex Offenses, Forcible	7	2	1	0	4	3	0	0	0	0	12	5
Sex Offenses, Nonforcible	0	0	0	0	1	0	0	0	0	0	1	0
Stolen Property Offenses (Receiving, etc.)	2	2	4	2	14	13	1	0	0	0	21	17
Weapon Law Violations	4	2	1	0	6	5	0	0	0	0	11	7
Total	201	93	214	44	755	335	31	1	0	0	1201	473

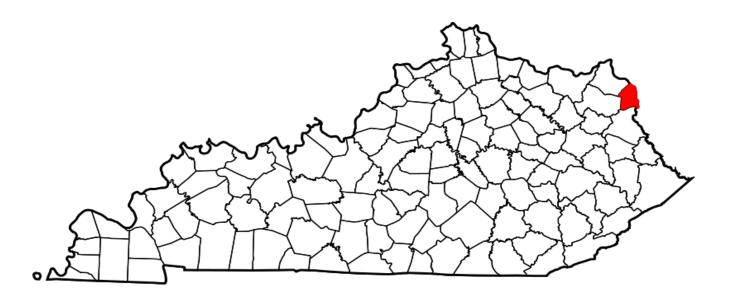
## **Boyd County**

### A CRIME IS COMMITTED IN BOYD COUNTY APPROXIMATELY EVERY 3 HOURS

#### FULL TIME SWORN LAW ENFORCEMENT EMPLOYEES

Agency	Male	Female	Total
STATE POLICE	33	0	33
BOYD COUNTY SHERIFF'S OFFICE	27	0	27
ASHLAND POLICE DEPARTMENT	44	1	45
CATLETTSBURG POLICE DEPARTMENT	8	0	8

\*\*Kentucky State Police Troopers may be assigned to multiple counties per post.



County Seat: Catlettsburg Population: 48,132 Registered Sex Offenders: 157

# BOYD COUNTY

Group A Offenses	State	Police	She	eriff	Ashla	nd PD	Catletts	burg PD	All Other	Agencies	То	tal
By Category	Offe	nses	Offe	nses	Offe	nses	Offe	nses	Offe	nses	Offe	nses
by category	Reported	Cleared	Reported	Cleared	Reported	Cleared	Reported	Cleared	Reported	Cleared	Reported	Cleared
Animal Cruelty	0	0	2	1	0	0	0	0	0	0	2	1
Arson	0	0	0	0	9	1	0	0	0	0	9	1
Assault Offenses	10	8	80	39	277	163	22	14	0	0	389	224
Bribery	0	0	1	0	2	1	0	0	0	0	3	1
Burglary/Breaking and Entering	5	2	39	6	146	18	10	1	0	0	200	27
Counterfeiting/Forgery	5	3	6	1	45	10	3	0	0	0	59	14
Destruction/Damage/Vandalism Of Property	2	0	13	3	153	19	3	0	0	0	171	22
Drug/Narcotic Offenses	51	36	90	56	253	185	55	43	0	0	449	320
Extortion/Blackmail	0	0	1	0	0	0	0	0	0	0	1	0
Fraud Offenses	6	4	48	20	83	22	9	0	0	0	146	46
Gambling Offenses	0	0	0	0	0	0	0	0	0	0	0	0
Homicide Offenses	1	0	1	0	3	1	0	0	0	0	5	1
Human Trafficking	0	0	0	0	0	0	0	0	0	0	0	0
Kidnapping/Abduction	0	0	3	2	4	2	1	1	0	0	8	5
Larceny/Theft Offenses	36	13	98	21	822	248	28	7	0	0	984	289
Motor Vehicle Theft	5	1	9	2	38	11	2	0	0	0	54	14
Pornography/Obscene Material	9	9	4	1	5	1	0	0	0	0	18	11
Prostitution Offenses	0	0	0	0	2	0	0	0	0	0	2	0
Robbery	0	0	2	1	19	7	0	0	0	0	21	8
Sex Offenses, Forcible	12	7	6	2	35	22	0	0	0	0	53	31
Sex Offenses, Nonforcible	1	1	0	0	11	9	0	0	0	0	12	10
Stolen Property Offenses (Receiving, etc.)	4	3	15	7	47	26	3	2	2	0	71	38
Weapon Law Violations	0	0	5	3	6	3	0	0	0	0	11	6
Total	147	87	423	165	1960	749	136	68	2	0	2668	1069

# **Boyle County**

### A CRIME IS COMMITTED IN BOYLE COUNTY APPROXIMATELY EVERY 5 HOURS

#### FULL TIME SWORN LAW ENFORCEMENT EMPLOYEES

Agency	Male	Female	Total
STATE POLICE	38	1	39
BOYLE COUNTY SHERIFF'S OFFICE	12	0	12
DANVILLE POLICE DEPARTMENT	26	3	29
JUNCTION CITY POLICE DEPARTMENT	2	0	2
PERRYVILLE POLICE DEPARTMENT	1	0	1

\*\*Kentucky State Police Troopers may be assigned to multiple counties per post.



County Seat: Danville Population: 30,018 Registered Sex Offenders: 79

# BOYLE COUNTY

Group A Offenses	State	Police	She	eriff	Danvi	lle PD	Junction	n City PD	Perryv	ille PD	All Other	Agencies	То	tal
By Category	Offe	nses	Offe	nses	Offe	nses	Offe	nses	Offe	nses	Offe	nses	Offe	nses
By Calegory	Reported	Cleared	Reported	Cleared	Reported	Cleared	Reported	Cleared	Reported	Cleared	Reported	Cleared	Reported	Cleared
Animal Cruelty	0	0	0	0	0	0	0	0	0	0	0	0	0	0
Arson	0	0	0	0	3	0	0	0	0	0	0	0	3	0
Assault Offenses	10	7	47	20	191	122	1	0	0	0	0	0	249	149
Bribery	0	0	0	0	1	1	0	0	0	0	0	0	1	1
Burglary/Breaking and Entering	3	0	14	4	107	27	1	0	0	0	0	0	125	31
Counterfeiting/Forgery	2	1	18	2	13	1	0	0	0	0	0	0	33	4
Destruction/Damage/Vandalism Of Property	1	0	19	1	105	7	3	0	0	0	0	0	128	8
Drug/Narcotic Offenses	21	14	305	106	176	149	0	0	0	0	0	0	502	269
Extortion/Blackmail	0	0	0	0	0	0	0	0	0	0	0	0	0	0
Fraud Offenses	2	2	21	3	57	6	0	0	0	0	0	0	80	11
Gambling Offenses	0	0	0	0	0	0	0	0	0	0	0	0	0	0
Homicide Offenses	1	0	0	0	0	0	0	0	0	0	0	0	1	0
Human Trafficking	0	0	0	0	0	0	0	0	0	0	0	0	0	0
Kidnapping/Abduction	0	0	1	1	8	6	0	0	0	0	0	0	9	7
Larceny/Theft Offenses	2	0	17	2	224	46	1	0	0	0	0	0	244	48
Motor Vehicle Theft	1	0	7	1	25	5	0	0	0	0	0	0	33	6
Pornography/Obscene Material	11	11	0	0	0	0	0	0	0	0	2	0	13	11
Prostitution Offenses	0	0	2	0	0	0	0	0	0	0	0	0	2	0
Robbery	0	0	1	0	8	3	0	0	0	0	0	0	9	3
Sex Offenses, Forcible	1	1	7	7	17	4	0	0	0	0	0	0	25	12
Sex Offenses, Nonforcible	0	0	4	4	1	0	0	0	0	0	0	0	5	4
Stolen Property Offenses (Receiving, etc.)	2	0	7	2	23	7	0	0	0	0	0	0	32	9
Weapon Law Violations	1	1	23	10	5	5	0	0	0	0	0	0	29	16
Total	58	37	493	163	964	389	6	0	0	0	2	0	1523	589

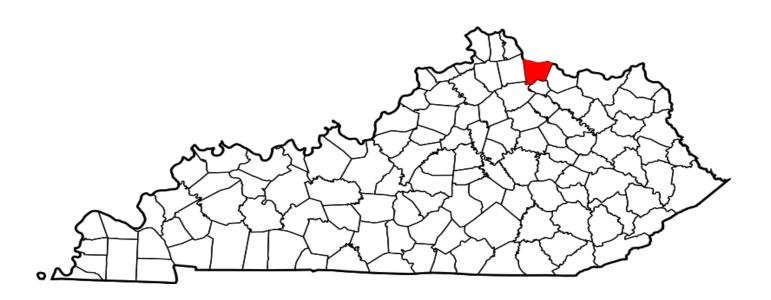
# Bracken County

### A CRIME IS COMMITTED IN BRACKEN COUNTY APPROXIMATELY EVERY 2 DAYS

#### FULL TIME SWORN LAW ENFORCEMENT EMPLOYEES

Agency	Male	Female	Total
STATE POLICE	34	0	34
BRACKEN COUNTY SHERIFF'S OFFICE	5	0	5
AUGUSTA POLICE DEPARTMENT	3	0	3

\*\*Kentucky State Police Troopers may be assigned to multiple counties per post.



County Seat: Brooksville Population: 8,400 Registered Sex Offenders: 28

## BRACKEN COUNTY

Group A Offenses	State	Police	She	eriff	Augus	sta PD	All Other	Agencies	То	tal
By Category	Offe	nses	Offe	nses	Offe	nses	Offe	nses	Offe	nses
By Calegory	Reported	Cleared	Reported	Cleared	Reported	Cleared	Reported	Cleared	Reported	Cleared
Animal Cruelty	0	0	2	0	0	0	0	0	2	0
Arson	0	0	0	0	0	0	0	0	0	0
Assault Offenses	5	4	36	19	2	1	0	0	43	24
Bribery	0	0	0	0	0	0	0	0	0	0
Burglary/Breaking and Entering	5	2	15	1	5	0	0	0	25	3
Counterfeiting/Forgery	0	0	0	0	1	0	0	0	1	0
Destruction/Damage/Vandalism Of Property	0	0	8	3	4	1	0	0	12	4
Drug/Narcotic Offenses	2	2	8	7	0	0	0	0	10	9
Extortion/Blackmail	0	0	0	0	0	0	0	0	0	0
Fraud Offenses	0	0	3	1	0	0	1	0	4	1
Gambling Offenses	0	0	0	0	0	0	0	0	0	0
Homicide Offenses	0	0	0	0	0	0	1	1	1	1
Human Trafficking	0	0	0	0	0	0	0	0	0	0
Kidnapping/Abduction	0	0	2	1	0	0	0	0	2	1
Larceny/Theft Offenses	2	1	29	10	10	1	1	0	42	12
Motor Vehicle Theft	0	0	4	2	0	0	0	0	4	2
Pornography/Obscene Material	1	0	0	0	0	0	0	0	1	0
Prostitution Offenses	0	0	0	0	0	0	0	0	0	0
Robbery	0	0	0	0	1	0	0	0	1	0
Sex Offenses, Forcible	7	3	0	0	0	0	0	0	7	3
Sex Offenses, Nonforcible	4	3	0	0	0	0	0	0	4	3
Stolen Property Offenses (Receiving, etc.)	2	1	2	1	0	0	0	0	4	2
Weapon Law Violations	0	0	2	2	0	0	0	0	2	2
Total	28	16	111	47	23	3	3	1	165	67

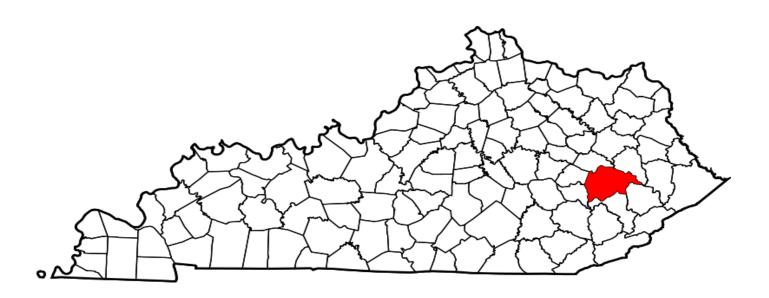
# **Breathitt County**

### A CRIME IS COMMITTED IN BREATHITT COUNTY APPROXIMATELY EVERY 24 HOURS

#### FULL TIME SWORN LAW ENFORCEMENT EMPLOYEES

Agency	Male	Female	Total
STATE POLICE	38	1	39
BREATHITT COUNTY SHERIFF'S OFFICE	2	0	2
JACKSON POLICE DEPARTMENT	8	0	8

\*\*Kentucky State Police Troopers may be assigned to multiple counties per post.



County Seat: Jackson Population: 13,284 Registered Sex Offenders: 28

### BREATHITT COUNTY

Group A Offenses	State	Police	She	eriff	Jacks	on PD	All Other	Agencies	То	otal
By Category	Offe	nses	Offe	nses	Offe	nses	Offe	nses	Offe	nses
by category	Reported	Cleared	Reported	Cleared	Reported	Cleared	Reported	Cleared	Reported	Cleared
Animal Cruelty	0	0	0	0	0	0	0	0	0	0
Arson	0	0	0	0	1	0	0	0	1	0
Assault Offenses	39	33	0	0	8	6	0	0	47	39
Bribery	1	1	0	0	0	0	0	0	1	1
Burglary/Breaking and Entering	22	6	0	0	7	0	0	0	29	6
Counterfeiting/Forgery	0	0	0	0	0	0	0	0	0	0
Destruction/Damage/Vandalism Of Property	6	2	0	0	20	1	0	0	26	3
Drug/Narcotic Offenses	117	85	0	0	34	12	1	0	152	97
Extortion/Blackmail	0	0	0	0	0	0	0	0	0	0
Fraud Offenses	5	3	0	0	2	0	0	0	7	3
Gambling Offenses	0	0	0	0	0	0	0	0	0	0
Homicide Offenses	4	4	0	0	0	0	0	0	4	4
Human Trafficking	0	0	0	0	0	0	0	0	0	0
Kidnapping/Abduction	1	0	0	0	0	0	0	0	1	0
Larceny/Theft Offenses	15	3	0	0	22	2	0	0	37	5
Motor Vehicle Theft	4	0	0	0	2	0	0	0	6	0
Pornography/Obscene Material	0	0	0	0	0	0	0	0	0	0
Prostitution Offenses	0	0	0	0	0	0	0	0	0	0
Robbery	0	0	0	0	0	0	0	0	0	0
Sex Offenses, Forcible	9	5	0	0	0	0	0	0	9	5
Sex Offenses, Nonforcible	0	0	0	0	0	0	0	0	0	0
Stolen Property Offenses (Receiving, etc.)	3	2	0	0	5	3	0	0	8	5
Weapon Law Violations	4	4	0	0	1	1	0	0	5	5
Total	230	148	0	0	102	25	1	0	333	173

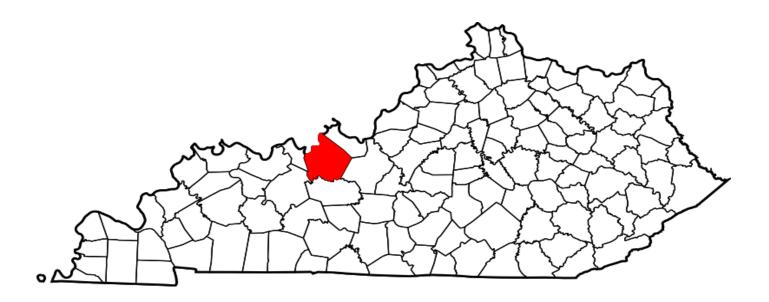
## Breckinridge County

### A CRIME IS COMMITTED IN BRECKINRIDGE COUNTY APPROXIMATELY EVERY 28 HOURS

#### FULL TIME SWORN LAW ENFORCEMENT EMPLOYEES

Agency	Male	Female	Total
STATE POLICE	65	0	65
BRECKINRIDGE COUNTY SHERIFF'S OFFICE	7	0	7
CLOVERPORT POLICE DEPARTMENT	1	0	1
HARDINSBURG POLICE DEPARTMENT	5	0	5
IRVINGTON POLICE DEPARTMENT	4	0	4

\*\*Kentucky State Police Troopers may be assigned to multiple counties per post.



County Seat: Hardinsburg Population: 19,961 Registered Sex Offenders: 96

### BRECKINRIDGE COUNTY

Group A Offenses	State	Police	She	eriff	Clover	port PD	Hardins	burg PD	Irving	on PD	All Other	Agencies	То	tal
By Category	Offe	nses	Offe	nses	Offe	nses								
by category	Reported	Cleared	Reported	Cleared	Reported	Cleared								
Animal Cruelty	0	0	0	0	0	0	0	0	0	0	0	0	0	0
Arson	0	0	0	0	0	0	0	0	0	0	0	0	0	0
Assault Offenses	6	5	26	17	13	11	6	4	4	3	0	0	55	40
Bribery	0	0	0	0	0	0	0	0	0	0	0	0	0	0
Burglary/Breaking and Entering	3	1	7	1	3	2	3	1	7	4	0	0	23	9
Counterfeiting/Forgery	0	0	1	1	0	0	2	0	0	0	0	0	3	1
Destruction/Damage/Vandalism Of Property	0	0	9	5	7	4	1	0	3	1	0	0	20	10
Drug/Narcotic Offenses	29	4	13	10	4	4	8	8	16	15	13	12	83	53
Extortion/Blackmail	0	0	0	0	0	0	0	0	0	0	0	0	0	0
Fraud Offenses	3	0	1	0	0	0	2	0	1	0	2	0	9	0
Gambling Offenses	0	0	0	0	0	0	0	0	0	0	0	0	0	0
Homicide Offenses	2	0	1	1	0	0	0	0	1	1	0	0	4	2
Human Trafficking	1	0	0	0	0	0	0	0	0	0	0	0	1	0
Kidnapping/Abduction	0	0	0	0	0	0	0	0	0	0	0	0	0	0
Larceny/Theft Offenses	0	0	21	3	12	5	12	6	13	9	0	0	58	23
Motor Vehicle Theft	0	0	8	0	3	2	1	0	1	1	0	0	13	3
Pornography/Obscene Material	0	0	0	0	0	0	0	0	0	0	0	0	0	0
Prostitution Offenses	0	0	0	0	0	0	0	0	0	0	0	0	0	0
Robbery	0	0	0	0	0	0	0	0	0	0	0	0	0	0
Sex Offenses, Forcible	19	13	1	0	0	0	0	0	0	0	0	0	20	13
Sex Offenses, Nonforcible	4	4	0	0	0	0	0	0	0	0	0	0	4	4
Stolen Property Offenses (Receiving, etc.)	0	0	5	5	0	0	0	0	0	0	0	0	5	5
Weapon Law Violations	3	1	2	2	0	0	0	0	4	4	0	0	9	7
Total	70	28	95	45	42	28	35	19	50	38	15	12	307	170

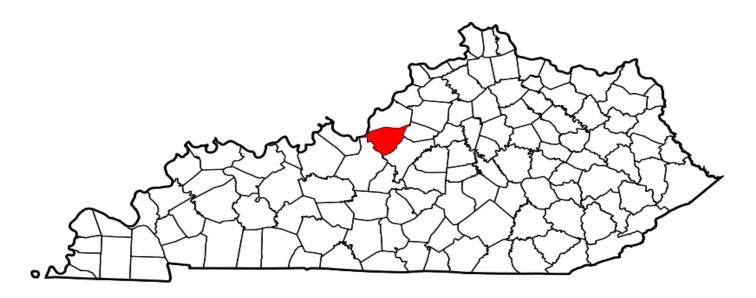
# **Bullitt County**

### A CRIME IS COMMITTED IN BULLITT COUNTY APPROXIMATELY EVERY 2 HOURS

#### FULL TIME SWORN LAW ENFORCEMENT EMPLOYEES

Agency	Male	Female	Total
STATE POLICE	65	0	65
BULLITT COUNTY SHERIFF'S OFFICE	38	0	38
HILLVIEW POLICE DEPARTMENT	14	0	14
LEBANON JUNCTION POLICE DEPARTMENT	5	0	5
MT. WASHINGTON POLICE DEPARTMENT	17	1	18
PIONEER VILLAGE POLICE DEPARTMENT	5	0	5
SHEPHERDSVILLE POLICE DEPARTMENT	28	1	29

\*\*Kentucky State Police Troopers may be assigned to multiple counties per post.



County Seat: Shepherdsville Population: 79,151 Registered Sex Offenders: 142

# BULLITT COUNTY

Group A Offenses	State	Police	She	eriff	Shephero	dsville PD	Lebanon	Junction	Mt. Wash	ington PD
By Category	Offe	nses	Offe	nses	Offe	nses	Offe	nses	Offe	nses
by category	Reported	Cleared	Reported	Cleared	Reported	Cleared	Reported	Cleared	Reported	Cleared
Animal Cruelty	0	0	4	0	1	1	0	0	0	0
Arson	0	0	5	1	1	0	0	0	1	0
Assault Offenses	15	14	159	41	255	110	0	0	106	78
Bribery	0	0	0	0	0	0	0	0	0	0
Burglary/Breaking and Entering	1	0	169	8	79	12	0	0	32	3
Counterfeiting/Forgery	1	0	18	2	54	5	0	0	7	1
Destruction/Damage/Vandalism Of Property	1	1	134	9	115	18	0	0	60	13
Drug/Narcotic Offenses	25	19	106	95	240	233	0	0	141	133
Extortion/Blackmail	0	0	0	0	1	0	0	0	0	0
Fraud Offenses	4	2	70	0	49	7	0	0	38	11
Gambling Offenses	0	0	0	0	0	0	0	0	0	0
Homicide Offenses	0	0	4	1	1	1	0	0	2	0
Human Trafficking	0	0	0	0	0	0	0	0	0	0
Kidnapping/Abduction	0	0	0	0	4	3	0	0	2	1
Larceny/Theft Offenses	0	0	340	12	421	96	0	0	197	22
Motor Vehicle Theft	2	0	76	6	64	6	0	0	19	2
Pornography/Obscene Material	17	17	1	1	8	6	0	0	4	0
Prostitution Offenses	0	0	0	0	1	0	0	0	0	0
Robbery	0	0	7	0	12	2	0	0	4	2
Sex Offenses, Forcible	3	2	35	3	23	1	0	0	9	4
Sex Offenses, Nonforcible	0	0	2	0	4	0	0	0	0	0
Stolen Property Offenses (Receiving, etc.)	10	5	26	7	35	13	0	0	7	4
Weapon Law Violations	2	0	11	10	12	11	0	0	7	6
Total	81	60	1167	196	1380	525	0	0	636	280

# BULLITT COUNTY

Group A Offenses	Pioneer \	/illage PD	Hillvie	ew PD	All Other	Agencies		-	То	tal
By Category	Offe	nses	Offe	nses	Offe	nses	Offe	nses	Offe	nses
By Calegoly	Reported	Cleared	Reported	Cleared	Reported	Cleared	Reported	Cleared	Reported	Cleared
Animal Cruelty	0	0	0	0	0	0			5	1
Arson	0	0	0	0	0	0			7	1
Assault Offenses	12	8	17	6	1	1			565	258
Bribery	0	0	0	0	0	0			0	0
Burglary/Breaking and Entering	7	2	39	8	0	0			327	33
Counterfeiting/Forgery	0	0	14	4	0	0			94	12
Destruction/Damage/Vandalism Of Property	13	3	32	0	0	0			355	44
Drug/Narcotic Offenses	5	5	1	1	6	6			524	492
Extortion/Blackmail	0	0	0	0	0	0			1	0
Fraud Offenses	2	0	15	1	0	0			178	21
Gambling Offenses	0	0	0	0	0	0			0	0
Homicide Offenses	0	0	0	0	0	0			7	2
Human Trafficking	0	0	0	0	0	0			0	0
Kidnapping/Abduction	0	0	0	0	0	0			6	4
Larceny/Theft Offenses	11	2	92	8	0	0			1061	140
Motor Vehicle Theft	7	1	21	2	0	0			189	17
Pornography/Obscene Material	0	0	2	1	0	0			32	25
Prostitution Offenses	0	0	0	0	0	0			1	0
Robbery	1	1	3	1	0	0			27	6
Sex Offenses, Forcible	0	0	20	2	0	0			90	12
Sex Offenses, Nonforcible	0	0	1	0	0	0			7	0
Stolen Property Offenses (Receiving, etc.)	0	0	5	4	0	0			83	33
Weapon Law Violations	0	0	0	0	0	0			32	27
Total	58	22	262	38	7	7	0	0	3591	1128

# **Butler County**

### A CRIME IS COMMITTED IN BUTLER COUNTY APPROXIMATELY EVERY 20 HOURS

#### FULL TIME SWORN LAW ENFORCEMENT EMPLOYEES

Agency	Male	Female	Total
STATE POLICE	67	4	71
BUTLER COUNTY SHERIFF'S OFFICE	6	0	6
MORGANTOWN POLICE DEPARTMENT	6	0	6

\*\*Kentucky State Police Troopers may be assigned to multiple counties per post.



County Seat: Morgantown Population: 12,845 Registered Sex Offenders: 70

# BUTLER COUNTY

Group A Offenses	State	Police	She	eriff	Morgan	town PD	All Other	Agencies	То	tal
By Category	Offe	nses	Offe	nses	Offe	nses	Offe	nses	Offe	nses
by category	Reported	Cleared	Reported	Cleared	Reported	Cleared	Reported	Cleared	Reported	Cleared
Animal Cruelty	0	0	0	0	0	0	0	0	0	0
Arson	2	1	1	0	0	0	0	0	3	1
Assault Offenses	3	3	11	6	35	14	0	0	49	23
Bribery	0	0	0	0	0	0	0	0	0	0
Burglary/Breaking and Entering	3	0	19	0	14	2	0	0	36	2
Counterfeiting/Forgery	0	0	8	6	6	1	0	0	14	7
Destruction/Damage/Vandalism Of Property	0	0	11	2	9	1	0	0	20	3
Drug/Narcotic Offenses	16	2	30	14	141	92	0	0	187	108
Extortion/Blackmail	0	0	0	0	0	0	0	0	0	0
Fraud Offenses	0	0	2	0	3	1	0	0	5	1
Gambling Offenses	0	0	0	0	0	0	0	0	0	0
Homicide Offenses	4	2	0	0	0	0	0	0	4	2
Human Trafficking	0	0	0	0	0	0	0	0	0	0
Kidnapping/Abduction	0	0	0	0	0	0	0	0	0	0
Larceny/Theft Offenses	3	1	23	1	42	6	0	0	68	8
Motor Vehicle Theft	1	1	8	0	6	1	0	0	15	2
Pornography/Obscene Material	0	0	0	0	0	0	0	0	0	0
Prostitution Offenses	0	0	0	0	0	0	0	0	0	0
Robbery	0	0	0	0	0	0	0	0	0	0
Sex Offenses, Forcible	11	1	0	0	4	0	0	0	15	1
Sex Offenses, Nonforcible	0	0	0	0	0	0	0	0	0	0
Stolen Property Offenses (Receiving, etc.)	0	0	4	2	4	1	0	0	8	3
Weapon Law Violations	0	0	0	0	1	1	0	0	1	1
Total	43	11	117	31	265	120	0	0	425	162

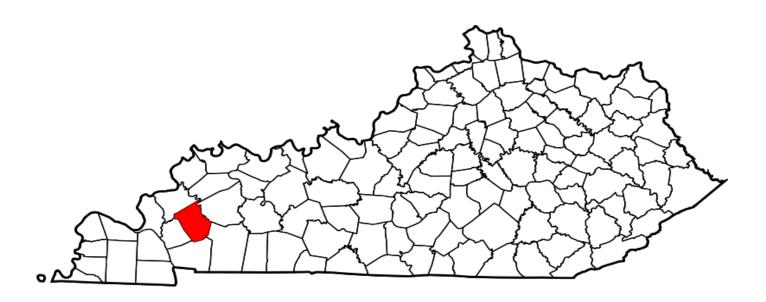
# Caldwell County

### A CRIME IS COMMITTED IN CALDWELL COUNTY APPROXIMATELY EVERY 8 HOURS

#### FULL TIME SWORN LAW ENFORCEMENT EMPLOYEES

Agency	Male	Female	Total
STATE POLICE	40	0	40
CALDWELL COUNTY SHERIFF'S OFFICE	8	1	9
PRINCETON POLICE DEPARTMENT	14	0	14

\*\*Kentucky State Police Troopers may be assigned to multiple counties per post.



County Seat: Princeton Population: 12,568 Registered Sex Offenders: 142

# CALDWELL COUNTY

Group A Offenses	State	Police	She	eriff	Prince	ton PD	All Other	Agencies	То	otal
By Category	Offe	nses	Offe	nses	Offe	nses	Offe	nses	Offe	nses
By Calegory	Reported	Cleared	Reported	Cleared	Reported	Cleared	Reported	Cleared	Reported	Cleared
Animal Cruelty	0	0	7	0	2	2	0	0	9	2
Arson	0	0	0	0	1	0	0	0	1	0
Assault Offenses	12	10	50	40	171	130	0	0	233	180
Bribery	0	0	0	0	0	0	0	0	0	0
Burglary/Breaking and Entering	5	1	36	7	74	15	0	0	115	23
Counterfeiting/Forgery	0	0	1	0	54	22	0	0	55	22
Destruction/Damage/Vandalism Of Property	1	0	13	3	52	20	0	0	66	23
Drug/Narcotic Offenses	7	6	79	78	103	96	49	24	238	204
Extortion/Blackmail	0	0	0	0	0	0	0	0	0	0
Fraud Offenses	0	0	1	0	16	6	0	0	17	6
Gambling Offenses	0	0	0	0	0	0	0	0	0	0
Homicide Offenses	0	0	0	0	0	0	0	0	0	0
Human Trafficking	0	0	0	0	0	0	0	0	0	0
Kidnapping/Abduction	0	0	1	0	4	4	0	0	5	4
Larceny/Theft Offenses	4	0	31	4	191	113	2	0	228	117
Motor Vehicle Theft	1	0	9	0	14	5	0	0	24	5
Pornography/Obscene Material	0	0	0	0	3	2	0	0	3	2
Prostitution Offenses	0	0	0	0	0	0	0	0	0	0
Robbery	0	0	0	0	4	4	0	0	4	4
Sex Offenses, Forcible	4	3	0	0	17	4	0	0	21	7
Sex Offenses, Nonforcible	2	1	0	0	3	0	0	0	5	1
Stolen Property Offenses (Receiving, etc.)	0	0	6	4	9	7	0	0	15	11
Weapon Law Violations	1	1	6	6	9	8	2	1	18	16
Total	37	22	240	142	727	438	53	25	1057	627

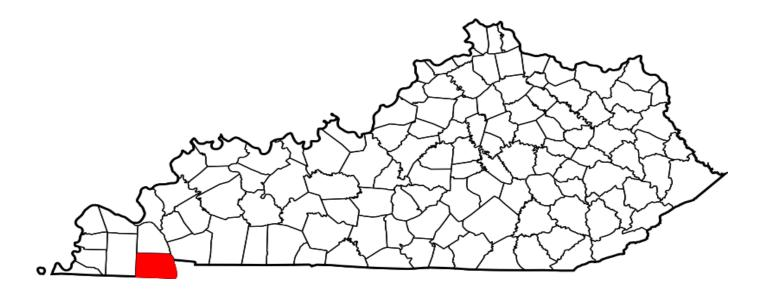
## **Calloway County**

### A CRIME IS COMMITTED IN CALLOWAY COUNTY APPROXIMATELY EVERY 3 HOURS

#### FULL TIME SWORN LAW ENFORCEMENT EMPLOYEES

Agency	Male	Female	Total
STATE POLICE	41	1	42
CALLOWAY COUNTY SHERIFF'S OFFICE	15	1	16
MURRAY POLICE DEPARTMENT	32	4	36
MURRAY STATE UNIVERSITY POLICE	15	1	16

\*\*Kentucky State Police Troopers may be assigned to multiple counties per post.



County Seat: Murray Population: 38,437 Registered Sex Offenders: 85

### CALLOWAY COUNTY

Group A Offenses	State	Police	She	eriff	Murra	ay PD	Murray S	tate Univ	All Other	Agencies	То	tal
By Category	Offe	nses	Offe	nses	Offe	nses	Offe	nses	Offe	nses	Offe	nses
By Calegory	Reported	Cleared	Reported	Cleared	Reported	Cleared	Reported	Cleared	Reported	Cleared	Reported	Cleared
Animal Cruelty	22	22	5	1	1	0	0	0	0	0	28	23
Arson	1	0	1	0	2	0	0	0	0	0	4	0
Assault Offenses	27	26	152	93	225	128	22	14	0	0	426	261
Bribery	0	0	0	0	0	0	0	0	0	0	0	0
Burglary/Breaking and Entering	5	0	97	14	136	15	7	2	0	0	245	31
Counterfeiting/Forgery	16	16	2	0	49	12	0	0	0	0	67	28
Destruction/Damage/Vandalism Of Property	1	0	84	29	137	21	20	3	0	0	242	53
Drug/Narcotic Offenses	190	105	139	83	241	205	42	41	0	0	612	434
Extortion/Blackmail	0	0	0	0	2	0	0	0	0	0	2	0
Fraud Offenses	9	5	16	3	49	0	6	5	1	0	81	13
Gambling Offenses	0	0	0	0	0	0	0	0	0	0	0	0
Homicide Offenses	1	0	2	2	5	0	0	0	0	0	8	2
Human Trafficking	0	0	1	0	0	0	0	0	0	0	1	0
Kidnapping/Abduction	0	0	4	0	7	4	0	0	0	0	11	4
Larceny/Theft Offenses	13	7	111	8	549	111	67	7	0	0	740	133
Motor Vehicle Theft	2	1	14	0	16	3	7	5	0	0	39	9
Pornography/Obscene Material	1	0	1	0	0	0	0	0	0	0	2	0
Prostitution Offenses	0	0	0	0	0	0	0	0	0	0	0	0
Robbery	0	0	1	0	10	2	0	0	0	0	11	2
Sex Offenses, Forcible	5	4	7	3	25	1	8	5	0	0	45	13
Sex Offenses, Nonforcible	4	2	3	2	0	0	0	0	0	0	7	4
Stolen Property Offenses (Receiving, etc.)	4	4	30	10	13	5	0	0	0	0	47	19
Weapon Law Violations	48	43	24	23	10	8	0	0	0	0	82	74
Total	349	235	694	271	1477	515	179	82	1	0	2700	1103

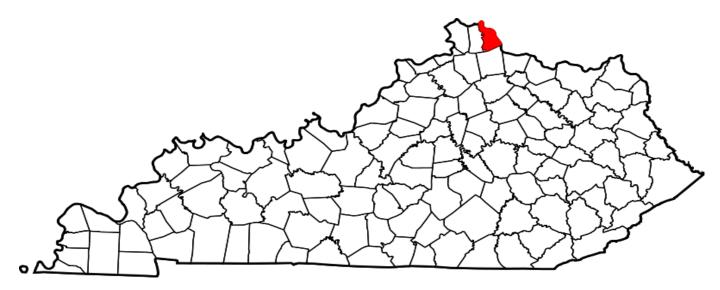
# Campbell County

### A CRIME IS COMMITTED IN CAMPBELL COUNTY APPROXIMATELY EVERY 60 MINUTES

### FULL TIME SWORN LAW ENFORCEMENT EMPLOYEES

Agency	Male	Female	Total
STATE POLICE	34	0	34
CAMPBELL COUNTY SHERIFF'S OFFICE	14	0	14
ALEXANDRIA POLICE DEPARTMENT	14	2	16
BELLEVUE POLICE DEPARTMENT	10	1	11
CAMPBELL COUNTY POLICE DEPARTMENT	29	2	31
COLD SPRINGS POLICE DEPARTMENT	9	0	9
DAYTON POLICE DEPARTMENT	11	0	11
FT. THOMAS POLICE DEPARTMENT	21	0	21
HIGHLAND HEIGHTS POLICE DEPT.	8	2	10
NEWPORT POLICE DEPARTMENT	39	2	41
NORTHERN KY UNIVERSITY POLICE DEPT.	15	0	15
SILVER GROVE POLICE DEPARTMENT	1	0	1
SOUTHGATE POLICE DEPARTMENT	8	0	8
WILDER POLICE DEPARTMENT	12	0	12

\*\*Kentucky State Police Troopers may be assigned to multiple counties per post.



County Seat: Alexandria Population: 92,211 Registered Sex Offenders: 196

# CAMPBELL COUNTY

Group A Offenses	State	Police	She	eriff	Bellev	vue PD	Campbe	ll Co. PD	Dayto	on PD	Ft. Tho	mas PD
By Category	Offe	nses	Offe	nses	Offe	nses	Offe	nses	Offe	nses	Offe	enses
by category	Reported	Cleared	Reported	Cleared	Reported	Cleared	Reported	Cleared	Reported	Cleared	Reported	Cleared
Animal Cruelty	0	0	0	0	0	0	7	6	0	0	0	0
Arson	0	0	0	0	2	0	2	0	0	0	0	0
Assault Offenses	0	0	1	0	41	25	212	150	88	50	56	44
Bribery	0	0	0	0	0	0	0	0	0	0	0	0
Burglary/Breaking and Entering	0	0	0	0	12	2	52	15	25	3	15	8
Counterfeiting/Forgery	1	1	0	0	17	12	15	13	9	6	3	0
Destruction/Damage/Vandalism Of Property	0	0	0	0	35	14	88	21	85	31	38	11
Drug/Narcotic Offenses	1	0	0	0	73	73	208	201	120	110	314	297
Extortion/Blackmail	0	0	0	0	1	0	0	0	0	0	0	0
Fraud Offenses	0	0	0	0	15	2	59	15	6	3	27	5
Gambling Offenses	0	0	0	0	0	0	0	0	0	0	0	0
Homicide Offenses	0	0	0	0	0	0	0	0	0	0	1	1
Human Trafficking	0	0	0	0	0	0	0	0	0	0	0	0
Kidnapping/Abduction	0	0	0	0	0	0	4	3	1	0	0	0
Larceny/Theft Offenses	0	0	1	0	91	14	191	64	103	23	96	16
Motor Vehicle Theft	0	0	0	0	7	1	23	19	8	0	10	5
Pornography/Obscene Material	0	0	0	0	0	0	7	5	0	0	0	0
Prostitution Offenses	0	0	0	0	0	0	0	0	0	0	1	0
Robbery	0	0	0	0	2	1	0	0	2	1	1	0
Sex Offenses, Forcible	1	0	0	0	4	1	51	35	7	1	3	0
Sex Offenses, Nonforcible	0	0	0	0	1	0	10	2	0	0	1	0
Stolen Property Offenses (Receiving, etc.)	0	0	1	1	26	24	22	16	2	2	6	5
Weapon Law Violations	0	0	0	0	2	2	12	10	6	6	8	8
Total	3	1	3	1	329	171	963	575	462	236	580	400

# CAMPBELL COUNTY

Group A Offenses	Highland	d Heights	New	port	Alexa	Indria	Cold S	prings	Silver	Grove
By Category	Offe	nses	Offe	nses	Offe	nses	Offe	nses	Offe	nses
By Calegory	Reported	Cleared	Reported	Cleared	Reported	Cleared	Reported	Cleared	Reported	Cleared
Animal Cruelty	0	0	1	0	4	0	0	0	0	0
Arson	0	0	3	0	0	0	0	0	0	0
Assault Offenses	36	21	185	49	64	23	34	25	0	0
Bribery	0	0	3	1	0	0	0	0	0	0
Burglary/Breaking and Entering	7	1	105	22	15	4	6	4	0	0
Counterfeiting/Forgery	9	7	62	44	10	1	9	6	0	0
Destruction/Damage/Vandalism Of Property	15	0	198	16	58	4	10	5	0	0
Drug/Narcotic Offenses	276	269	452	422	32	19	210	210	0	0
Extortion/Blackmail	0	0	0	0	0	0	0	0	0	0
Fraud Offenses	11	2	71	16	31	2	17	5	0	0
Gambling Offenses	0	0	0	0	0	0	0	0	0	0
Homicide Offenses	0	0	4	0	0	0	0	0	0	0
Human Trafficking	0	0	0	0	0	0	0	0	0	0
Kidnapping/Abduction	0	0	3	0	2	1	4	0	0	0
Larceny/Theft Offenses	54	13	624	221	127	30	108	69	0	0
Motor Vehicle Theft	1	0	50	12	10	1	8	4	0	0
Pornography/Obscene Material	0	0	3	0	5	0	0	0	0	0
Prostitution Offenses	0	0	0	0	0	0	0	0	0	0
Robbery	1	0	36	11	2	1	3	2	0	0
Sex Offenses, Forcible	2	0	21	5	5	2	1	1	0	0
Sex Offenses, Nonforcible	0	0	1	0	1	0	0	0	0	0
Stolen Property Offenses (Receiving, etc.)	3	3	55	37	1	0	17	16	0	0
Weapon Law Violations	5	3	16	14	0	0	1	1	0	0
Total	420	319	1893	870	367	88	428	348	0	0

# CAMPBELL COUNTY

Group A Offenses	Wil	der	Northern	KY Univ.	Southg	gate PD	All Other	Agencies	То	tal
By Category	Offe	nses	Offe	nses	Offe	nses	Offe	nses	Offe	nses
by category	Reported	Cleared	Reported	Cleared	Reported	Cleared	Reported	Cleared	Reported	Cleared
Animal Cruelty	2	2	0	0	1	1	0	0	15	9
Arson	0	0	0	0	0	0	0	0	7	0
Assault Offenses	20	11	18	13	17	8	0	0	772	398
Bribery	0	0	0	0	0	0	0	0	3	1
Burglary/Breaking and Entering	3	1	10	0	4	1	0	0	254	60
Counterfeiting/Forgery	2	2	7	7	0	0	0	0	144	92
Destruction/Damage/Vandalism Of Property	5	1	13	5	13	4	0	0	558	112
Drug/Narcotic Offenses	93	92	29	27	39	38	19	15	1866	1504
Extortion/Blackmail	1	0	1	1	0	0	0	0	3	1
Fraud Offenses	4	1	3	1	4	1	0	0	248	51
Gambling Offenses	0	0	0	0	0	0	0	0	0	0
Homicide Offenses	0	0	0	0	0	0	0	0	5	1
Human Trafficking	0	0	0	0	0	0	0	0	0	0
Kidnapping/Abduction	0	0	0	0	1	0	0	0	15	4
Larceny/Theft Offenses	48	6	61	16	36	4	0	0	1540	463
Motor Vehicle Theft	2	0	0	0	8	1	0	0	127	43
Pornography/Obscene Material	0	0	0	0	0	0	0	0	15	5
Prostitution Offenses	0	0	0	0	0	0	0	0	1	0
Robbery	0	0	0	0	2	0	0	0	49	16
Sex Offenses, Forcible	1	0	0	0	2	0	0	0	98	45
Sex Offenses, Nonforcible	0	0	0	0	0	0	0	0	14	2
Stolen Property Offenses (Receiving, etc.)	7	7	0	0	2	1	0	0	142	109
Weapon Law Violations	1	1	0	0	1	1	1	1	53	44
Total	189	124	142	70	130	60	20	16	5929	2960

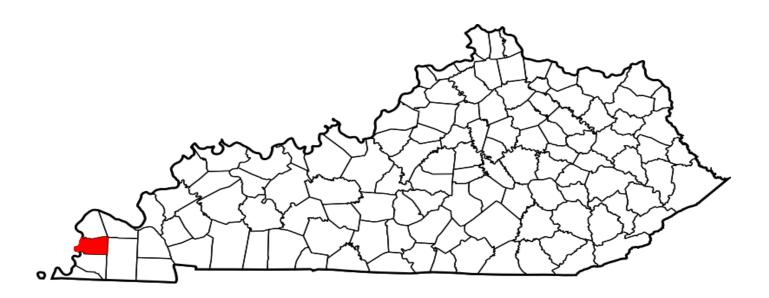
# Carlisle County

### A CRIME IS COMMITTED IN CARLISLE COUNTY APPROXIMATELY EVERY 3 DAYS

#### FULL TIME SWORN LAW ENFORCEMENT EMPLOYEES

Agency	Male	Female	Total
STATE POLICE	41	1	42
CARLISLE COUNTY SHERIFF'S OFFICE	2	0	2
BARDWELL POLICE DEPARTMENT	1	0	1

\*\*Kentucky State Police Troopers may be assigned to multiple counties per post.



County Seat: Bardwell Population: 4,855 Registered Sex Offenders: 21

# CARLISLE COUNTY

Group A Offenses	State	Police	She	eriff	Barc	lwell	All Other	Agencies	То	tal
By Category	Offe	nses	Offe	nses	Offe	nses	Offe	nses	Offe	nses
by calegoly	Reported	Cleared	Reported	Cleared	Reported	Cleared	Reported	Cleared	Reported	Cleared
Animal Cruelty	0	0	0	0	0	0	0	0	0	0
Arson	0	0	0	0	0	0	0	0	0	0
Assault Offenses	21	18	5	4	0	0	0	0	26	22
Bribery	0	0	0	0	0	0	0	0	0	0
Burglary/Breaking and Entering	13	4	8	1	0	0	0	0	21	5
Counterfeiting/Forgery	0	0	1	0	0	0	0	0	1	0
Destruction/Damage/Vandalism Of Property	5	3	3	0	0	0	0	0	8	3
Drug/Narcotic Offenses	18	15	18	14	0	0	0	0	36	29
Extortion/Blackmail	0	0	0	0	0	0	0	0	0	0
Fraud Offenses	1	0	1	0	0	0	0	0	2	0
Gambling Offenses	0	0	0	0	0	0	0	0	0	0
Homicide Offenses	2	2	0	0	0	0	0	0	2	2
Human Trafficking	0	0	0	0	0	0	0	0	0	0
Kidnapping/Abduction	0	0	0	0	0	0	0	0	0	0
Larceny/Theft Offenses	6	3	15	0	0	0	0	0	21	3
Motor Vehicle Theft	0	0	1	0	0	0	0	0	1	0
Pornography/Obscene Material	1	0	0	0	0	0	0	0	1	0
Prostitution Offenses	0	0	0	0	0	0	0	0	0	0
Robbery	1	1	0	0	0	0	0	0	1	1
Sex Offenses, Forcible	3	2	0	0	0	0	0	0	3	2
Sex Offenses, Nonforcible	0	0	0	0	0	0	0	0	0	0
Stolen Property Offenses (Receiving, etc.)	0	0	1	0	0	0	0	0	1	0
Weapon Law Violations	2	2	0	0	0	0	0	0	2	2
Total	73	50	53	19	0	0	0	0	126	69

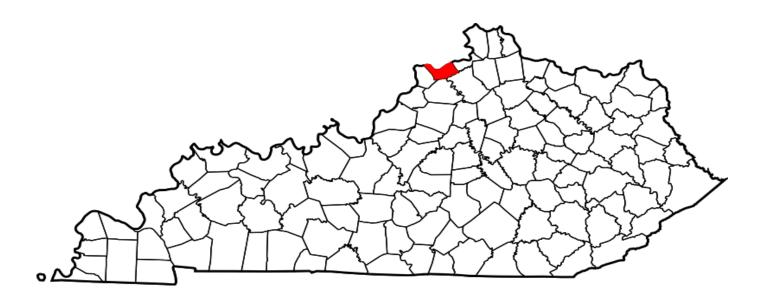
# **Carroll County**

### A CRIME IS COMMITTED IN CARROLL COUNTY APPROXIMATELY EVERY 10 HOURS

#### FULL TIME SWORN LAW ENFORCEMENT EMPLOYEES

Agency	Male	Female	Total
STATE POLICE	35	1	36
CARROLL COUNTY SHERIFF'S OFFICE	7	0	7
CARROLLTON POLICE DEPARTMENT	10	0	10

\*\*Kentucky State Police Troopers may be assigned to multiple counties per post.



County Seat: Carrollton Population: 10,679 Registered Sex Offenders: 104

# CARROLL COUNTY

Group A Offenses	State	Police	She	eriff	Carroll	iton PD	All Other	Agencies	То	otal
By Category	Offe	nses	Offe	nses	Offe	nses	Offe	nses	Offe	nses
by category	Reported	Cleared	Reported	Cleared	Reported	Cleared	Reported	Cleared	Reported	Cleared
Animal Cruelty	0	0	0	0	0	0	0	0	0	0
Arson	0	0	0	0	0	0	0	0	0	0
Assault Offenses	44	40	8	8	60	47	2	2	114	97
Bribery	0	0	0	0	0	0	0	0	0	0
Burglary/Breaking and Entering	14	3	6	3	13	6	0	0	33	12
Counterfeiting/Forgery	1	1	5	4	6	1	0	0	12	6
Destruction/Damage/Vandalism Of Property	7	5	0	0	25	16	0	0	32	21
Drug/Narcotic Offenses	121	95	57	57	291	269	4	4	473	425
Extortion/Blackmail	0	0	0	0	0	0	0	0	0	0
Fraud Offenses	1	0	0	0	12	1	0	0	13	1
Gambling Offenses	0	0	0	0	0	0	0	0	0	0
Homicide Offenses	0	0	0	0	0	0	0	0	0	0
Human Trafficking	0	0	0	0	0	0	0	0	0	0
Kidnapping/Abduction	1	1	1	1	1	0	0	0	3	2
Larceny/Theft Offenses	27	19	6	5	53	24	1	0	87	48
Motor Vehicle Theft	6	4	0	0	9	4	0	0	15	8
Pornography/Obscene Material	3	3	2	2	1	1	0	0	6	6
Prostitution Offenses	0	0	0	0	0	0	0	0	0	0
Robbery	1	1	1	1	1	1	0	0	3	3
Sex Offenses, Forcible	24	19	0	0	0	0	0	0	24	19
Sex Offenses, Nonforcible	0	0	0	0	0	0	0	0	0	0
Stolen Property Offenses (Receiving, etc.)	2	0	1	1	5	4	0	0	8	5
Weapon Law Violations	2	2	3	3	7	6	0	0	12	11
Total	254	193	90	85	484	380	7	6	835	664

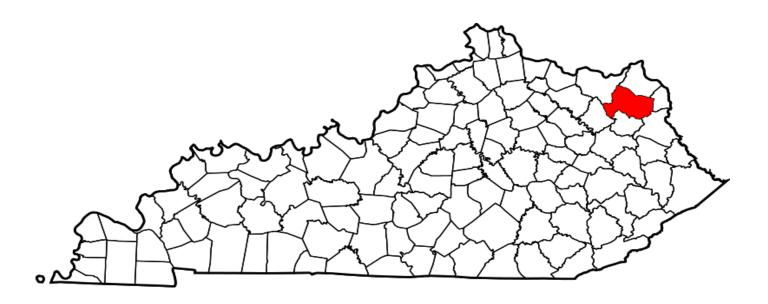
# **Carter County**

### A CRIME IS COMMITTED IN CARTER COUNTY APPROXIMATELY EVERY 15 HOURS

#### FULL TIME SWORN LAW ENFORCEMENT EMPLOYEES

Agency	Male	Female	Total
STATE POLICE	33	0	33
CARTER COUNTY SHERIFF'S OFFICE	6	0	6
GRAYSON POLICE DEPARTMENT	9	1	10
OLIVE HILL POLICE DEPARTMENT	7	0	7

\*\*Kentucky State Police Troopers may be assigned to multiple counties per post.



County Seat: Grayson Population: 27,046 Registered Sex Offenders: 49

# CARTER COUNTY

Group A Offenses	State	Police	She	eriff	Gray	/son	Olive	e Hill	All Other	Agencies	Тс	tal
By Category	Offe	nses	Offe	nses	Offe	nses	Offe	nses	Offe	nses	Offe	nses
by category	Reported	Cleared	Reported	Cleared	Reported	Cleared	Reported	Cleared	Reported	Cleared	Reported	Cleared
Animal Cruelty	1	0	7	0	0	0	0	0	0	0	8	0
Arson	2	0	0	0	0	0	0	0	0	0	2	0
Assault Offenses	39	29	11	8	20	8	2	2	0	0	72	47
Bribery	1	1	0	0	0	0	0	0	0	0	1	1
Burglary/Breaking and Entering	11	4	14	2	11	2	11	2	0	0	47	10
Counterfeiting/Forgery	0	0	1	0	3	0	3	1	0	0	7	1
Destruction/Damage/Vandalism Of Property	6	2	5	0	10	3	5	3	0	0	26	8
Drug/Narcotic Offenses	53	34	21	13	16	8	29	19	71	16	190	90
Extortion/Blackmail	0	0	0	0	0	0	0	0	0	0	0	0
Fraud Offenses	3	2	3	1	6	0	0	0	0	0	12	3
Gambling Offenses	0	0	0	0	0	0	0	0	0	0	0	0
Homicide Offenses	0	0	0	0	0	0	1	0	0	0	1	0
Human Trafficking	0	0	0	0	0	0	0	0	0	0	0	0
Kidnapping/Abduction	2	2	0	0	2	0	0	0	0	0	4	2
Larceny/Theft Offenses	36	13	16	1	94	25	2	1	0	0	148	40
Motor Vehicle Theft	7	2	7	1	7	1	0	0	0	0	21	4
Pornography/Obscene Material	3	3	0	0	0	0	0	0	0	0	3	3
Prostitution Offenses	0	0	0	0	0	0	0	0	0	0	0	0
Robbery	2	1	4	1	2	0	0	0	0	0	8	2
Sex Offenses, Forcible	19	15	0	0	0	0	0	0	0	0	19	15
Sex Offenses, Nonforcible	2	1	0	0	0	0	0	0	0	0	2	1
Stolen Property Offenses (Receiving, etc.)	3	3	1	0	3	1	1	0	0	0	8	4
Weapon Law Violations	1	1	3	1	0	0	1	0	0	0	5	2
Total	191	113	93	28	174	48	55	28	71	16	584	233

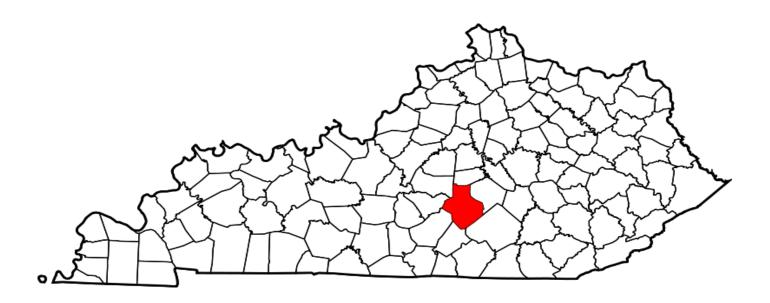
# **Casey County**

### A CRIME IS COMMITTED IN CASEY COUNTY APPROXIMATELY EVERY 28 HOURS

#### FULL TIME SWORN LAW ENFORCEMENT EMPLOYEES

Agency	Male	Female	Total
STATE POLICE	30	0	30
CASEY COUNTY SHERIFF'S OFFICE	6	0	6
LIBERTY POLICE DEPARTMENT	5	0	5

\*\*Kentucky State Police Troopers may be assigned to multiple counties per post.



County Seat: Liberty Population: 15,815 Registered Sex Offenders: 71

# CASEY COUNTY

Group A Offenses	State	Police	She	eriff	Lib	erty	All Other	Agencies	То	tal
By Category	Offe	nses	Offe	nses	Offe	nses	Offe	nses	Offe	nses
by category	Reported	Cleared	Reported	Cleared	Reported	Cleared	Reported	Cleared	Reported	Cleared
Animal Cruelty	0	0	0	0	0	0	0	0	0	0
Arson	2	0	0	0	0	0	0	0	2	0
Assault Offenses	20	18	5	1	3	3	0	0	28	22
Bribery	0	0	0	0	0	0	0	0	0	0
Burglary/Breaking and Entering	11	3	20	2	6	2	0	0	37	7
Counterfeiting/Forgery	0	0	1	0	1	0	0	0	2	0
Destruction/Damage/Vandalism Of Property	13	7	5	3	2	0	0	0	20	10
Drug/Narcotic Offenses	31	15	79	11	48	39	0	0	158	65
Extortion/Blackmail	0	0	0	0	0	0	0	0	0	0
Fraud Offenses	2	2	0	0	0	0	0	0	2	2
Gambling Offenses	0	0	0	0	0	0	0	0	0	0
Homicide Offenses	0	0	0	0	0	0	0	0	0	0
Human Trafficking	0	0	0	0	0	0	0	0	0	0
Kidnapping/Abduction	0	0	0	0	0	0	0	0	0	0
Larceny/Theft Offenses	4	0	17	0	5	1	0	0	26	1
Motor Vehicle Theft	0	0	10	0	1	1	0	0	11	1
Pornography/Obscene Material	2	0	0	0	0	0	0	0	2	0
Prostitution Offenses	0	0	0	0	0	0	0	0	0	0
Robbery	0	0	0	0	0	0	0	0	0	0
Sex Offenses, Forcible	3	2	0	0	0	0	0	0	3	2
Sex Offenses, Nonforcible	0	0	0	0	0	0	0	0	0	0
Stolen Property Offenses (Receiving, etc.)	1	1	4	3	0	0	0	0	5	4
Weapon Law Violations	2	2	9	3	1	1	0	0	12	6
Total	91	50	150	23	67	47	0	0	308	120

# **Christian County**

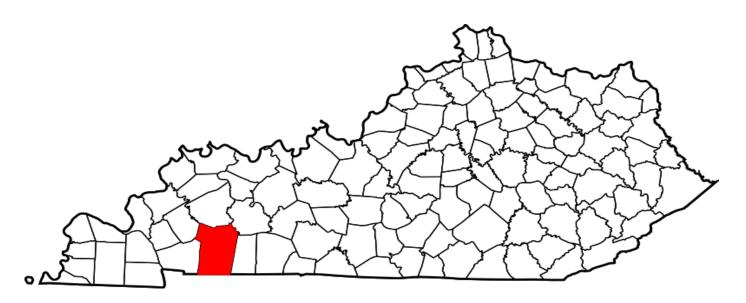
### A CRIME IS COMMITTED IN CHRISTIAN COUNTY APPROXIMATELY EVERY 60 MINUTES

#### FULL TIME SWORN LAW ENFORCEMENT EMPLOYEES

Agency	Male	Female	Total
STATE POLICE	40	0	40
CHRISTIAN COUNTY SHERIFF'S OFFICE	28	1	29
HOPKINSVILLE POLICE DEPARTMENT	70	6	76
**PENNYRILE NARCOTICS DRUG TASK FORCE	6	1	7
OAK GROVE POLICE DEPARTMENT	12	2	14
PEMBROKE POLICE DEPARTMENT	1	0	1

\*\*Kentucky State Police Troopers may be assigned to multiple counties per post.

\*\*Task Forces cover multiple counties.



County Seat: Hopkinsville Population: 72,351 Registered Sex Offenders: 250

# CHRISTIAN COUNTY

Group A Offenses	State	Police	She	eriff	Pennyrile	Narc. TF	Oak	Grove	Hopkins	sville PD
By Category	Offe	nses	Offe	nses	Offe	nses	Offe	nses	Offe	nses
by category	Reported	Cleared	Reported	Cleared	Reported	Cleared	Reported	Cleared	Reported	Cleared
Animal Cruelty	0	0	4	3	0	0	3	2	105	82
Arson	1	0	4	1	0	0	0	0	1	1
Assault Offenses	18	8	156	83	0	0	156	93	412	295
Bribery	2	2	0	0	0	0	0	0	2	2
Burglary/Breaking and Entering	5	0	119	18	0	0	81	5	211	71
Counterfeiting/Forgery	1	0	101	98	0	0	26	3	75	22
Destruction/Damage/Vandalism Of Property	2	0	78	10	0	0	89	13	283	96
Drug/Narcotic Offenses	29	24	92	92	66	12	122	120	667	643
Extortion/Blackmail	0	0	0	0	0	0	1	0	1	1
Fraud Offenses	286	283	30	0	0	0	42	1	83	31
Gambling Offenses	0	0	0	0	0	0	0	0	2	2
Homicide Offenses	1	1	2	1	0	0	1	0	6	5
Human Trafficking	2	1	0	0	0	0	0	0	0	0
Kidnapping/Abduction	0	0	5	3	0	0	3	3	20	15
Larceny/Theft Offenses	10	4	214	41	0	0	288	115	772	313
Motor Vehicle Theft	2	1	41	9	0	0	27	8	58	31
Pornography/Obscene Material	5	0	52	52	0	0	8	0	4	3
Prostitution Offenses	2	2	0	0	0	0	0	0	0	0
Robbery	1	1	6	2	0	0	11	3	48	31
Sex Offenses, Forcible	14	7	17	6	0	0	17	2	39	15
Sex Offenses, Nonforcible	2	0	1	0	0	0	1	1	9	6
Stolen Property Offenses (Receiving, etc.)	5	3	10	4	0	0	18	8	30	27
Weapon Law Violations	13	13	14	13	0	0	13	11	45	45
Total	401	350	946	436	66	12	907	388	2873	1737

### CHRISTIAN COUNTY

Group A Offenses	Pembr	oke PD	All Other	Agencies		-		-	То	tal
By Category	Offe	nses	Offe	nses	Offe	nses	Offe	nses	Offe	nses
By Calegory	Reported	Cleared	Reported	Cleared	Reported	Cleared	Reported	Cleared	Reported	Cleared
Animal Cruelty	1	0	0	0					113	87
Arson	0	0	0	0					6	2
Assault Offenses	1	0	0	0					743	479
Bribery	0	0	0	0					4	4
Burglary/Breaking and Entering	3	0	0	0					419	94
Counterfeiting/Forgery	0	0	0	0					203	123
Destruction/Damage/Vandalism Of Property	2	0	0	0					454	119
Drug/Narcotic Offenses	1	0	0	0					977	891
Extortion/Blackmail	0	0	0	0					2	1
Fraud Offenses	1	0	0	0					442	315
Gambling Offenses	0	0	0	0					2	2
Homicide Offenses	0	0	0	0					10	7
Human Trafficking	0	0	0	0					2	1
Kidnapping/Abduction	0	0	0	0					28	21
Larceny/Theft Offenses	8	1	0	0					1292	474
Motor Vehicle Theft	0	0	0	0					128	49
Pornography/Obscene Material	0	0	0	0					69	55
Prostitution Offenses	0	0	0	0					2	2
Robbery	0	0	0	0					66	37
Sex Offenses, Forcible	0	0	0	0					87	30
Sex Offenses, Nonforcible	0	0	0	0					13	7
Stolen Property Offenses (Receiving, etc.)	0	0	0	0					63	42
Weapon Law Violations	0	0	0	0					85	82
Total	17	1	0	0	0	0	0	0	5210	2924

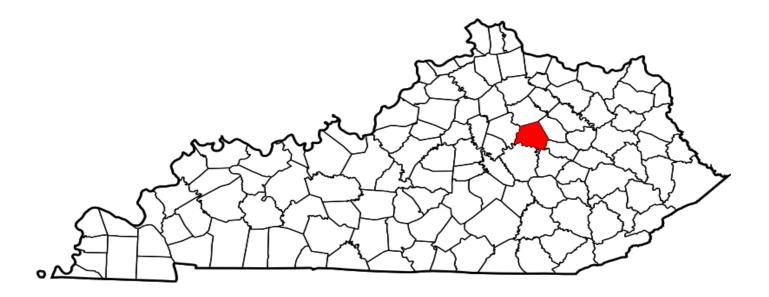
# **Clark County**

### A CRIME IS COMMITTED IN CLARK COUNTY APPROXIMATELY EVERY 3 HOURS

#### FULL TIME SWORN LAW ENFORCEMENT EMPLOYEES

Agency	Male	Female	Total
STATE POLICE	38	1	39
CLARK COUNTY SHERIFF'S OFFICE	12	1	13
WINCHESTER POLICE DEPARTMENT	31	0	31
CLARK CO. SCHOOL LAW ENFORCEMENT	4	0	4

\*\*Kentucky State Police Troopers may be assigned to multiple counties per post.



County Seat: Winchester Population: 35,819 Registered Sex Offenders: 125

# CLARK COUNTY

Group A Offenses	State	Police	She	eriff	Winche	ester PD	Clark Co. S	School Enf.	All Other	Agencies	То	tal
By Category	Offe	nses	Offe	nses	Offe	nses	Offe	nses	Offe	nses	Offe	nses
By Calegory	Reported	Cleared	Reported	Cleared	Reported	Cleared	Reported	Cleared	Reported	Cleared	Reported	Cleared
Animal Cruelty	0	0	0	0	0	0	0	0	0	0	0	0
Arson	0	0	0	0	0	0	0	0	0	0	0	0
Assault Offenses	0	0	36	28	368	1	8	1	0	0	412	30
Bribery	0	0	0	0	1	0	0	0	0	0	1	0
Burglary/Breaking and Entering	2	0	99	5	153	1	1	0	0	0	255	6
Counterfeiting/Forgery	0	0	24	0	42	2	0	0	0	0	66	2
Destruction/Damage/Vandalism Of Property	0	0	27	7	249	0	2	0	0	0	278	7
Drug/Narcotic Offenses	37	10	59	56	332	0	7	5	0	0	435	71
Extortion/Blackmail	0	0	0	0	0	0	0	0	0	0	0	0
Fraud Offenses	0	0	13	1	72	2	0	0	0	0	85	3
Gambling Offenses	0	0	0	0	0	0	0	0	0	0	0	0
Homicide Offenses	0	0	0	0	3	0	0	0	0	0	3	0
Human Trafficking	0	0	0	0	0	0	0	0	0	0	0	0
Kidnapping/Abduction	1	1	2	1	12	0	0	0	0	0	15	2
Larceny/Theft Offenses	2	0	109	5	854	3	4	0	0	0	969	8
Motor Vehicle Theft	2	0	18	2	50	0	0	0	0	0	70	2
Pornography/Obscene Material	3	2	0	0	3	0	0	0	0	0	6	2
Prostitution Offenses	0	0	0	0	1	0	0	0	0	0	1	0
Robbery	0	0	1	1	21	1	0	0	0	0	22	2
Sex Offenses, Forcible	2	1	18	17	23	0	0	0	0	0	43	18
Sex Offenses, Nonforcible	0	0	3	2	0	0	0	0	0	0	3	2
Stolen Property Offenses (Receiving, etc.)	0	0	5	2	7	0	0	0	0	0	12	2
Weapon Law Violations	1	0	2	2	12	0	3	1	0	0	18	3
Total	50	14	416	129	2203	10	25	7	0	0	2694	160

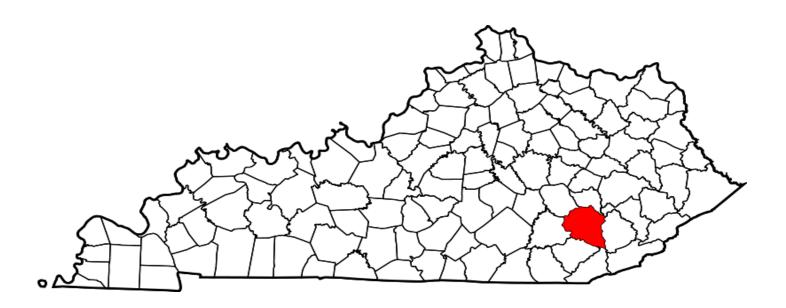
# Clay County

### A CRIME IS COMMITTED IN CLAY COUNTY APPROXIMATELY EVERY 12 HOURS

### FULL TIME SWORN LAW ENFORCEMENT EMPLOYEES

Agency	Male	Female	Total
STATE POLICE	52	3	55
CLAY COUNTY SHERIFF'S OFFICE	16	0	16
MANCHESTER POLICE DEPARTMENT	13	0	13

\*\*Kentucky State Police Troopers may be assigned to multiple counties per post.



County Seat: Manchester Population: 20,766 Registered Sex Offenders: 71

# CLAY COUNTY

Group A Offenses	State	Police	She	eriff	Manc	hester	All Other	Agencies	То	otal
By Category	Offe	nses	Offe	nses	Offe	nses	Offe	nses	Offe	nses
by category	Reported	Cleared	Reported	Cleared	Reported	Cleared	Reported	Cleared	Reported	Cleared
Animal Cruelty	0	0	0	0	0	0	0	0	0	0
Arson	0	0	2	0	1	0	0	0	3	0
Assault Offenses	40	33	26	14	15	9	0	0	81	56
Bribery	3	2	1	0	0	0	0	0	4	2
Burglary/Breaking and Entering	20	7	35	2	13	8	0	0	68	17
Counterfeiting/Forgery	5	5	3	0	5	0	0	0	13	5
Destruction/Damage/Vandalism Of Property	4	2	29	3	11	7	0	0	44	12
Drug/Narcotic Offenses	78	45	89	39	69	46	0	0	236	130
Extortion/Blackmail	0	0	0	0	0	0	0	0	0	0
Fraud Offenses	15	3	1	0	2	2	0	0	18	5
Gambling Offenses	0	0	0	0	0	0	0	0	0	0
Homicide Offenses	4	4	1	1	0	0	0	0	5	5
Human Trafficking	0	0	0	0	0	0	0	0	0	0
Kidnapping/Abduction	1	1	1	0	0	0	0	0	2	1
Larceny/Theft Offenses	9	3	72	2	29	16	0	0	110	21
Motor Vehicle Theft	9	1	30	0	7	4	0	0	46	5
Pornography/Obscene Material	0	0	0	0	0	0	0	0	0	0
Prostitution Offenses	0	0	0	0	0	0	0	0	0	0
Robbery	0	0	1	0	1	1	0	0	2	1
Sex Offenses, Forcible	6	3	0	0	1	1	0	0	7	4
Sex Offenses, Nonforcible	2	1	0	0	0	0	0	0	2	1
Stolen Property Offenses (Receiving, etc.)	18	10	7	1	3	2	0	0	28	13
Weapon Law Violations	17	14	8	3	13	9	0	0	38	26
Total	231	134	306	65	170	105	0	0	707	304

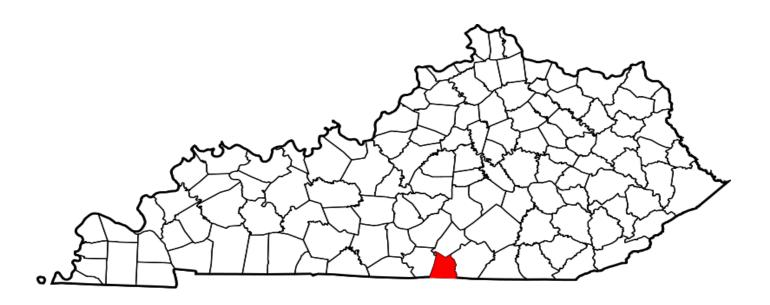
# **Clinton County**

### A CRIME IS COMMITTED IN CLINTON COUNTY APPROXIMATELY EVERY 1.5 DAYS

#### FULL TIME SWORN LAW ENFORCEMENT EMPLOYEES

Agency	Male	Female	Total
STATE POLICE	30	0	30
CLINTON COUNTY SHERIFF'S OFFICE	5	0	5
ALBANY POLICE DEPARTMENT	7	0	7

\*\*Kentucky State Police Troopers may be assigned to multiple counties per post.



County Seat: Albany Population: 10,177 Registered Sex Offenders: 24

# CLINTON COUNTY

Group A Offenses	State	Police	She	eriff	Alb	any	All Other	Agencies	То	otal
By Category	Offe	nses	Offe	nses	Offe	nses	Offe	nses	Offe	nses
By Calegoly	Reported	Cleared	Reported	Cleared	Reported	Cleared	Reported	Cleared	Reported	Cleared
Animal Cruelty	0	0	0	0	0	0	0	0	0	0
Arson	2	0	0	0	0	0	0	0	2	0
Assault Offenses	1	1	7	4	4	4	0	0	12	9
Bribery	0	0	0	0	0	0	0	0	0	0
Burglary/Breaking and Entering	0	0	6	2	0	0	2	0	8	2
Counterfeiting/Forgery	3	1	0	0	2	0	0	0	5	1
Destruction/Damage/Vandalism Of Property	0	0	1	0	1	1	0	0	2	1
Drug/Narcotic Offenses	44	12	42	7	1	1	0	0	87	20
Extortion/Blackmail	0	0	0	0	0	0	0	0	0	0
Fraud Offenses	2	1	0	0	0	0	0	0	2	1
Gambling Offenses	0	0	0	0	0	0	0	0	0	0
Homicide Offenses	1	1	1	0	0	0	0	0	2	1
Human Trafficking	0	0	0	0	0	0	0	0	0	0
Kidnapping/Abduction	1	0	0	0	0	0	0	0	1	0
Larceny/Theft Offenses	1	0	10	1	5	1	0	0	16	2
Motor Vehicle Theft	1	0	12	0	2	0	0	0	15	0
Pornography/Obscene Material	4	0	0	0	0	0	0	0	4	0
Prostitution Offenses	0	0	0	0	0	0	0	0	0	0
Robbery	0	0	2	0	1	0	0	0	3	0
Sex Offenses, Forcible	6	4	8	0	0	0	0	0	14	4
Sex Offenses, Nonforcible	0	0	1	0	0	0	0	0	1	0
Stolen Property Offenses (Receiving, etc.)	1	0	3	0	1	0	0	0	5	0
Weapon Law Violations	3	3	5	1	0	0	0	0	8	4
Total	70	23	98	15	17	7	2	0	187	45

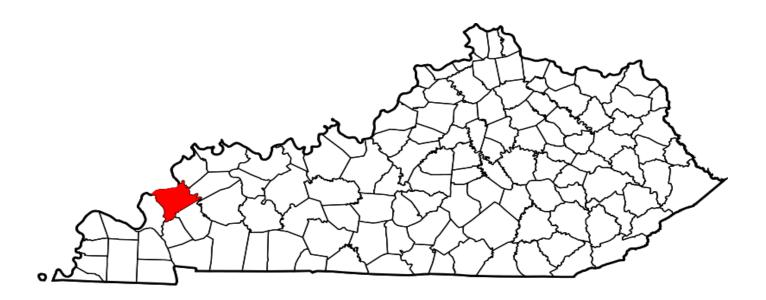
### **Crittenden County**

### A CRIME IS COMMITTED IN CRITTENDEN COUNTY APPROXIMATELY EVERY 22 HOURS

#### FULL TIME SWORN LAW ENFORCEMENT EMPLOYEES

Agency	Male	Female	Total
STATE POLICE	40	0	40
CRITTENDEN COUNTY SHERIFF'S OFFICE	4	0	4
MARION POLICE DEPARTMENT	6	0	6

\*\*Kentucky State Police Troopers may be assigned to multiple counties per post.



County Seat: Marion Population: 9,188 Registered Sex Offenders: 68

### CRITTENDEN COUNTY

Group A Offenses	State	Police	She	eriff	Marion	Police	All Other	Agencies	То	tal
By Category	Offe	nses	Offe	nses	Offe	nses	Offe	nses	Offe	nses
by category	Reported	Cleared	Reported	Cleared	Reported	Cleared	Reported	Cleared	Reported	Cleared
Animal Cruelty	0	0	0	0	3	2	0	0	3	2
Arson	0	0	0	0	0	0	0	0	0	0
Assault Offenses	9	8	6	5	52	36	0	0	67	49
Bribery	0	0	0	0	0	0	0	0	0	0
Burglary/Breaking and Entering	3	0	4	0	31	5	0	0	38	5
Counterfeiting/Forgery	2	0	0	0	6	2	0	0	8	2
Destruction/Damage/Vandalism Of Property	5	2	1	0	20	10	0	0	26	12
Drug/Narcotic Offenses	26	17	11	11	107	98	9	7	153	133
Extortion/Blackmail	1	0	0	0	0	0	0	0	1	0
Fraud Offenses	2	0	1	1	7	2	0	0	10	3
Gambling Offenses	0	0	0	0	0	0	0	0	0	0
Homicide Offenses	0	0	0	0	0	0	0	0	0	0
Human Trafficking	0	0	0	0	0	0	0	0	0	0
Kidnapping/Abduction	0	0	0	0	1	1	0	0	1	1
Larceny/Theft Offenses	3	0	17	8	43	20	1	0	64	28
Motor Vehicle Theft	1	1	2	1	6	3	0	0	9	5
Pornography/Obscene Material	0	0	0	0	0	0	0	0	0	0
Prostitution Offenses	0	0	0	0	0	0	0	0	0	0
Robbery	0	0	0	0	2	0	0	0	2	0
Sex Offenses, Forcible	5	3	0	0	4	2	0	0	9	5
Sex Offenses, Nonforcible	0	0	0	0	0	0	0	0	0	0
Stolen Property Offenses (Receiving, etc.)	0	0	0	0	3	1	0	0	3	1
Weapon Law Violations	1	1	0	0	2	2	0	0	3	3
Total	58	32	42	26	287	184	10	7	397	249

# **Cumberland County**

### A CRIME IS COMMITTED IN CUMBERLAND COUNTY APPROXIMATELY EVERY 2.5 DAYS

#### FULL TIME SWORN LAW ENFORCEMENT EMPLOYEES

Agency	Male	Female	Total
STATE POLICE	30	0	30
CUMBERLAND COUNTY SHERIFF'S OFFICE	4	0	4
BURKESVILLE POLICE DEPARTMENT	6	0	6

\*\*Kentucky State Police Troopers may be assigned to multiple counties per post.



County Seat: Burkesville Population: 6,738 Registered Sex Offenders: 20

### CUMBERLAND COUNTY

Group A Offenses	State	Police	She	eriff	Burke	esville	All Other	Agencies	То	otal
By Category	Offe	nses	Offe	nses	Offe	nses	Offe	nses	Offe	nses
by category	Reported	Cleared	Reported	Cleared	Reported	Cleared	Reported	Cleared	Reported	Cleared
Animal Cruelty	0	0	0	0	0	0	0	0	0	0
Arson	0	0	0	0	0	0	0	0	0	0
Assault Offenses	7	7	2	0	2	2	0	0	11	9
Bribery	0	0	0	0	0	0	0	0	0	0
Burglary/Breaking and Entering	0	0	3	1	1	0	0	0	4	1
Counterfeiting/Forgery	0	0	0	0	0	0	0	0	0	0
Destruction/Damage/Vandalism Of Property	3	3	1	0	4	2	0	0	8	5
Drug/Narcotic Offenses	41	2	18	7	33	33	0	0	92	42
Extortion/Blackmail	0	0	0	0	0	0	0	0	0	0
Fraud Offenses	1	0	0	0	0	0	0	0	1	0
Gambling Offenses	0	0	0	0	0	0	0	0	0	0
Homicide Offenses	1	1	0	0	0	0	0	0	1	1
Human Trafficking	0	0	0	0	0	0	0	0	0	0
Kidnapping/Abduction	0	0	0	0	0	0	0	0	0	0
Larceny/Theft Offenses	4	1	6	0	6	1	1	0	17	2
Motor Vehicle Theft	2	0	3	1	0	0	0	0	5	1
Pornography/Obscene Material	0	0	0	0	0	0	0	0	0	0
Prostitution Offenses	0	0	0	0	0	0	0	0	0	0
Robbery	0	0	0	0	0	0	0	0	0	0
Sex Offenses, Forcible	0	0	0	0	0	0	0	0	0	0
Sex Offenses, Nonforcible	0	0	0	0	0	0	0	0	0	0
Stolen Property Offenses (Receiving, etc.)	3	2	0	0	1	1	0	0	4	3
Weapon Law Violations	3	3	3	2	1	1	0	0	7	6
Total	65	19	36	11	48	40	0	0	150	70

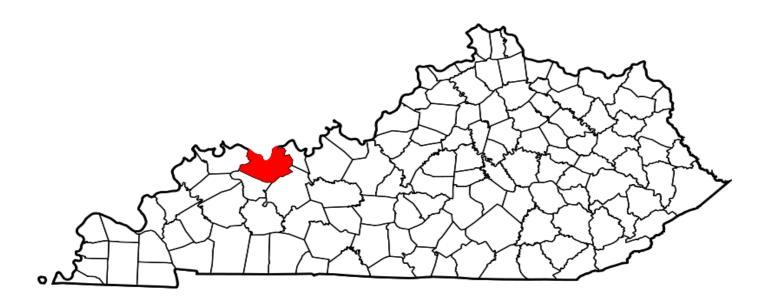
# **Daviess County**

### A CRIME IS COMMITTED IN DAVIESS COUNTY APPROXIMATELY EVERY 60 MINUTES

#### FULL TIME SWORN LAW ENFORCEMENT EMPLOYEES

Agency	Male	Female	Total
STATE POLICE	51	0	51
DAVIESS COUNTY SHERIFF'S OFFICE	35	2	37
OWENSBORO POLICE DEPARTMENT	86	4	90

\*\*Kentucky State Police Troopers may be assigned to multiple counties per post.



County Seat: Owensboro Population: 99,674 Registered Sex Offenders: 426

# DAVIESS COUNTY

Group A Offenses	State	Police	She	eriff	Owen	sboro	All Other	Agencies	То	tal
By Category	Offe	nses	Offe	nses	Offe	nses	Offe	nses	Offe	nses
by category	Reported	Cleared	Reported	Cleared	Reported	Cleared	Reported	Cleared	Reported	Cleared
Animal Cruelty	0	0	0	0	1	0	0	0	1	0
Arson	1	0	2	0	18	14	0	0	21	14
Assault Offenses	32	27	216	152	1090	640	1	0	1339	819
Bribery	0	0	0	0	5	5	0	0	5	5
Burglary/Breaking and Entering	13	3	116	22	516	206	0	0	645	231
Counterfeiting/Forgery	1	0	21	17	46	34	0	0	68	51
Destruction/Damage/Vandalism Of Property	19	7	131	26	772	176	0	0	922	209
Drug/Narcotic Offenses	41	39	487	463	1361	1320	0	0	1889	1822
Extortion/Blackmail	0	0	0	0	1	0	0	0	1	0
Fraud Offenses	16	11	58	10	86	53	0	0	160	74
Gambling Offenses	0	0	0	0	0	0	0	0	0	0
Homicide Offenses	2	1	2	1	1	1	0	0	5	3
Human Trafficking	0	0	0	0	0	0	0	0	0	0
Kidnapping/Abduction	1	1	7	5	16	11	0	0	24	17
Larceny/Theft Offenses	77	10	330	81	2248	883	0	0	2655	974
Motor Vehicle Theft	8	3	34	9	260	117	0	0	302	129
Pornography/Obscene Material	1	0	2	2	25	25	0	0	28	27
Prostitution Offenses	0	0	0	0	1	1	0	0	1	1
Robbery	2	1	2	1	56	36	0	0	60	38
Sex Offenses, Forcible	12	7	27	14	94	75	0	0	133	96
Sex Offenses, Nonforcible	0	0	1	0	5	3	0	0	6	3
Stolen Property Offenses (Receiving, etc.)	4	2	13	10	19	19	0	0	36	31
Weapon Law Violations	2	2	20	19	69	68	0	0	91	89
Total	232	114	1469	832	6690	3687	1	0	8392	4633

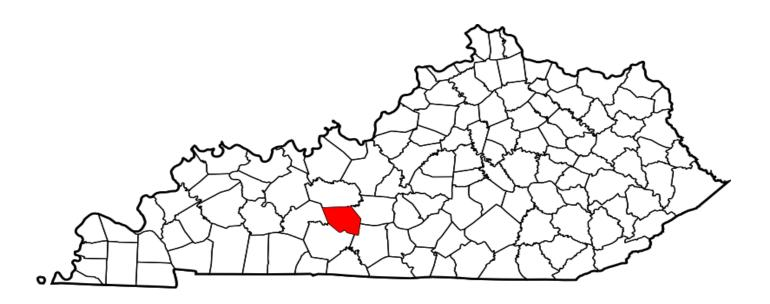
### **Edmonson County**

### A CRIME IS COMMITTED IN EDMONSON COUNTY APPROXIMATELY EVERY 24 HOURS

#### FULL TIME SWORN LAW ENFORCEMENT EMPLOYEES

Agency	Male	Female	Total
STATE POLICE	67	4	71
EDMONSON COUNTY SHERIFF'S OFFICE	5	0	5
BROWNSVILLE POLICE DEPARTMENT	3	0	3

\*\*Kentucky State Police Troopers may be assigned to multiple counties per post.



County Seat: Brownsville Population: 12,114 Registered Sex Offenders: 23

# EDMONSON COUNTY

Group A Offenses	State	Police	She	eriff	Brow	nsville	All Other	Agencies	То	otal
By Category	Offe	nses	Offe	nses	Offe	nses	Offe	nses	Offe	nses
By Calegoly	Reported	Cleared	Reported	Cleared	Reported	Cleared	Reported	Cleared	Reported	Cleared
Animal Cruelty	1	1	1	1	0	0	0	0	2	2
Arson	2	1	3	3	0	0	0	0	5	4
Assault Offenses	18	11	21	12	1	1	0	0	40	24
Bribery	0	0	1	1	0	0	0	0	1	1
Burglary/Breaking and Entering	7	1	13	5	1	1	0	0	21	7
Counterfeiting/Forgery	0	0	7	0	0	0	0	0	7	0
Destruction/Damage/Vandalism Of Property	6	2	3	2	0	0	0	0	9	4
Drug/Narcotic Offenses	4	2	51	51	3	3	3	3	61	59
Extortion/Blackmail	0	0	0	0	0	0	0	0	0	0
Fraud Offenses	0	0	12	2	0	0	0	0	12	2
Gambling Offenses	0	0	0	0	0	0	0	0	0	0
Homicide Offenses	0	0	0	0	0	0	0	0	0	0
Human Trafficking	0	0	0	0	0	0	0	0	0	0
Kidnapping/Abduction	2	0	0	0	0	0	0	0	2	0
Larceny/Theft Offenses	5	3	17	2	4	2	0	0	26	7
Motor Vehicle Theft	0	0	2	0	2	0	0	0	4	0
Pornography/Obscene Material	0	0	0	0	0	0	0	0	0	0
Prostitution Offenses	0	0	0	0	0	0	0	0	0	0
Robbery	0	0	0	0	0	0	0	0	0	0
Sex Offenses, Forcible	94	1	3	3	0	0	0	0	97	4
Sex Offenses, Nonforcible	25	0	0	0	0	0	0	0	25	0
Stolen Property Offenses (Receiving, etc.)	1	0	4	1	0	0	0	0	5	1
Weapon Law Violations	1	1	11	9	1	1	0	0	13	11
Total	166	23	149	92	12	8	3	3	330	126

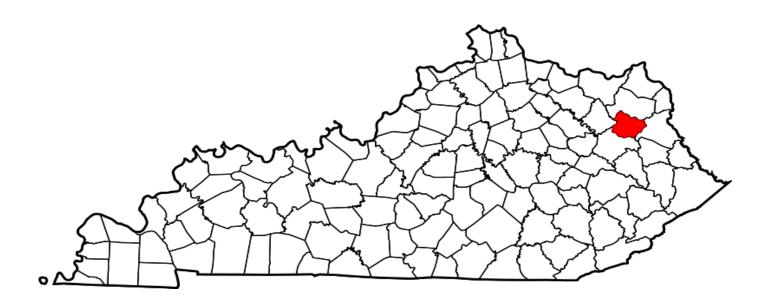
# Elliott County

### A CRIME IS COMMITTED IN ELLIOTT COUNTY APPROXIMATELY EVERY 2.5 DAYS

#### FULL TIME SWORN LAW ENFORCEMENT EMPLOYEES

Agency	Male	Female	Total
STATE POLICE	58	3	61
ELLIOTT COUNTY SHERIFF'S OFFICE	1	0	1

\*\*Kentucky State Police Troopers may be assigned to multiple counties per post.



County Seat: Sandy Hook Population: 7,588 Registered Sex Offenders: 210

# ELLIOTT COUNTY

Group A Offenses	State	Police	She	eriff	All Other	Agencies		-	То	otal
By Category	Offe	nses	Offe	nses	Offe	nses	Offe	nses	Offe	nses
by category	Reported	Cleared	Reported	Cleared	Reported	Cleared	Reported	Cleared	Reported	Cleared
Animal Cruelty	1	1	0	0	15	15			16	16
Arson	1	0	0	0	0	0			1	0
Assault Offenses	28	23	0	0	0	0			28	23
Bribery	0	0	0	0	0	0			0	0
Burglary/Breaking and Entering	18	3	0	0	0	0			18	3
Counterfeiting/Forgery	0	0	0	0	0	0			0	0
Destruction/Damage/Vandalism Of Property	6	3	0	0	0	0			6	3
Drug/Narcotic Offenses	36	19	0	0	0	0			36	19
Extortion/Blackmail	0	0	0	0	0	0			0	0
Fraud Offenses	3	1	0	0	0	0			3	1
Gambling Offenses	0	0	0	0	0	0			0	0
Homicide Offenses	1	1	0	0	0	0			1	1
Human Trafficking	0	0	0	0	0	0			0	0
Kidnapping/Abduction	1	0	0	0	0	0			1	0
Larceny/Theft Offenses	10	0	0	0	0	0			10	0
Motor Vehicle Theft	5	0	0	0	0	0			5	0
Pornography/Obscene Material	0	0	0	0	0	0			0	0
Prostitution Offenses	0	0	0	0	0	0			0	0
Robbery	1	0	0	0	0	0			1	0
Sex Offenses, Forcible	3	0	0	0	0	0			3	0
Sex Offenses, Nonforcible	0	0	0	0	0	0			0	0
Stolen Property Offenses (Receiving, etc.)	1	0	0	0	0	0			1	0
Weapon Law Violations	2	1	0	0	0	0			2	1
Total	117	52	0	0	15	15	0	0	132	67

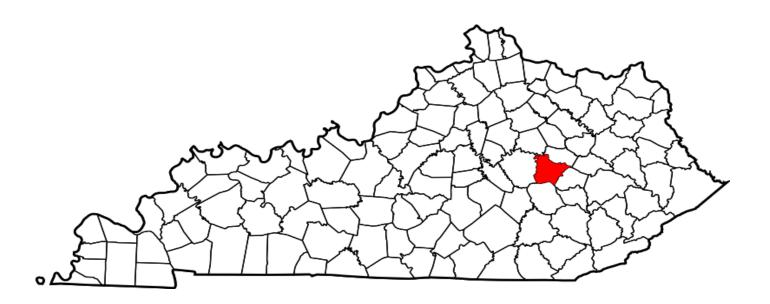
# Estill County

### A CRIME IS COMMITTED IN ESTILL COUNTY APPROXIMATELY EVERY 19 HOURS

#### FULL TIME SWORN LAW ENFORCEMENT EMPLOYEES

Agency	Male	Female	Total
STATE POLICE	38	1	39
ESTILL COUNTY SHERIFF'S OFFICE	4	0	4
IRVINE POLICE DEPARTMENT	5	0	5
RAVENNA POLICE DEPARTMENT	2	0	2

\*\*Kentucky State Police Troopers may be assigned to multiple counties per post.



County Seat: Irvine Population: 14,307 Registered Sex Offenders: 31

# ESTILL COUNTY

Group A Offenses	State	Police	She	eriff	Irv	ine	Rave	enna	All Other	Agencies	То	tal
By Category	Offe	nses	Offe	nses	Offe	nses	Offe	nses	Offe	nses	Offe	nses
By Calegory	Reported	Cleared	Reported	Cleared	Reported	Cleared	Reported	Cleared	Reported	Cleared	Reported	Cleared
Animal Cruelty	1	1	0	0	0	0	1	0	0	0	2	1
Arson	0	0	0	0	0	0	0	0	0	0	0	0
Assault Offenses	76	73	7	6	13	12	10	8	0	0	106	99
Bribery	0	0	0	0	0	0	0	0	0	0	0	0
Burglary/Breaking and Entering	33	8	5	0	1	0	0	0	0	0	39	8
Counterfeiting/Forgery	20	19	21	17	0	0	0	0	0	0	41	36
Destruction/Damage/Vandalism Of Property	15	7	1	0	3	2	9	0	0	0	28	9
Drug/Narcotic Offenses	110	81	11	10	15	15	2	2	0	0	138	108
Extortion/Blackmail	0	0	0	0	0	0	0	0	0	0	0	0
Fraud Offenses	5	5	0	0	1	0	0	0	0	0	6	5
Gambling Offenses	0	0	0	0	0	0	0	0	0	0	0	0
Homicide Offenses	0	0	0	0	0	0	0	0	0	0	0	0
Human Trafficking	0	0	0	0	0	0	0	0	0	0	0	0
Kidnapping/Abduction	2	2	0	0	0	0	0	0	0	0	2	2
Larceny/Theft Offenses	26	6	16	0	2	0	7	0	0	0	51	6
Motor Vehicle Theft	9	4	2	0	0	0	1	0	0	0	12	4
Pornography/Obscene Material	0	0	0	0	0	0	2	0	0	0	2	0
Prostitution Offenses	0	0	0	0	0	0	0	0	0	0	0	0
Robbery	1	0	1	0	0	0	0	0	0	0	2	0
Sex Offenses, Forcible	12	7	0	0	0	0	0	0	0	0	12	7
Sex Offenses, Nonforcible	1	0	0	0	0	0	0	0	0	0	1	0
Stolen Property Offenses (Receiving, etc.)	2	1	1	0	0	0	0	0	0	0	3	1
Weapon Law Violations	7	7	1	0	1	1	0	0	0	0	9	8
Total	320	221	66	33	36	30	32	10	0	0	454	294

### Fayette County

### A CRIME IS COMMITTED IN FAYETTE COUNTY APPROXIMATELY EVERY 15 MINUTES

#### FULL TIME SWORN LAW ENFORCEMENT EMPLOYEES

Agency	Male	Female	Total
STATE POLICE	247	14	261
FAYETTE COUNTY SHERIFF'S OFFICE	45	9	54
LEXINGTON POLICE DEPARTMENT	497	42	539
UK POLICE DEPARTMENT	48	7	55
FAYETTE CO. SCHOOLS	24	5	29
BLUEGRASS AIRPORT	20	0	20
KY HORSE PARK	7	2	9

\*\*Kentucky State Police Troopers may be assigned to multiple counties per post.



County Seat: Lexington Population: 318,449 Registered Sex Offenders: 566

# FAYETTE COUNTY

Group A Offenses	State	Police	She	eriff	Lexing	ton PD	UK Poli	ce Dept.	Fayette Co	o. Schools
By Category	Offe	nses	Offe	nses	Offe	nses	Offe	nses	Offe	nses
by category	Reported	Cleared	Reported	Cleared	Reported	Cleared	Reported	Cleared	Reported	Cleared
Animal Cruelty	0	0	0	0	18	15	0	0	0	0
Arson	0	0	0	0	39	8	1	0	3	0
Assault Offenses	6	3	0	0	4012	2810	162	69	145	56
Bribery	0	0	0	0	6	1	0	0	0	0
Burglary/Breaking and Entering	0	0	0	0	2487	486	23	2	3	0
Counterfeiting/Forgery	4	3	0	0	947	704	3	0	3	0
Destruction/Damage/Vandalism Of Property	0	0	0	0	4642	932	167	20	30	5
Drug/Narcotic Offenses	82	41	0	0	3140	3046	341	242	130	103
Extortion/Blackmail	0	0	0	0	12	4	0	0	0	0
Fraud Offenses	8	1	0	0	1429	581	33	2	0	0
Gambling Offenses	0	0	0	0	0	0	0	0	0	0
Homicide Offenses	0	0	0	0	28	21	0	0	0	0
Human Trafficking	0	0	0	0	21	16	0	0	0	0
Kidnapping/Abduction	0	0	0	0	118	82	0	0	0	0
Larceny/Theft Offenses	6	0	0	0	11006	3644	533	36	107	13
Motor Vehicle Theft	3	0	0	0	1316	454	31	3	2	0
Pornography/Obscene Material	38	38	0	0	88	51	0	0	2	1
Prostitution Offenses	0	0	0	0	82	80	0	0	0	0
Robbery	0	0	0	0	602	160	8	4	3	1
Sex Offenses, Forcible	7	2	0	0	562	316	12	6	9	2
Sex Offenses, Nonforcible	0	0	0	0	28	19	0	0	0	0
Stolen Property Offenses (Receiving, etc.)	6	5	0	0	448	379	25	21	3	1
Weapon Law Violations	4	4	0	0	270	257	3	3	11	9
Total	164	97	0	0	31301	14066	1342	408	451	191

# FAYETTE COUNTY

Group A Offenses	Bluegras	s Airport	KY Hor	se Park	All Other	Agencies	Transy	/Ivania	То	tal
By Category	Offe	nses	Offe	nses	Offe	nses	Offe	nses	Offe	nses
by category	Reported	Cleared	Reported	Cleared	Reported	Cleared	Reported	Cleared	Reported	Cleared
Animal Cruelty	0	0	0	0	0	0	0	0	18	15
Arson	0	0	0	0	0	0	0	0	43	8
Assault Offenses	0	0	0	0	1	1	0	0	4326	2939
Bribery	0	0	0	0	0	0	0	0	6	1
Burglary/Breaking and Entering	0	0	0	0	0	0	0	0	2513	488
Counterfeiting/Forgery	0	0	0	0	1	1	0	0	958	708
Destruction/Damage/Vandalism Of Property	1	0	0	0	0	0	0	0	4840	957
Drug/Narcotic Offenses	0	0	0	0	5	3	0	0	3698	3435
Extortion/Blackmail	0	0	0	0	0	0	0	0	12	4
Fraud Offenses	0	0	1	1	9	3	0	0	1480	588
Gambling Offenses	0	0	0	0	0	0	0	0	0	0
Homicide Offenses	0	0	0	0	0	0	0	0	28	21
Human Trafficking	0	0	0	0	0	0	0	0	21	16
Kidnapping/Abduction	0	0	0	0	0	0	0	0	118	82
Larceny/Theft Offenses	6	0	31	5	0	0	2	0	11691	3698
Motor Vehicle Theft	0	0	2	2	0	0	0	0	1354	459
Pornography/Obscene Material	0	0	0	0	101	101	0	0	229	191
Prostitution Offenses	0	0	0	0	0	0	0	0	82	80
Robbery	0	0	0	0	0	0	0	0	613	165
Sex Offenses, Forcible	0	0	0	0	0	0	0	0	590	326
Sex Offenses, Nonforcible	0	0	0	0	0	0	0	0	28	19
Stolen Property Offenses (Receiving, etc.)	2	0	0	0	0	0	0	0	484	406
Weapon Law Violations	0	0	0	0	0	0	0	0	288	273
Total	9	0	34	8	117	109	2	0	33420	14879

# Fleming County

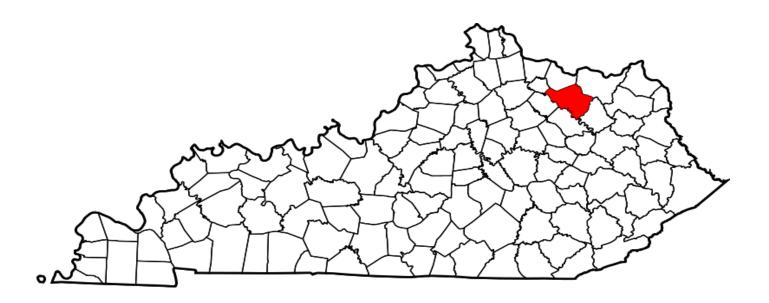
## A CRIME IS COMMITTED IN FLEMING COUNTY APPROXIMATELY EVERY 24 HOURS

#### FULL TIME SWORN LAW ENFORCEMENT EMPLOYEES

Agency	Male	Female	Total
STATE POLICE	58	3	61
FLEMING COUNTY SHERIFF'S OFFICE	5	1	6
FLEMINGSBURG POLICE DEPARTMENT	7	0	7

\*\*Kentucky State Police Troopers may be assigned to multiple counties per post.

.



County Seat: Flemingsburg Population: 14,507 Registered Sex Offenders: 38

# FLEMING COUNTY

Group A Offenses	State	Police	She	eriff	Flemin	gsburg	All Other	Agencies	То	otal
By Category	Offe	nses	Offe	nses	Offe	nses	Offe	nses	Offe	nses
by category	Reported	Cleared	Reported	Cleared	Reported	Cleared	Reported	Cleared	Reported	Cleared
Animal Cruelty	0	0	1	1	0	0	0	0	1	1
Arson	0	0	0	0	0	0	0	0	0	0
Assault Offenses	12	11	21	7	27	27	0	0	60	45
Bribery	0	0	0	0	0	0	0	0	0	0
Burglary/Breaking and Entering	2	0	12	2	16	4	0	0	30	6
Counterfeiting/Forgery	3	0	0	0	3	0	0	0	6	0
Destruction/Damage/Vandalism Of Property	1	1	3	0	21	6	0	0	25	7
Drug/Narcotic Offenses	26	19	47	31	75	67	0	0	148	117
Extortion/Blackmail	0	0	0	0	0	0	0	0	0	0
Fraud Offenses	2	0	0	0	1	1	0	0	3	1
Gambling Offenses	0	0	0	0	0	0	0	0	0	0
Homicide Offenses	0	0	0	0	0	0	0	0	0	0
Human Trafficking	0	0	0	0	0	0	0	0	0	0
Kidnapping/Abduction	0	0	3	0	0	0	0	0	3	0
Larceny/Theft Offenses	3	3	9	1	31	12	0	0	43	16
Motor Vehicle Theft	0	0	4	0	4	3	0	0	8	3
Pornography/Obscene Material	2	1	0	0	0	0	0	0	2	1
Prostitution Offenses	0	0	0	0	0	0	0	0	0	0
Robbery	0	0	0	0	0	0	0	0	0	0
Sex Offenses, Forcible	21	3	0	0	0	0	0	0	21	3
Sex Offenses, Nonforcible	2	0	0	0	1	0	0	0	3	0
Stolen Property Offenses (Receiving, etc.)	1	1	0	0	1	1	0	0	2	2
Weapon Law Violations	1	0	6	3	2	2	0	0	9	5
Total	76	39	106	45	182	123	0	0	364	207

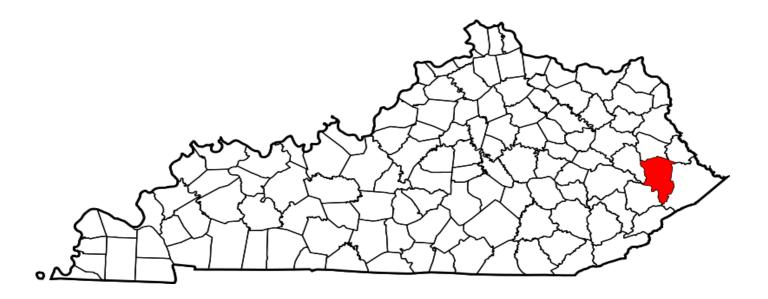
# Floyd County

## A CRIME IS COMMITTED IN FLOYD COUNTY APPROXIMATELY EVERY 6 HOURS

#### FULL TIME SWORN LAW ENFORCEMENT EMPLOYEES

Agency	Male	Female	Total
STATE POLICE	73	1	74
FLOYD COUNTY SHERIFF'S OFFICE	14	2	16
MARTIN POLICE DEPARTMENT	3	0	3
PRESTONSBURG POLICE DEPARTMENT	13	0	13
WAYLAND POLICE DEPARTMENT	1	0	1

\*\*Kentucky State Police Troopers may be assigned to multiple counties per post.



County Seat: Prestonsburg Population: 37,110 Registered Sex Offenders: 132

# FLOYD COUNTY

Group A Offenses	State	Police	She	eriff	Ма	rtin	Presto	nsburg	Way	land	All Other	Agencies	То	tal
By Category	Offe	nses	Offe	nses	Offe	nses								
by ballegoly	Reported	Cleared	Reported	Cleared	Reported	Cleared								
Animal Cruelty	1	1	4	4	1	1	1	0	0	0	0	0	7	6
Arson	1	0	0	0	0	0	1	0	0	0	0	0	2	0
Assault Offenses	130	91	17	14	10	10	38	9	0	0	3	1	198	125
Bribery	1	0	0	0	0	0	0	0	0	0	0	0	1	0
Burglary/Breaking and Entering	51	9	18	0	0	0	21	5	0	0	0	0	90	14
Counterfeiting/Forgery	1	0	13	0	0	0	7	1	0	0	0	0	21	1
Destruction/Damage/Vandalism Of Property	8	4	7	2	3	3	12	6	0	0	0	0	30	15
Drug/Narcotic Offenses	212	95	153	73	8	7	167	45	0	0	20	10	560	230
Extortion/Blackmail	0	0	0	0	0	0	0	0	0	0	0	0	0	0
Fraud Offenses	14	8	17	2	0	0	29	1	0	0	0	0	60	11
Gambling Offenses	0	0	0	0	0	0	0	0	0	0	0	0	0	0
Homicide Offenses	2	2	0	0	0	0	0	0	0	0	0	0	2	2
Human Trafficking	0	0	0	0	0	0	0	0	0	0	0	0	0	0
Kidnapping/Abduction	2	2	0	0	0	0	5	3	0	0	0	0	7	5
Larceny/Theft Offenses	51	21	45	13	6	4	46	6	3	3	0	0	151	47
Motor Vehicle Theft	21	3	10	0	1	1	6	2	0	0	0	0	38	6
Pornography/Obscene Material	78	1	0	0	0	0	2	2	0	0	0	0	80	3
Prostitution Offenses	0	0	0	0	0	0	0	0	0	0	0	0	0	0
Robbery	3	2	1	0	0	0	1	0	0	0	0	0	5	2
Sex Offenses, Forcible	29	14	1	0	0	0	0	0	0	0	0	0	30	14
Sex Offenses, Nonforcible	2	0	0	0	0	0	0	0	0	0	0	0	2	0
Stolen Property Offenses (Receiving, etc.)	5	2	3	1	0	0	2	0	0	0	1	0	11	3
Weapon Law Violations	7	3	2	2	0	0	3	0	0	0	0	0	12	5
Total	619	258	291	111	29	26	341	80	3	3	24	11	1307	489

## Franklin County

### A CRIME IS COMMITTED IN FRANKLIN COUNTY APPROXIMATELY EVERY 2 HOURS

### FULL TIME SWORN LAW ENFORCEMENT EMPLOYEES

Agency	Male	Female	Total
STATE POLICE	247	14	261
FRANKLIN COUNTY SHERIFF'S DEPARTMENT	25	1	26
OFFICE OF THE ATTORNEY GENERAL	37	4	41
FRANKFORT POLICE DEPARTMENT	51	5	56
FISH & WILDLIFE	123	1	124
DEPARTMENT OF INSURANCE FRAUD	9	1	10
ABC ENFORCEMENT FRANKFORT OFFICE	33	2	35
KENTUCKY STATE UNIVERSITY	7	0	7

\*\*Kentucky State Police Troopers may be assigned to multiple counties per post.

\*\*Department of Insurance Fraud performs duties across the state. Data shown here are specific to Franklin county only.



County Seat: Frankfort Population: 50,560 Registered Sex Offenders: 116

## FRANKLIN COUNTY

Group A Offenses	State	Police	She	eriff	Frank	ort PD	KSU Pol	ice Dept.	Office Att	orny Gen.
By Category	Offe	nses	Offe	nses	Offe	nses	Offe	nses	Offe	nses
By Category	Reported	Cleared	Reported	Cleared	Reported	Cleared	Reported	Cleared	Reported	Cleared
Animal Cruelty	0	0	1	0	6	2	0	0	0	0
Arson	9	3	0	0	4	2	0	0	0	0
Assault Offenses	38	34	100	21	801	313	2	0	0	0
Bribery	0	0	0	0	0	0	0	0	0	0
Burglary/Breaking and Entering	12	0	72	4	270	29	2	0	0	0
Counterfeiting/Forgery	67	0	64	4	127	57	0	0	0	0
Destruction/Damage/Vandalism Of Property	7	1	59	1	358	38	1	1	0	0
Drug/Narcotic Offenses	81	43	162	112	535	443	6	6	0	0
Extortion/Blackmail	0	0	0	0	0	0	0	0	0	0
Fraud Offenses	59	1	44	4	97	22	0	0	153	115
Gambling Offenses	0	0	0	0	0	0	0	0	0	0
Homicide Offenses	0	0	3	1	4	3	0	0	0	0
Human Trafficking	0	0	0	0	0	0	0	0	2	0
Kidnapping/Abduction	2	2	1	0	22	9	0	0	0	0
Larceny/Theft Offenses	44	4	202	4	887	180	12	1	0	0
Motor Vehicle Theft	9	5	22	4	95	15	0	0	0	0
Pornography/Obscene Material	22	21	2	1	3	1	0	0	2	0
Prostitution Offenses	0	0	0	0	0	0	0	0	0	0
Robbery	0	0	5	0	36	17	0	0	0	0
Sex Offenses, Forcible	7	7	9	2	55	25	0	0	0	0
Sex Offenses, Nonforcible	2	2	0	0	0	0	0	0	0	0
Stolen Property Offenses (Receiving, etc.)	5	1	14	5	32	28	0	0	0	0
Weapon Law Violations	5	3	20	11	34	30	0	0	0	0
Total	369	127	780	174	3366	1214	23	8	157	115

# FRANKLIN COUNTY

Group A Offenses	Fish &	Wildlife	Dept. In	surance	ABC Fr	ankfort	All Other	Agencies	То	tal
By Category	Offe	nses	Offe	nses	Offe	nses	Offe	nses	Offe	nses
by Category	Reported	Cleared	Reported	Cleared	Reported	Cleared	Reported	Cleared	Reported	Cleared
Animal Cruelty	0	0	0	0	0	0	0	0	7	2
Arson	0	0	0	0	0	0	0	0	13	5
Assault Offenses	0	0	0	0	0	0	0	0	941	368
Bribery	0	0	0	0	0	0	0	0	0	0
Burglary/Breaking and Entering	0	0	0	0	0	0	0	0	356	33
Counterfeiting/Forgery	0	0	0	0	0	0	0	0	258	61
Destruction/Damage/Vandalism Of Property	0	0	0	0	0	0	0	0	425	41
Drug/Narcotic Offenses	0	0	0	0	0	0	0	0	784	604
Extortion/Blackmail	0	0	0	0	0	0	0	0	0	0
Fraud Offenses	0	0	2	1	0	0	0	0	355	143
Gambling Offenses	0	0	0	0	0	0	0	0	0	0
Homicide Offenses	0	0	0	0	0	0	0	0	7	4
Human Trafficking	0	0	0	0	0	0	0	0	2	0
Kidnapping/Abduction	0	0	0	0	0	0	0	0	25	11
Larceny/Theft Offenses	0	0	0	0	0	0	0	0	1145	189
Motor Vehicle Theft	0	0	0	0	0	0	0	0	126	24
Pornography/Obscene Material	0	0	0	0	0	0	0	0	29	23
Prostitution Offenses	0	0	0	0	0	0	0	0	0	0
Robbery	0	0	0	0	0	0	0	0	41	17
Sex Offenses, Forcible	0	0	0	0	0	0	0	0	71	34
Sex Offenses, Nonforcible	0	0	0	0	0	0	0	0	2	2
Stolen Property Offenses (Receiving, etc.)	0	0	0	0	0	0	0	0	51	34
Weapon Law Violations	0	0	0	0	0	0	0	0	59	44
Total	0	0	2	1	0	0	0	0	4697	1639

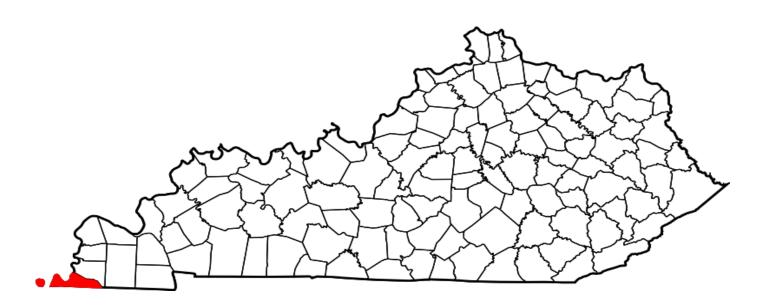
# **Fulton County**

## A CRIME IS COMMITTED IN FULTON COUNTY APPROXIMATELY EVERY 16 HOURS

#### FULL TIME SWORN LAW ENFORCEMENT EMPLOYEES

Agency	Male	Female	Total
STATE POLICE	41	1	42
FULTON COUNTY SHERIFF'S OFFICE	9	1	10
FULTON POLICE DEPARTMENT	7	1	8

\*\*Kentucky State Police Troopers may be assigned to multiple counties per post.



County Seat: Hickman Population: 6,179 Registered Sex Offenders: 117

# FULTON COUNTY

Group A Offenses	State	Police	She	eriff	Ful	ton	All Other	Agencies	То	otal
By Category	Offe	nses	Offe	nses	Offe	nses	Offe	nses	Offe	nses
by category	Reported	Cleared	Reported	Cleared	Reported	Cleared	Reported	Cleared	Reported	Cleared
Animal Cruelty	0	0	1	1	1	0	0	0	2	1
Arson	0	0	0	0	0	0	0	0	0	0
Assault Offenses	32	31	35	25	39	38	20	0	126	94
Bribery	0	0	0	0	1	1	0	0	1	1
Burglary/Breaking and Entering	1	0	6	1	20	4	6	1	33	6
Counterfeiting/Forgery	0	0	0	0	20	20	0	0	20	20
Destruction/Damage/Vandalism Of Property	2	1	11	5	33	13	7	0	53	19
Drug/Narcotic Offenses	27	22	30	24	77	77	0	0	134	123
Extortion/Blackmail	0	0	0	0	0	0	0	0	0	0
Fraud Offenses	4	4	1	0	43	10	2	0	50	14
Gambling Offenses	0	0	0	0	0	0	0	0	0	0
Homicide Offenses	1	1	0	0	0	0	0	0	1	1
Human Trafficking	0	0	0	0	0	0	0	0	0	0
Kidnapping/Abduction	0	0	0	0	1	1	0	0	1	1
Larceny/Theft Offenses	0	0	13	5	71	41	9	1	93	47
Motor Vehicle Theft	0	0	0	0	5	3	1	0	6	3
Pornography/Obscene Material	0	0	0	0	1	1	0	0	1	1
Prostitution Offenses	0	0	0	0	0	0	0	0	0	0
Robbery	0	0	0	0	0	0	0	0	0	0
Sex Offenses, Forcible	2	0	0	0	9	8	0	0	11	8
Sex Offenses, Nonforcible	0	0	0	0	1	1	0	0	1	1
Stolen Property Offenses (Receiving, etc.)	1	1	2	0	0	0	0	0	3	1
Weapon Law Violations	0	0	3	2	3	3	2	0	8	5
Total	70	60	102	63	325	221	47	2	544	346

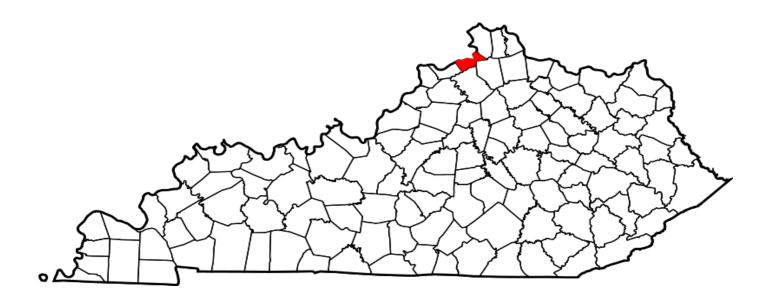
# Gallatin County

## A CRIME IS COMMITTED IN GALLATIN COUNTY APPROXIMATELY EVERY 1.5 DAYS

### FULL TIME SWORN LAW ENFORCEMENT EMPLOYEES

Agency	Male	Female	Total
STATE POLICE	35	1	36
GALLATIN COUNTY SHERIFF'S OFFICE	9	0	9
WARSAW POLICE DEPARTMENT	3	0	3

\*\*Kentucky State Police Troopers may be assigned to multiple counties per post.



County Seat: Warsaw Population: 8,609 Registered Sex Offenders: 42

# GALLATIN COUNTY

Group A Offenses	State	Police	She	eriff	War	saw	All Other	Agencies	То	tal
By Category	Offe	nses	Offe	nses	Offe	nses	Offe	nses	Offe	nses
by category	Reported	Cleared	Reported	Cleared	Reported	Cleared	Reported	Cleared	Reported	Cleared
Animal Cruelty	0	0	0	0	0	0	0	0	0	0
Arson	0	0	1	0	0	0	0	0	1	0
Assault Offenses	13	11	12	6	11	6	0	0	36	23
Bribery	0	0	0	0	0	0	0	0	0	0
Burglary/Breaking and Entering	2	0	12	1	9	3	0	0	23	4
Counterfeiting/Forgery	0	0	3	0	0	0	0	0	3	0
Destruction/Damage/Vandalism Of Property	3	3	34	2	9	3	0	0	46	8
Drug/Narcotic Offenses	31	31	8	3	7	7	0	0	46	41
Extortion/Blackmail	0	0	0	0	0	0	0	0	0	0
Fraud Offenses	2	1	1	0	0	0	0	0	3	1
Gambling Offenses	0	0	0	0	0	0	0	0	0	0
Homicide Offenses	1	1	0	0	0	0	0	0	1	1
Human Trafficking	0	0	0	0	0	0	0	0	0	0
Kidnapping/Abduction	0	0	0	0	0	0	0	0	0	0
Larceny/Theft Offenses	5	1	32	2	12	4	0	0	49	7
Motor Vehicle Theft	1	0	5	1	1	0	0	0	7	1
Pornography/Obscene Material	2	2	0	0	0	0	0	0	2	2
Prostitution Offenses	0	0	0	0	0	0	0	0	0	0
Robbery	0	0	0	0	0	0	0	0	0	0
Sex Offenses, Forcible	13	8	0	0	0	0	0	0	13	8
Sex Offenses, Nonforcible	1	0	1	0	0	0	0	0	2	0
Stolen Property Offenses (Receiving, etc.)	2	1	1	1	3	1	0	0	6	3
Weapon Law Violations	0	0	2	1	0	0	0	0	2	1
Total	76	59	112	17	52	24	0	0	240	100

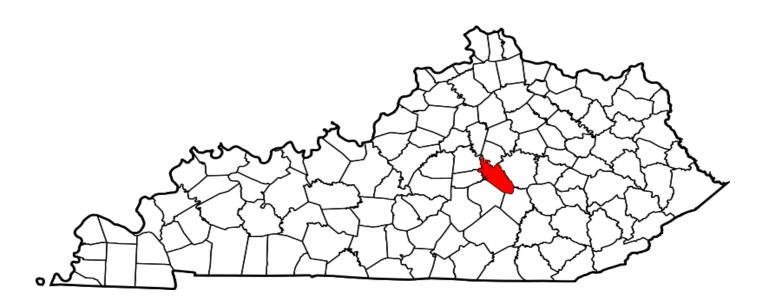
# **Garrard County**

### A CRIME IS COMMITTED IN GARRARD COUNTY APPROXIMATELY EVERY 11 HOURS

#### FULL TIME SWORN LAW ENFORCEMENT EMPLOYEES

Agency	Male	Female	Total
STATE POLICE	38	1	39
GARRARD COUNTY SHERIFF'S OFFICE	1	0	1
GARRARD COUNTY POLICE DEPARTMENT	8	0	8
LANCASTER POLICE DEPARTMENT	8	1	9

\*\*Kentucky State Police Troopers may be assigned to multiple counties per post.



County Seat: Lancaster Population: 17,292 Registered Sex Offenders: 53

# GARRARD COUNTY

Group A Offenses	State	Police	She	eriff	Garrard C	Co. Police	Lanc	aster	All Other	Agencies	То	tal
By Category	Offe	nses	Offe	nses	Offe	nses	Offe	nses	Offe	nses	Offe	nses
by category	Reported	Cleared	Reported	Cleared	Reported	Cleared	Reported	Cleared	Reported	Cleared	Reported	Cleared
Animal Cruelty	0	0	0	0	0	0	0	0	0	0	0	0
Arson	1	0	0	0	0	0	0	0	0	0	1	0
Assault Offenses	19	18	12	8	0	0	61	34	0	0	92	60
Bribery	0	0	0	0	0	0	0	0	0	0	0	0
Burglary/Breaking and Entering	4	0	11	0	0	0	27	4	0	0	42	4
Counterfeiting/Forgery	0	0	0	0	1	0	4	1	0	0	5	1
Destruction/Damage/Vandalism Of Property	7	3	3	1	0	0	31	11	0	0	41	15
Drug/Narcotic Offenses	19	11	62	33	1	0	174	163	0	0	256	207
Extortion/Blackmail	0	0	0	0	0	0	0	0	0	0	0	0
Fraud Offenses	2	2	19	0	0	0	6	2	1	0	28	4
Gambling Offenses	0	0	0	0	0	0	0	0	0	0	0	0
Homicide Offenses	0	0	1	0	0	0	0	0	0	0	1	0
Human Trafficking	0	0	0	0	0	0	0	0	0	0	0	0
Kidnapping/Abduction	0	0	2	2	0	0	1	1	0	0	3	3
Larceny/Theft Offenses	8	2	22	1	1	0	103	13	1	1	135	17
Motor Vehicle Theft	1	0	5	1	1	0	4	1	0	0	11	2
Pornography/Obscene Material	0	0	0	0	0	0	0	0	101	101	101	101
Prostitution Offenses	0	0	0	0	0	0	0	0	0	0	0	0
Robbery	1	1	0	0	0	0	2	0	0	0	3	1
Sex Offenses, Forcible	15	10	0	0	0	0	2	0	0	0	17	10
Sex Offenses, Nonforcible	1	0	0	0	0	0	0	0	0	0	1	0
Stolen Property Offenses (Receiving, etc.)	2	0	1	0	0	0	7	7	0	0	10	7
Weapon Law Violations	1	1	3	2	0	0	56	55	0	0	60	58
Total	81	48	141	48	4	0	478	292	103	102	807	490

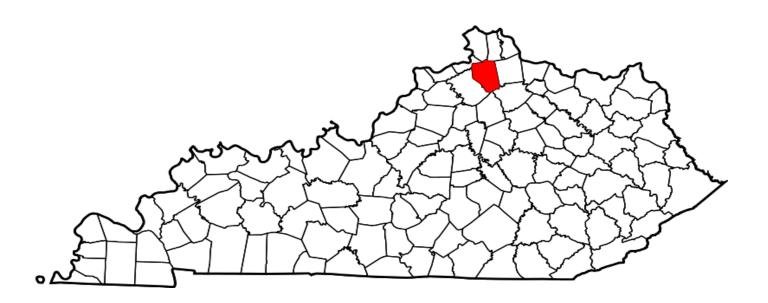
# **Grant County**

## A CRIME IS COMMITTED IN GRANT COUNTY APPROXIMATELY EVERY 7 HOURS

### FULL TIME SWORN LAW ENFORCEMENT EMPLOYEES

Agency	Male	Female	Total
STATE POLICE	34	0	34
GRANT COUNTY SHERIFF'S OFFICE	13	0	13
DRY RIDGE POLICE DEPARTMENT	5	0	5
WILLIAMSTOWN POLICE DEPARTMENT	6	0	6

\*\*Kentucky State Police Troopers may be assigned to multiple counties per post.



County Seat: Williamstown Population: 24,923 Registered Sex Offenders: 140

# GRANT COUNTY

Group A Offenses	State	Police	She	eriff	Dry Rie	dge PD	Willian	nstown	All Other	Agencies	То	tal
By Category	Offe	nses	Offe	nses	Offe	nses	Offe	nses	Offe	nses	Offe	nses
by category	Reported	Cleared	Reported	Cleared	Reported	Cleared	Reported	Cleared	Reported	Cleared	Reported	Cleared
Animal Cruelty	0	0	0	0	0	0	0	0	0	0	0	0
Arson	0	0	0	0	1	1	0	0	0	0	1	1
Assault Offenses	81	65	54	35	13	2	21	6	0	0	169	108
Bribery	0	0	0	0	0	0	0	0	0	0	0	0
Burglary/Breaking and Entering	30	2	29	5	3	0	10	1	0	0	72	8
Counterfeiting/Forgery	7	5	27	0	2	0	2	0	0	0	38	5
Destruction/Damage/Vandalism Of Property	29	11	20	7	7	2	14	0	1	0	71	20
Drug/Narcotic Offenses	219	204	120	114	103	96	20	13	2	2	464	429
Extortion/Blackmail	0	0	0	0	0	0	0	0	0	0	0	0
Fraud Offenses	9	3	23	2	3	1	1	1	1	0	37	7
Gambling Offenses	0	0	0	0	0	0	0	0	0	0	0	0
Homicide Offenses	0	0	0	0	0	0	0	0	0	0	0	0
Human Trafficking	0	0	0	0	0	0	0	0	0	0	0	0
Kidnapping/Abduction	0	0	3	2	0	0	0	0	0	0	3	2
Larceny/Theft Offenses	57	17	87	23	77	31	36	6	1	0	258	77
Motor Vehicle Theft	10	2	9	2	3	0	3	0	0	0	25	4
Pornography/Obscene Material	3	0	9	8	0	0	0	0	0	0	12	8
Prostitution Offenses	0	0	0	0	0	0	0	0	0	0	0	0
Robbery	1	1	1	0	2	0	1	0	0	0	5	1
Sex Offenses, Forcible	18	10	3	3	1	0	0	0	0	0	22	13
Sex Offenses, Nonforcible	0	0	0	0	0	0	0	0	0	0	0	0
Stolen Property Offenses (Receiving, etc.)	6	4	14	9	4	2	2	1	0	0	26	16
Weapon Law Violations	4	3	1	1	1	1	0	0	0	0	6	5
Total	474	327	400	211	220	136	110	28	5	2	1209	704

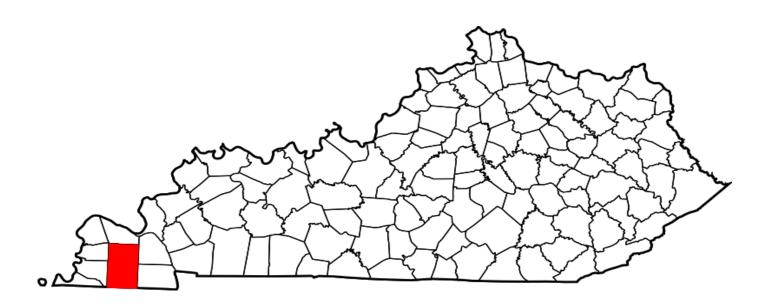
## **Graves County**

### A CRIME IS COMMITTED IN GRAVES COUNTY APPROXIMATELY EVERY 3 HOURS

#### FULL TIME SWORN LAW ENFORCEMENT EMPLOYEES

Agency	Male	Female	Total
STATE POLICE	41	1	42
GRAVES COUNTY SHERIFF'S OFFICE	16	0	16
MAYFIELD POLICE DEPARTMENT	19	1	20

\*\*Kentucky State Police Troopers may be assigned to multiple counties per post.



County Seat: Mayfield Population: 37,182 Registered Sex Offenders: 114

# GRAVES COUNTY

Group A Offenses	State	Police	She	eriff	Мау	field	All Other	Agencies	Тс	tal
By Category	Offe	nses	Offe	nses	Offe	nses	Offe	nses	Offe	nses
By Calegory	Reported	Cleared	Reported	Cleared	Reported	Cleared	Reported	Cleared	Reported	Cleared
Animal Cruelty	0	0	7	2	3	0	0	0	10	2
Arson	1	0	1	1	3	0	0	0	5	1
Assault Offenses	65	57	258	179	188	121	0	0	511	357
Bribery	0	0	3	3	1	0	0	0	4	3
Burglary/Breaking and Entering	19	3	103	23	84	23	0	0	206	49
Counterfeiting/Forgery	2	2	30	7	46	7	0	0	78	16
Destruction/Damage/Vandalism Of Property	18	9	106	25	69	32	0	0	193	66
Drug/Narcotic Offenses	118	110	450	404	324	308	0	0	892	822
Extortion/Blackmail	0	0	0	0	0	0	0	0	0	0
Fraud Offenses	20	13	61	18	21	6	1	0	103	37
Gambling Offenses	0	0	0	0	0	0	0	0	0	0
Homicide Offenses	0	0	2	2	0	0	0	0	2	2
Human Trafficking	0	0	0	0	0	0	0	0	0	0
Kidnapping/Abduction	0	0	7	6	9	7	0	0	16	13
Larceny/Theft Offenses	37	13	193	37	268	97	0	0	498	147
Motor Vehicle Theft	8	5	23	4	21	5	0	0	52	14
Pornography/Obscene Material	12	7	0	0	79	77	0	0	91	84
Prostitution Offenses	0	0	0	0	0	0	0	0	0	0
Robbery	1	1	2	2	10	4	0	0	13	7
Sex Offenses, Forcible	18	18	46	11	11	3	0	0	75	32
Sex Offenses, Nonforcible	1	0	4	0	0	0	0	0	5	0
Stolen Property Offenses (Receiving, etc.)	8	5	31	24	12	7	0	0	51	36
Weapon Law Violations	18	18	32	30	31	30	0	0	81	78
Total	346	261	1359	778	1180	727	1	0	2886	1766

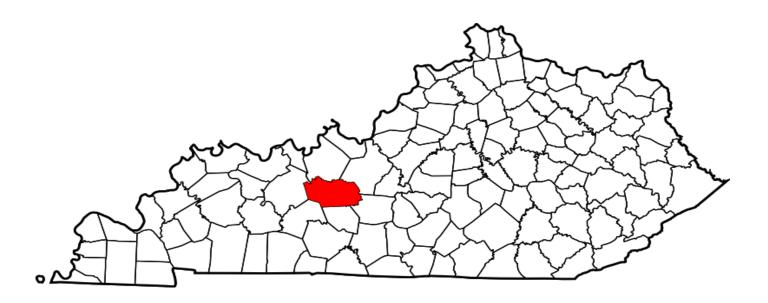
# **Grayson County**

## A CRIME IS COMMITTED IN GRAYSON COUNTY APPROXIMATELY EVERY 10 HOURS

#### FULL TIME SWORN LAW ENFORCEMENT EMPLOYEES

Agency	Male	Female	Total
STATE POLICE	65	0	65
GRAYSON COUNTY SHERIFF'S OFFICE	8	0	8
CLARKSON POLICE DEPARTMENT	2	0	2
LEITCHFIELD POLICE DEPARTMENT	18	0	18

\*\*Kentucky State Police Troopers may be assigned to multiple counties per post.



County Seat: Leitchfield Population: 26,184 Registered Sex Offenders: 169

# GRAYSON COUNTY

Group A Offenses	State	Police	She	eriff	Clar	kson	Leitc	hfield	All Other	Agencies	То	tal
By Category	Offe	nses	Offe	nses	Offe	nses	Offe	nses	Offe	nses	Offe	nses
by category	Reported	Cleared	Reported	Cleared	Reported	Cleared	Reported	Cleared	Reported	Cleared	Reported	Cleared
Animal Cruelty	0	0	0	0	0	0	1	0	0	0	1	0
Arson	0	0	1	0	0	0	0	0	0	0	1	0
Assault Offenses	17	15	33	13	0	0	97	22	3	3	150	53
Bribery	0	0	0	0	0	0	0	0	0	0	0	0
Burglary/Breaking and Entering	2	2	36	4	0	0	28	1	0	0	66	7
Counterfeiting/Forgery	2	0	2	0	0	0	4	0	0	0	8	0
Destruction/Damage/Vandalism Of Property	3	3	16	2	0	0	49	6	1	0	69	11
Drug/Narcotic Offenses	27	14	50	16	0	0	108	28	110	47	295	105
Extortion/Blackmail	0	0	0	0	0	0	0	0	0	0	0	0
Fraud Offenses	1	0	1	0	0	0	1	1	0	0	3	1
Gambling Offenses	0	0	0	0	0	0	0	0	0	0	0	0
Homicide Offenses	3	3	0	0	0	0	0	0	0	0	3	3
Human Trafficking	0	0	0	0	0	0	0	0	0	0	0	0
Kidnapping/Abduction	1	1	0	0	0	0	2	1	0	0	3	2
Larceny/Theft Offenses	1	1	37	4	0	0	109	29	1	0	148	34
Motor Vehicle Theft	1	1	16	2	0	0	13	0	0	0	30	3
Pornography/Obscene Material	6	0	3	0	0	0	2	0	0	0	11	0
Prostitution Offenses	0	0	0	0	0	0	0	0	0	0	0	0
Robbery	0	0	0	0	0	0	1	1	0	0	1	1
Sex Offenses, Forcible	7	3	9	0	0	0	6	1	0	0	22	4
Sex Offenses, Nonforcible	2	2	0	0	0	0	1	0	0	0	3	2
Stolen Property Offenses (Receiving, etc.)	0	0	12	5	0	0	7	1	2	0	21	6
Weapon Law Violations	1	1	8	3	0	0	5	2	3	1	17	7
Total	74	46	224	49	0	0	434	93	120	51	852	239

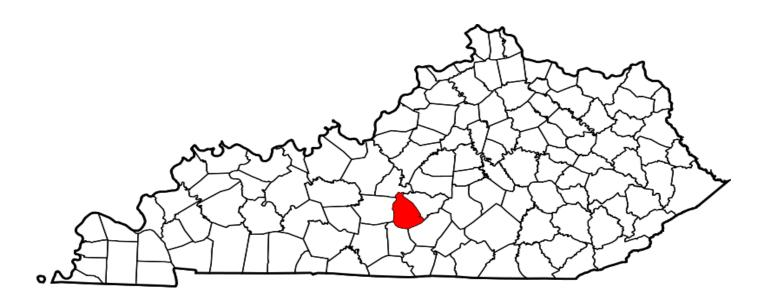
## **Green County**

## A CRIME IS COMMITTED IN GREEN COUNTY APPROXIMATELY EVERY 24 HOURS

#### FULL TIME SWORN LAW ENFORCEMENT EMPLOYEES

Agency	Male	Female	Total
STATE POLICE	30	0	30
GREEN COUNTY SHERIFF'S OFFICE	4	0	4
GREENSBURG POLICE DEPARTMENT	5	0	5

\*\*Kentucky State Police Troopers may be assigned to multiple counties per post.



County Seat: Greensburg Population: 11,060 Registered Sex Offenders: 30

# GREEN COUNTY

Group A Offenses	State	Police	She	eriff	Green	sburg	All Other	Agencies	Total	
By Category	Offe	nses	Offe	nses	Offe	nses	Offe	nses	Offe	nses
By Calegoly	Reported	Cleared	Reported	Cleared	Reported	Cleared	Reported	Cleared	Reported	Cleared
Animal Cruelty	0	0	0	0	0	0	0	0	0	0
Arson	1	0	0	0	0	0	0	0	1	0
Assault Offenses	11	8	12	12	61	15	0	0	84	35
Bribery	0	0	0	0	0	0	0	0	0	0
Burglary/Breaking and Entering	3	1	11	3	8	0	0	0	22	4
Counterfeiting/Forgery	9	8	2	2	2	0	0	0	13	10
Destruction/Damage/Vandalism Of Property	4	2	2	2	17	3	0	0	23	7
Drug/Narcotic Offenses	16	7	0	0	25	8	0	0	41	15
Extortion/Blackmail	0	0	0	0	0	0	0	0	0	0
Fraud Offenses	9	9	1	0	2	0	0	0	12	9
Gambling Offenses	0	0	0	0	0	0	0	0	0	0
Homicide Offenses	1	1	0	0	0	0	0	0	1	1
Human Trafficking	0	0	0	0	0	0	0	0	0	0
Kidnapping/Abduction	1	0	0	0	0	0	0	0	1	0
Larceny/Theft Offenses	16	13	20	5	20	2	0	0	56	20
Motor Vehicle Theft	0	0	2	1	3	1	0	0	5	2
Pornography/Obscene Material	0	0	0	0	3	0	0	0	3	0
Prostitution Offenses	0	0	0	0	0	0	0	0	0	0
Robbery	0	0	0	0	0	0	0	0	0	0
Sex Offenses, Forcible	16	10	0	0	3	1	0	0	19	11
Sex Offenses, Nonforcible	2	1	0	0	1	0	0	0	3	1
Stolen Property Offenses (Receiving, etc.)	2	2	2	1	1	1	0	0	5	4
Weapon Law Violations	1	1	0	0	6	4	0	0	7	5
Total	92	63	52	26	152	35	0	0	296	124

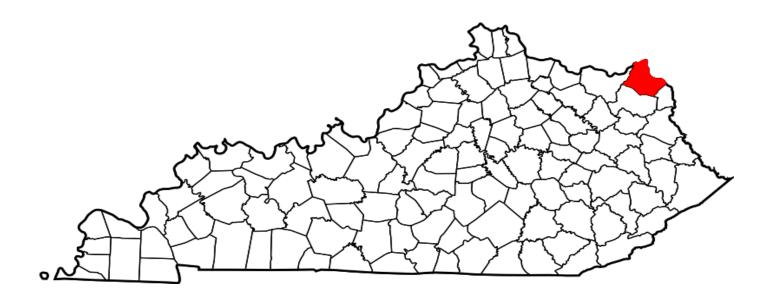
## **Greenup County**

## A CRIME IS COMMITTED IN GREENUP COUNTY APPROXIMATELY EVERY 12 HOURS

#### FULL TIME SWORN LAW ENFORCEMENT EMPLOYEES

Agency	Male	Female	Total
STATE POLICE	33	0	33
GREENUP COUNTY SHERIFF'S OFFICE	14	1	15
BELLEFONTE POLICE DEPARTMENT	7	0	7
FLATWOODS POLICE DEPARTMENT	11	0	11
GREENUP POLICE DEPARTMENT	3	0	3
RACELAND POLICE DEPARTMENT	6	0	6
SOUTH SHORE POLICE DEPARTMENT	1	0	1
RUSSELL POLICE DEPARTMENT	12	0	12
WORTHINGTON POLICE DEPARTMENT	4	0	4

\*\*Kentucky State Police Troopers may be assigned to multiple counties per post.



County Seat: Greenup Population: 35,893 Registered Sex Offenders: 77

# GREENUP COUNTY

Group A Offenses	State	Police	She	eriff	Belle	fonte	Flatw	voods	Gree	enup	South	Shore
By Category	Offe	nses										
by category	Reported	Cleared										
Animal Cruelty	0	0	0	0	0	0	0	0	0	0	0	0
Arson	0	0	1	0	0	0	0	0	0	0	0	0
Assault Offenses	31	22	15	5	3	3	42	39	2	2	0	0
Bribery	0	0	0	0	0	0	0	0	0	0	0	0
Burglary/Breaking and Entering	37	17	19	2	0	0	4	2	2	1	0	0
Counterfeiting/Forgery	16	14	0	0	0	0	3	0	0	0	1	1
Destruction/Damage/Vandalism Of Property	8	2	1	1	0	0	1	1	0	0	0	0
Drug/Narcotic Offenses	31	26	0	0	1	1	47	45	2	2	0	0
Extortion/Blackmail	0	0	0	0	0	0	0	0	0	0	0	0
Fraud Offenses	9	7	1	0	0	0	3	1	0	0	1	1
Gambling Offenses	0	0	0	0	0	0	0	0	0	0	0	0
Homicide Offenses	1	0	0	0	0	0	0	0	0	0	0	0
Human Trafficking	0	0	0	0	0	0	0	0	0	0	0	0
Kidnapping/Abduction	0	0	0	0	0	0	0	0	0	0	0	0
Larceny/Theft Offenses	38	8	24	2	3	3	12	2	0	0	0	0
Motor Vehicle Theft	7	3	9	1	0	0	0	0	2	1	0	0
Pornography/Obscene Material	3	3	0	0	0	0	0	0	0	0	0	0
Prostitution Offenses	0	0	0	0	0	0	0	0	0	0	0	0
Robbery	1	1	0	0	0	0	0	0	0	0	0	0
Sex Offenses, Forcible	38	20	0	0	0	0	1	0	0	0	0	0
Sex Offenses, Nonforcible	7	7	0	0	0	0	0	0	0	0	0	0
Stolen Property Offenses (Receiving, etc.)	6	5	3	0	0	0	1	1	0	0	0	0
Weapon Law Violations	2	2	0	0	0	0	0	0	0	0	0	0
Total	235	137	73	11	7	7	114	91	8	6	2	2

# GREENUP COUNTY

Group A Offenses	Rus	sell	Worth	ington	Race	eland	All other	Agencies		-	То	tal
By Category	Offe	nses	Offe	nses	Offe	nses	Offe	nses	Offe	nses	Offe	nses
by ballegoly	Reported	Cleared	Reported	Cleared	Reported	Cleared	Reported	Cleared	Reported	Cleared	Reported	Cleared
Animal Cruelty	0	0	0	0	0	0	0	0			0	0
Arson	1	0	0	0	0	0	0	0			2	0
Assault Offenses	19	13	2	2	15	13	1	0			130	99
Bribery	0	0	0	0	0	0	0	0			0	0
Burglary/Breaking and Entering	3	0	4	0	3	1	0	0			72	23
Counterfeiting/Forgery	10	4	0	0	0	0	0	0			30	19
Destruction/Damage/Vandalism Of Property	6	0	3	1	4	2	1	0			24	7
Drug/Narcotic Offenses	23	17	0	0	24	22	30	3			158	116
Extortion/Blackmail	0	0	0	0	0	0	0	0			0	0
Fraud Offenses	8	0	1	0	2	0	0	0			25	9
Gambling Offenses	0	0	0	0	0	0	0	0			0	0
Homicide Offenses	0	0	0	0	0	0	0	0			1	0
Human Trafficking	0	0	0	0	0	0	0	0			0	0
Kidnapping/Abduction	0	0	0	0	0	0	0	0			0	0
Larceny/Theft Offenses	62	8	6	0	9	0	0	0			154	23
Motor Vehicle Theft	0	0	0	0	0	0	0	0			18	5
Pornography/Obscene Material	0	0	0	0	0	0	0	0			3	3
Prostitution Offenses	0	0	0	0	0	0	0	0			0	0
Robbery	1	1	0	0	0	0	0	0			2	2
Sex Offenses, Forcible	3	1	0	0	0	0	0	0			42	21
Sex Offenses, Nonforcible	0	0	0	0	0	0	0	0			7	7
Stolen Property Offenses (Receiving, etc.)	1	0	0	0	0	0	0	0			11	6
Weapon Law Violations	1	1	0	0	1	1	0	0			4	4
Total	138	45	16	3	58	39	32	3	0	0	683	344

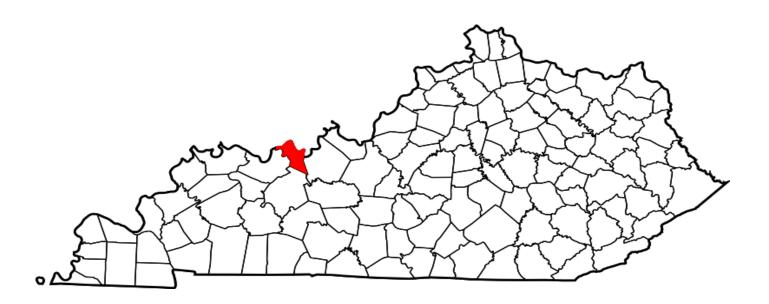
# Hancock County

## A CRIME IS COMMITTED IN HANCOCK COUNTY APPROXIMATELY EVERY 2 DAYS

### FULL TIME SWORN LAW ENFORCEMENT EMPLOYEES

Agency	Male	Female	Total
STATE POLICE	51	0	51
HANCOCK COUNTY SHERIFF'S OFFICE	8	0	8
HAWESVILLE POLICE DEPARTMENT	1	0	1
LEWISPORT POLICE DEPARTMENT	2	0	2

\*\*Kentucky State Police Troopers may be assigned to multiple counties per post.



County Seat: Hawesville Population: 8,810 Registered Sex Offenders: 48

# HANCOCK COUNTY

Group A Offenses	State	Police	She	eriff	Hawe	sville	Lewi	sport	All Other	Agencies	То	otal
By Category	Offe	nses	Offe	nses	Offe	nses	Offe	nses	Offe	nses	Offe	nses
By Calegory	Reported	Cleared	Reported	Cleared	Reported	Cleared	Reported	Cleared	Reported	Cleared	Reported	Cleared
Animal Cruelty	0	0	0	0	0	0	0	0	0	0	0	0
Arson	0	0	0	0	0	0	0	0	0	0	0	0
Assault Offenses	1	0	6	5	2	2	12	12	0	0	21	19
Bribery	0	0	0	0	0	0	0	0	0	0	0	0
Burglary/Breaking and Entering	0	0	5	0	0	0	0	0	0	0	5	0
Counterfeiting/Forgery	0	0	0	0	0	0	0	0	0	0	0	0
Destruction/Damage/Vandalism Of Property	0	0	0	0	2	0	1	1	1	1	4	2
Drug/Narcotic Offenses	8	7	21	14	3	3	22	22	0	0	54	46
Extortion/Blackmail	0	0	0	0	0	0	0	0	0	0	0	0
Fraud Offenses	1	0	5	0	1	1	0	0	0	0	7	1
Gambling Offenses	0	0	0	0	0	0	0	0	0	0	0	0
Homicide Offenses	0	0	0	0	0	0	1	1	0	0	1	1
Human Trafficking	0	0	0	0	0	0	0	0	0	0	0	0
Kidnapping/Abduction	0	0	0	0	0	0	0	0	0	0	0	0
Larceny/Theft Offenses	3	0	6	2	5	3	6	4	0	0	20	9
Motor Vehicle Theft	1	1	1	0	0	0	0	0	0	0	2	1
Pornography/Obscene Material	0	0	0	0	0	0	0	0	0	0	0	0
Prostitution Offenses	0	0	0	0	0	0	0	0	0	0	0	0
Robbery	0	0	0	0	0	0	1	0	0	0	1	0
Sex Offenses, Forcible	30	27	0	0	0	0	20	20	0	0	50	47
Sex Offenses, Nonforcible	5	5	0	0	0	0	0	0	0	0	5	5
Stolen Property Offenses (Receiving, etc.)	0	0	0	0	0	0	2	1	0	0	2	1
Weapon Law Violations	0	0	2	2	0	0	1	1	0	0	3	3
Total	49	40	46	23	13	9	66	62	1	1	175	135

## Hardin County

## A CRIME IS COMMITTED IN HARDIN COUNTY APPROXIMATELY EVERY 60 MINUTES

#### FULL TIME SWORN LAW ENFORCEMENT EMPLOYEES

Agency	Male	Female	Total
STATE POLICE	65	0	65
HARDIN COUNTY SHERIFF'S OFFICE	38	4	42
ELIZABETHTOWN POLICE DEPARTMENT	44	5	49
RADCLIFF POLICE DEPARTMENT	34	1	35
VINE GROVE POLICE DEPARTMENT	7	0	7
WEST POINT POLICE DEPARTMENT	4	0	4
GREATER HARDIN COUNTY TASK FORCE	9	0	0

\*\*Kentucky State Police Troopers may be assigned to multiple counties per post.

\*\*Greater Hardin County Narcotics Task Force covers multiple counties.



County Seat: Elizabethtown Population: 107,316 Registered Sex Offenders: 311

# HARDIN COUNTY

Group A Offenses	State	Police	She	eriff	Elizabe	ethtown	Rac	lcliff	Vine	Grove
By Category	Offe	nses								
by category	Reported	Cleared								
Animal Cruelty	0	0	0	0	0	0	2	1	0	0
Arson	0	0	1	0	2	0	10	2	0	0
Assault Offenses	129	121	137	116	211	25	914	744	43	23
Bribery	0	0	1	0	0	0	0	0	0	0
Burglary/Breaking and Entering	36	4	36	11	106	2	154	29	28	2
Counterfeiting/Forgery	23	19	2	0	60	2	77	16	10	0
Destruction/Damage/Vandalism Of Property	25	13	41	16	77	4	127	41	11	3
Drug/Narcotic Offenses	292	231	199	152	440	92	403	340	37	28
Extortion/Blackmail	0	0	0	0	1	0	1	0	0	0
Fraud Offenses	12	6	13	6	77	0	80	25	11	4
Gambling Offenses	1	0	0	0	0	0	0	0	0	0
Homicide Offenses	1	1	2	1	8	0	3	1	0	0
Human Trafficking	0	0	0	0	0	0	0	0	0	0
Kidnapping/Abduction	10	10	4	3	0	0	16	6	5	2
Larceny/Theft Offenses	69	33	67	10	393	31	539	139	43	16
Motor Vehicle Theft	17	5	12	3	40	0	43	11	4	1
Pornography/Obscene Material	382	105	3	0	10	1	5	1	0	0
Prostitution Offenses	0	0	0	0	0	0	1	0	0	0
Robbery	3	2	8	2	19	0	26	10	2	0
Sex Offenses, Forcible	39	22	4	2	30	0	49	2	5	4
Sex Offenses, Nonforcible	7	3	1	0	2	0	5	0	0	0
Stolen Property Offenses (Receiving, etc.)	19	14	11	2	17	4	36	15	2	2
Weapon Law Violations	25	25	24	21	12	4	38	31	3	3
Total	1090	614	566	345	1505	165	2529	1414	204	88

## HARDIN COUNTY

Group A Offenses	West	Point	Greater H	lardin TF	All Other	Agencies		-	То	tal
By Category	Offe	nses	Offe	nses	Offe	nses	Offe	nses	Offe	nses
by category	Reported	Cleared	Reported	Cleared	Reported	Cleared	Reported	Cleared	Reported	Cleared
Animal Cruelty	0	0	0	0	0	0			2	1
Arson	0	0	0	0	0	0			13	2
Assault Offenses	6	4	2	2	0	0			1442	1035
Bribery	0	0	0	0	0	0			1	0
Burglary/Breaking and Entering	0	0	1	0	1	0			362	48
Counterfeiting/Forgery	1	1	2	2	0	0			175	40
Destruction/Damage/Vandalism Of Property	3	0	0	0	1	0			285	77
Drug/Narcotic Offenses	33	14	423	180	2	2			1829	1039
Extortion/Blackmail	0	0	0	0	0	0			2	0
Fraud Offenses	1	0	0	0	3	0			197	41
Gambling Offenses	0	0	0	0	0	0			1	0
Homicide Offenses	0	0	0	0	0	0			14	3
Human Trafficking	0	0	0	0	0	0			0	0
Kidnapping/Abduction	0	0	0	0	0	0			35	21
Larceny/Theft Offenses	10	2	0	0	1	0			1122	231
Motor Vehicle Theft	0	0	0	0	1	0			117	20
Pornography/Obscene Material	0	0	0	0	42	42			442	149
Prostitution Offenses	0	0	0	0	0	0			1	0
Robbery	0	0	0	0	0	0			58	14
Sex Offenses, Forcible	0	0	0	0	0	0			127	30
Sex Offenses, Nonforcible	0	0	0	0	0	0			15	3
Stolen Property Offenses (Receiving, etc.)	2	1	2	1	1	1			90	40
Weapon Law Violations	0	0	23	16	0	0			125	100
Total	56	22	453	201	52	45	0	0	6455	2894

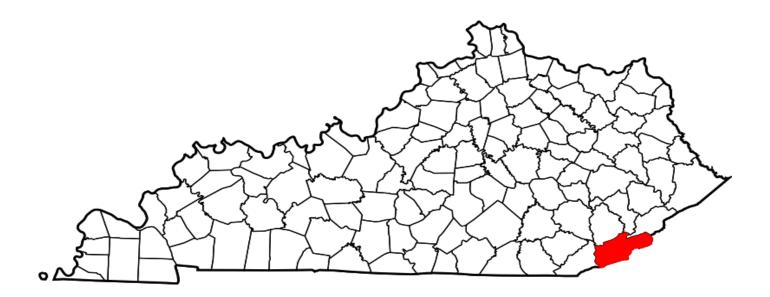
## Harlan County

## A CRIME IS COMMITTED IN HARLAN COUNTY APPROXIMATELY EVERY 7 HOURS

#### FULL TIME SWORN LAW ENFORCEMENT EMPLOYEES

Agency	Male	Female	Total
STATE POLICE	38	1	39
HARLAN COUNTY SHERIFF'S OFFICE	15	2	17
BENHAM POLICE DEPARTMENT	2	0	2
CUMBERLAND POLICE DEPARTMENT	6	0	6
EVARTS POLICE DEPARTMENT	1	0	1
HARLAN POLICE DEPARTMENT	10	0	10
LOYALL POLICE DEPARTMENT	2	0	2
LYNCH POLICE DEPARTMENT	2	0	2

\*\*Kentucky State Police Troopers may be assigned to multiple counties per post.



County Seat: Harlan Population: 27,168 Registered Sex Offenders: 80

# HARLAN COUNTY

Group A Offenses	State	Police	She	eriff	Ben	ham	Cumb	erland	Eva	arts
By Category	Offe	nses								
By Calegoly	Reported	Cleared								
Animal Cruelty	0	0	0	0	0	0	0	0	0	0
Arson	0	0	0	0	0	0	1	0	0	0
Assault Offenses	109	85	8	4	0	0	8	5	4	0
Bribery	1	0	0	0	0	0	0	0	0	0
Burglary/Breaking and Entering	60	9	4	0	0	0	1	0	0	0
Counterfeiting/Forgery	9	8	2	1	0	0	0	0	0	0
Destruction/Damage/Vandalism Of Property	32	7	4	0	0	0	4	1	0	0
Drug/Narcotic Offenses	167	92	136	63	0	0	31	29	16	13
Extortion/Blackmail	0	0	0	0	0	0	0	0	0	0
Fraud Offenses	11	0	3	2	0	0	0	0	1	0
Gambling Offenses	0	0	0	0	0	0	0	0	0	0
Homicide Offenses	4	2	0	0	0	0	0	0	0	0
Human Trafficking	0	0	0	0	0	0	0	0	0	0
Kidnapping/Abduction	0	0	1	1	0	0	0	0	0	0
Larceny/Theft Offenses	75	28	17	5	0	0	12	2	0	0
Motor Vehicle Theft	15	8	0	0	0	0	2	0	0	0
Pornography/Obscene Material	21	15	2	2	0	0	0	0	0	0
Prostitution Offenses	0	0	0	0	0	0	0	0	0	0
Robbery	2	1	0	0	0	0	1	0	0	0
Sex Offenses, Forcible	15	7	3	3	0	0	0	0	0	0
Sex Offenses, Nonforcible	3	0	0	0	0	0	0	0	0	0
Stolen Property Offenses (Receiving, etc.)	9	5	1	0	0	0	2	2	0	0
Weapon Law Violations	10	8	5	2	0	0	3	2	0	0
Total	543	275	186	83	0	0	65	41	21	13

# HARLAN COUNTY

Group A Offenses	Harlan	Police	Loyall	Police	Lynch	Police	All Other	Agencies	То	tal
By Category	Offe	nses	Offe	nses	Offe	nses	Offe	enses	Offe	nses
By Calegoly	Reported	Cleared	Reported	Cleared	Reported	Cleared	Reported	Cleared	Reported	Cleared
Animal Cruelty	2	0	0	0	0	0	0	0	2	0
Arson	0	0	0	0	0	0	0	0	1	0
Assault Offenses	25	13	20	18	0	0	0	0	174	125
Bribery	0	0	0	0	0	0	0	0	1	0
Burglary/Breaking and Entering	10	1	1	1	1	1	0	0	77	12
Counterfeiting/Forgery	4	2	0	0	0	0	0	0	15	11
Destruction/Damage/Vandalism Of Property	8	3	2	2	1	1	0	0	51	14
Drug/Narcotic Offenses	117	107	32	27	0	0	0	0	499	331
Extortion/Blackmail	0	0	0	0	0	0	0	0	0	0
Fraud Offenses	4	3	0	0	0	0	0	0	19	5
Gambling Offenses	0	0	0	0	0	0	0	0	0	0
Homicide Offenses	0	0	0	0	0	0	0	0	4	2
Human Trafficking	0	0	0	0	0	0	0	0	0	0
Kidnapping/Abduction	0	0	2	2	0	0	0	0	3	3
Larceny/Theft Offenses	53	27	6	5	1	1	0	0	164	68
Motor Vehicle Theft	1	0	0	0	0	0	0	0	18	8
Pornography/Obscene Material	0	0	0	0	0	0	0	0	23	17
Prostitution Offenses	0	0	0	0	0	0	0	0	0	0
Robbery	2	1	0	0	0	0	0	0	5	2
Sex Offenses, Forcible	0	0	0	0	0	0	0	0	18	10
Sex Offenses, Nonforcible	0	0	0	0	0	0	0	0	3	0
Stolen Property Offenses (Receiving, etc.)	2	2	4	4	0	0	0	0	18	13
Weapon Law Violations	4	4	3	3	0	0	0	0	25	19
Total	232	163	70	62	3	3	0	0	1120	640

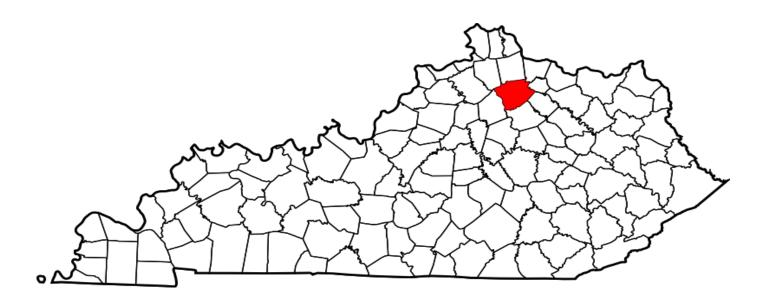
# Harrison County

## A CRIME IS COMMITTED IN HARRISON COUNTY APPROXIMATELY EVERY 8 HOURS

#### FULL TIME SWORN LAW ENFORCEMENT EMPLOYEES

Agency	Male	Female	Total
STATE POLICE	34	0	34
HARRISON COUNTY SHERIFF'S OFFICE	11	0	11
CYNTHIANA POLICE DEPARTMENT	15	0	15

\*\*Kentucky State Police Troopers may be assigned to multiple counties per post.



County Seat: Cynthiana Population: 18,646 Registered Sex Offenders: 58

# HARRISON COUNTY

Group A Offenses	State	Police	She	eriff	Cynt	hiana	All Other	Agencies	То	otal
By Category	Offe	nses	Offe	nses	Offe	nses	Offe	nses	Offe	nses
by category	Reported	Cleared	Reported	Cleared	Reported	Cleared	Reported	Cleared	Reported	Cleared
Animal Cruelty	0	0	2	0	1	0	0	0	3	0
Arson	0	0	0	0	0	0	0	0	0	0
Assault Offenses	83	82	20	0	92	38	0	0	195	120
Bribery	0	0	0	0	0	0	0	0	0	0
Burglary/Breaking and Entering	4	0	53	4	35	2	0	0	92	6
Counterfeiting/Forgery	6	4	13	10	45	17	0	0	64	31
Destruction/Damage/Vandalism Of Property	1	0	20	1	37	5	0	0	58	6
Drug/Narcotic Offenses	97	56	19	8	107	80	0	0	223	144
Extortion/Blackmail	0	0	0	0	0	0	0	0	0	0
Fraud Offenses	15	15	17	1	30	9	0	0	62	25
Gambling Offenses	0	0	0	0	0	0	0	0	0	0
Homicide Offenses	0	0	0	0	0	0	0	0	0	0
Human Trafficking	0	0	0	0	0	0	0	0	0	0
Kidnapping/Abduction	0	0	0	0	4	2	0	0	4	2
Larceny/Theft Offenses	32	25	64	3	140	27	0	0	236	55
Motor Vehicle Theft	1	1	11	0	7	2	0	0	19	3
Pornography/Obscene Material	0	0	0	0	2	0	0	0	2	0
Prostitution Offenses	0	0	0	0	3	3	0	0	3	3
Robbery	1	0	1	0	8	5	0	0	10	5
Sex Offenses, Forcible	12	8	1	0	6	3	0	0	19	11
Sex Offenses, Nonforcible	3	3	0	0	2	0	0	0	5	3
Stolen Property Offenses (Receiving, etc.)	2	1	4	3	12	6	0	0	18	10
Weapon Law Violations	7	7	0	0	4	4	0	0	11	11
Total	264	202	225	30	535	203	0	0	1024	435

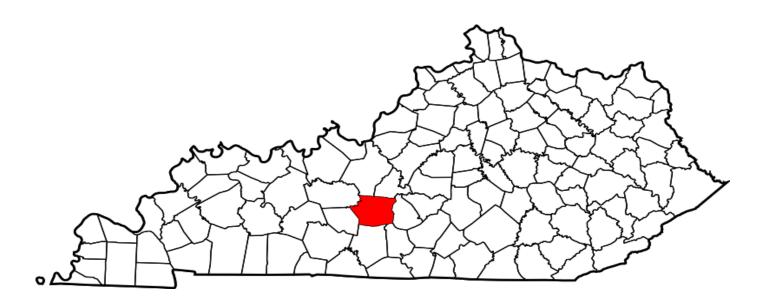
## Hart County

## A CRIME IS COMMITTED IN HART COUNTY APPROXIMATELY EVERY 12 HOURS

### FULL TIME SWORN LAW ENFORCEMENT EMPLOYEES

Agency	Male	Female	Total
STATE POLICE	67	4	71
HART COUNTY SHERIFF'S OFFICE	5	1	6
HORSE CAVE POLICE DEPARTMENT	3	0	3
MUNFORDVILLE POLICE DEPARTMENT	6	0	6

\*\*Kentucky State Police Troopers may be assigned to multiple counties per post.



County Seat: Munfordville Population: 18,627 Registered Sex Offenders: 72

# HART COUNTY

Group A Offenses	State	Police	She	eriff	Horse	Cave	Munfo	rdville	All Other	Agencies	То	otal
By Category	Offe	nses	Offe	nses	Offe	nses	Offe	nses	Offe	nses	Offe	nses
by category	Reported	Cleared	Reported	Cleared	Reported	Cleared	Reported	Cleared	Reported	Cleared	Reported	Cleared
Animal Cruelty	0	0	1	1	0	0	0	0	0	0	1	1
Arson	1	0	0	0	0	0	0	0	0	0	1	0
Assault Offenses	62	50	153	145	0	0	21	18	6	3	242	216
Bribery	0	0	2	1	0	0	1	1	0	0	3	2
Burglary/Breaking and Entering	19	1	18	0	0	0	8	0	0	0	45	1
Counterfeiting/Forgery	3	0	10	0	0	0	70	1	0	0	83	1
Destruction/Damage/Vandalism Of Property	16	7	6	0	0	0	7	1	1	1	30	9
Drug/Narcotic Offenses	31	22	9	8	0	0	50	42	23	20	113	92
Extortion/Blackmail	0	0	0	0	0	0	0	0	0	0	0	0
Fraud Offenses	2	1	7	0	0	0	1	0	0	0	10	1
Gambling Offenses	0	0	0	0	0	0	0	0	0	0	0	0
Homicide Offenses	4	3	0	0	0	0	0	0	0	0	4	3
Human Trafficking	0	0	0	0	0	0	0	0	0	0	0	0
Kidnapping/Abduction	2	2	1	1	0	0	0	0	0	0	3	3
Larceny/Theft Offenses	20	5	23	0	0	0	10	2	2	2	55	9
Motor Vehicle Theft	6	2	6	0	0	0	1	0	0	0	13	2
Pornography/Obscene Material	36	0	0	0	0	0	0	0	0	0	36	0
Prostitution Offenses	0	0	0	0	0	0	0	0	0	0	0	0
Robbery	1	1	0	0	0	0	0	0	0	0	1	1
Sex Offenses, Forcible	8	3	0	0	0	0	2	1	0	0	10	4
Sex Offenses, Nonforcible	0	0	0	0	0	0	0	0	0	0	0	0
Stolen Property Offenses (Receiving, etc.)	8	5	10	4	0	0	6	3	0	0	24	12
Weapon Law Violations	2	2	2	0	0	0	3	3	4	4	11	9
Total	221	104	248	160	0	0	180	72	36	30	685	366

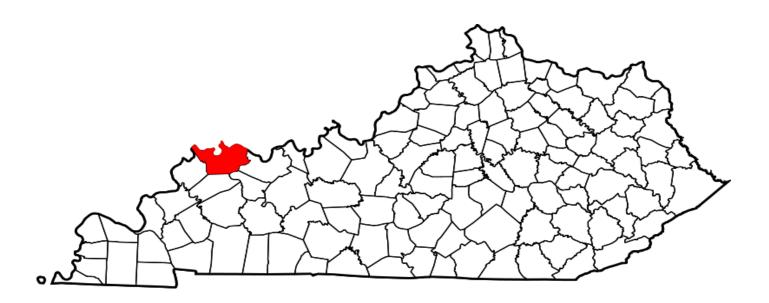
## Henderson County

### A CRIME IS COMMITTED IN HENDERSON COUNTY APPROXIMATELY EVERY 2 HOURS

#### FULL TIME SWORN LAW ENFORCEMENT EMPLOYEES

Agency	Male	Female	Total
STATE POLICE	51	0	51
HENDERSON COUNTY SHERIFF'S OFFICE	22	0	22
HENDERSON POLICE DEPARTMENT	54	6	60

\*\*Kentucky State Police Troopers may be assigned to multiple counties per post.



County Seat: Henderson Population: 46,253 Registered Sex Offenders: 179

### HENDERSON COUNTY

Group A Offenses	State	Police	She	eriff	Hend	erson	All Other	Agencies		-	То	tal
By Category	Offe	nses	Offe	nses	Offe	nses	Offe	nses	Offe	nses	Offei	nses
by ballegoly	Reported	Cleared	Reported	Cleared	Reported	Cleared	Reported	Cleared	Reported	Cleared	Reported	Cleared
Animal Cruelty	0	0	1	1	0	0	0	0			1	1
Arson	0	0	0	0	1	0	0	0			1	0
Assault Offenses	27	23	141	99	553	363	0	0			721	485
Bribery	0	0	0	0	3	1	0	0			3	1
Burglary/Breaking and Entering	8	3	66	14	177	53	0	0			251	70
Counterfeiting/Forgery	2	0	8	8	76	22	0	0			86	30
Destruction/Damage/Vandalism Of Property	14	7	61	19	333	84	0	0			408	110
Drug/Narcotic Offenses	147	114	145	139	434	385	146	86			872	724
Extortion/Blackmail	0	0	0	0	0	0	0	0			0	0
Fraud Offenses	5	2	10	6	75	30	0	0			90	38
Gambling Offenses	0	0	0	0	0	0	0	0			0	0
Homicide Offenses	0	0	0	0	1	1	0	0			1	1
Human Trafficking	0	0	0	0	0	0	0	0			0	0
Kidnapping/Abduction	2	2	4	4	17	10	0	0			23	16
Larceny/Theft Offenses	14	7	87	28	651	255	5	1			757	291
Motor Vehicle Theft	2	1	21	10	54	25	0	0			77	36
Pornography/Obscene Material	1	0	0	0	16	12	0	0			17	12
Prostitution Offenses	0	0	0	0	0	0	0	0			0	0
Robbery	0	0	1	1	27	8	0	0			28	9
Sex Offenses, Forcible	4	0	6	3	29	12	0	0			39	15
Sex Offenses, Nonforcible	2	0	0	0	1	1	0	0			3	1
Stolen Property Offenses (Receiving, etc.)	5	2	14	13	36	25	0	0			55	40
Weapon Law Violations	5	5	14	14	37	28	4	3			60	50
Total	238	166	579	359	2521	1315	155	90	0	0	3493	1930

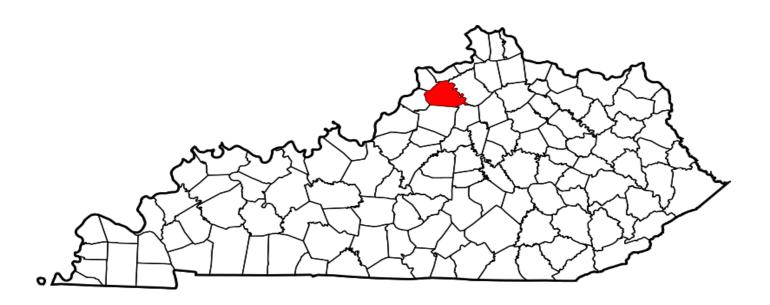
## Henry County

### A CRIME IS COMMITTED IN HENRY COUNTY APPROXIMATELY EVERY 14 HOURS

#### FULL TIME SWORN LAW ENFORCEMENT EMPLOYEES

Agency	Male	Female	Total
STATE POLICE	35	1	36
HENRY COUNTY SHERIFF'S OFFICE	7	0	7
EMINENCE POLICE DEPARTMENT	6	0	6

\*\*Kentucky State Police Troopers may be assigned to multiple counties per post.



County Seat: New Castle Population: 15,818 Registered Sex Offenders: 67

## HENRY COUNTY

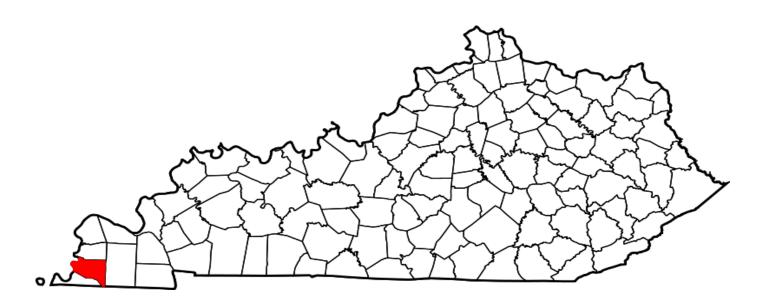
Group A Offenses	State	Police	She	eriff	Emin	nence	All Other	Agencies	То	tal
By Category	Offe	nses	Offe	nses	Offe	nses	Offe	nses	Offe	nses
By Calegoly	Reported	Cleared	Reported	Cleared	Reported	Cleared	Reported	Cleared	Reported	Cleared
Animal Cruelty	0	0	0	0	0	0	0	0	0	0
Arson	1	0	0	0	0	0	0	0	1	0
Assault Offenses	56	47	9	6	23	18	2	2	90	73
Bribery	0	0	0	0	0	0	0	0	0	0
Burglary/Breaking and Entering	22	4	7	1	5	3	0	0	34	8
Counterfeiting/Forgery	14	10	6	4	5	1	0	0	25	15
Destruction/Damage/Vandalism Of Property	16	10	4	0	11	4	0	0	31	14
Drug/Narcotic Offenses	248	174	28	12	8	5	1	1	285	192
Extortion/Blackmail	0	0	0	0	0	0	0	0	0	0
Fraud Offenses	5	4	3	1	1	0	0	0	9	5
Gambling Offenses	0	0	0	0	0	0	0	0	0	0
Homicide Offenses	1	1	0	0	0	0	0	0	1	1
Human Trafficking	0	0	0	0	0	0	0	0	0	0
Kidnapping/Abduction	1	1	0	0	0	0	0	0	1	1
Larceny/Theft Offenses	32	13	9	1	24	5	0	0	65	19
Motor Vehicle Theft	5	2	3	0	2	1	0	0	10	3
Pornography/Obscene Material	1	1	0	0	0	0	0	0	1	1
Prostitution Offenses	0	0	0	0	0	0	0	0	0	0
Robbery	2	1	0	0	0	0	0	0	2	1
Sex Offenses, Forcible	22	12	2	0	0	0	0	0	24	12
Sex Offenses, Nonforcible	0	0	0	0	0	0	0	0	0	0
Stolen Property Offenses (Receiving, etc.)	9	4	1	1	3	3	0	0	13	8
Weapon Law Violations	17	17	3	1	3	1	0	0	23	19
Total	452	301	75	27	85	41	3	3	615	372

## Hickman County

### A CRIME IS COMMITTED IN HICKMAN COUNTY APPROXIMATELY EVERY 1.5 DAYS

#### FULL TIME SWORN LAW ENFORCEMENT EMPLOYEES

Agency	Male	Female	Total
STATE POLICE	41	1	42
HICKMAN COUNTY SHERIFF'S OFFICE	3	0	3
CLINTON POLICE DEPARTMENT	4	1	5



County Seat: Clinton Population: 4,627 Registered Sex Offenders: 35

## HICKMAN COUNTY

Group A Offenses	State	Police	She	eriff	Clir	nton	All Other	Agencies	То	otal
By Category	Offe	nses	Offe	nses	Offe	nses	Offe	nses	Offe	nses
by calegoly	Reported	Cleared	Reported	Cleared	Reported	Cleared	Reported	Cleared	Reported	Cleared
Animal Cruelty	0	0	1	1	1	1	0	0	2	2
Arson	0	0	1	0	1	1	0	0	2	1
Assault Offenses	16	12	17	3	39	22	0	0	72	37
Bribery	0	0	0	0	0	0	0	0	0	0
Burglary/Breaking and Entering	2	1	6	1	3	2	0	0	11	4
Counterfeiting/Forgery	0	0	0	0	0	0	0	0	0	0
Destruction/Damage/Vandalism Of Property	1	1	4	1	17	6	0	0	22	8
Drug/Narcotic Offenses	32	26	3	3	27	26	0	0	62	55
Extortion/Blackmail	0	0	0	0	0	0	0	0	0	0
Fraud Offenses	1	1	3	1	3	2	0	0	7	4
Gambling Offenses	0	0	0	0	0	0	0	0	0	0
Homicide Offenses	0	0	0	0	0	0	0	0	0	0
Human Trafficking	0	0	0	0	0	0	0	0	0	0
Kidnapping/Abduction	0	0	0	0	2	1	0	0	2	1
Larceny/Theft Offenses	0	0	16	0	13	5	0	0	29	5
Motor Vehicle Theft	0	0	3	1	0	0	0	0	3	1
Pornography/Obscene Material	0	0	0	0	3	2	0	0	3	2
Prostitution Offenses	0	0	0	0	0	0	0	0	0	0
Robbery	0	0	0	0	1	1	0	0	1	1
Sex Offenses, Forcible	0	0	2	0	1	0	0	0	3	0
Sex Offenses, Nonforcible	0	0	0	0	0	0	0	0	0	0
Stolen Property Offenses (Receiving, etc.)	0	0	2	0	0	0	0	0	2	0
Weapon Law Violations	20	20	0	0	0	0	0	0	20	20
Total	72	61	58	11	111	69	0	0	241	141

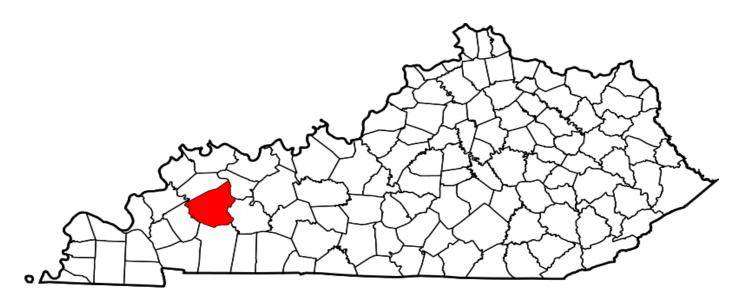
# **Hopkins County**

### A CRIME IS COMMITTED IN HOPKINS COUNTY APPROXIMATELY EVERY 2 HOURS

#### FULL TIME SWORN LAW ENFORCEMENT EMPLOYEES

Agency	Male	Female	Total
STATE POLICE	40	0	40
HOPKINS COUNTY SHERIFF'S OFFICE	27	1	28
DAWSON SPRINGS POLICE DEPARTMENT	5	0	5
MADISONVILLE POLICE DEPARTMENT	44	3	47
MORTON'S GAP POLICE DEPARTMENT	1	0	1

\*\*Kentucky State Police Troopers may be assigned to multiple counties per post.



County Seat: Madisonville Population: 45,904 Registered Sex Offenders: 177

## HOPKINS COUNTY

Group A Offenses	State	Police	She	eriff	Dawson	Springs	Madis	onville	Mortor	n's Gap	All Other	Agencies	То	tal
By Category	Offe	nses	Offe	nses	Offe	nses								
By Calegory	Reported	Cleared	Reported	Cleared	Reported	Cleared								
Animal Cruelty	3	3	1	1	0	0	7	6	0	0	0	0	11	10
Arson	1	1	1	0	0	0	2	0	0	0	0	0	4	1
Assault Offenses	37	31	176	125	30	27	231	185	0	0	0	0	474	368
Bribery	0	0	4	0	0	0	1	1	0	0	0	0	5	1
Burglary/Breaking and Entering	21	9	96	15	12	2	79	20	0	0	0	0	208	46
Counterfeiting/Forgery	1	1	5	1	3	2	141	111	0	0	0	0	150	115
Destruction/Damage/Vandalism Of Property	9	3	57	15	23	5	56	23	0	0	0	0	145	46
Drug/Narcotic Offenses	113	107	231	219	112	103	712	668	0	0	17	7	1185	1104
Extortion/Blackmail	0	0	0	0	0	0	0	0	0	0	0	0	0	0
Fraud Offenses	6	3	27	6	3	2	63	43	0	0	0	0	99	54
Gambling Offenses	0	0	0	0	0	0	0	0	0	0	0	0	0	0
Homicide Offenses	1	0	2	1	0	0	2	2	0	0	0	0	5	3
Human Trafficking	1	1	0	0	0	0	0	0	0	0	0	0	1	1
Kidnapping/Abduction	0	0	6	2	2	2	9	9	0	0	0	0	17	13
Larceny/Theft Offenses	23	7	156	42	49	16	341	150	0	0	0	0	569	215
Motor Vehicle Theft	7	2	31	6	6	1	22	7	0	0	0	0	66	16
Pornography/Obscene Material	8	7	0	0	0	0	8	8	0	0	0	0	16	15
Prostitution Offenses	0	0	0	0	0	0	0	0	0	0	0	0	0	0
Robbery	2	0	2	1	0	0	8	3	0	0	0	0	12	4
Sex Offenses, Forcible	13	7	0	0	0	0	21	17	0	0	0	0	34	24
Sex Offenses, Nonforcible	4	4	0	0	0	0	2	2	0	0	0	0	6	6
Stolen Property Offenses (Receiving, etc.)	3	3	8	4	7	5	20	19	0	0	0	0	38	31
Weapon Law Violations	11	11	20	19	9	9	40	37	0	0	2	1	82	77
Total	264	200	823	457	256	174	1765	1311	0	0	19	8	3127	2150

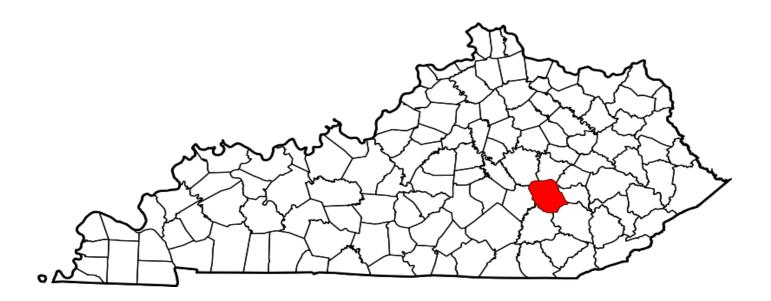
## Jackson County

### A CRIME IS COMMITTED IN JACKSON COUNTY APPROXIMATELY EVERY 1.5 DAYS

#### FULL TIME SWORN LAW ENFORCEMENT EMPLOYEES

Agency	Male	Female	Total
STATE POLICE	38	1	39
JACKSON COUNTY SHERIFF'S OFFICE	6	1	7
MCKEE POLICE DEPARTMENT	3	0	3

\*\*Kentucky State Police Troopers may be assigned to multiple counties per post.



County Seat: McKee Population: 13,368 Registered Sex Offenders: 62

## JACKSON COUNTY

Group A Offenses	State	Police	She	eriff	Mc	Kee	All Other	Agencies		-	То	tal
By Category	Offe	nses	Offe	nses	Offe	nses	Offe	nses	Offe	nses	Offe	nses
by category	Reported	Cleared	Reported	Cleared	Reported	Cleared	Reported	Cleared	Reported	Cleared	Reported	Cleared
Animal Cruelty	0	0	0	0	0	0	0	0			0	0
Arson	1	0	1	0	0	0	0	0			2	0
Assault Offenses	10	10	13	8	0	0	0	0			23	18
Bribery	0	0	1	1	0	0	0	0			1	1
Burglary/Breaking and Entering	4	2	45	15	0	0	0	0			49	17
Counterfeiting/Forgery	0	0	2	1	0	0	0	0			2	1
Destruction/Damage/Vandalism Of Property	2	1	7	4	0	0	0	0			9	5
Drug/Narcotic Offenses	10	4	89	18	0	0	2	2			101	24
Extortion/Blackmail	0	0	0	0	0	0	0	0			0	0
Fraud Offenses	1	0	2	0	0	0	0	0			3	0
Gambling Offenses	0	0	0	0	0	0	0	0			0	0
Homicide Offenses	2	2	0	0	0	0	0	0			2	2
Human Trafficking	0	0	0	0	0	0	0	0			0	0
Kidnapping/Abduction	0	0	1	0	0	0	0	0			1	0
Larceny/Theft Offenses	9	4	32	1	1	0	1	0			43	5
Motor Vehicle Theft	1	0	8	1	0	0	0	0			9	1
Pornography/Obscene Material	30	30	0	0	0	0	0	0			30	30
Prostitution Offenses	0	0	0	0	0	0	0	0			0	0
Robbery	0	0	1	0	0	0	0	0			1	0
Sex Offenses, Forcible	8	3	0	0	0	0	0	0			8	3
Sex Offenses, Nonforcible	1	1	0	0	0	0	0	0			1	1
Stolen Property Offenses (Receiving, etc.)	0	0	1	0	0	0	0	0			1	0
Weapon Law Violations	1	1	4	4	0	0	0	0			5	5
Total	80	58	207	53	1	0	3	2	0	0	291	113

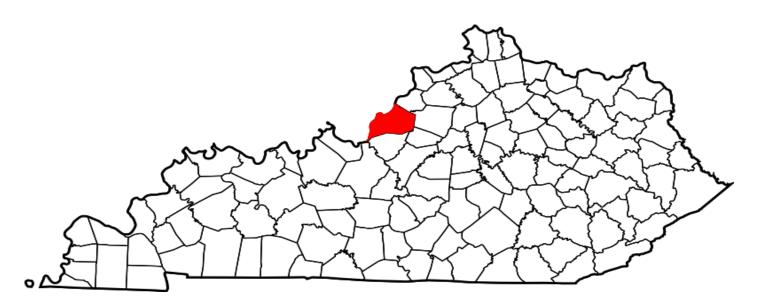
### Jefferson County

#### A CRIME IS COMMITTED IN JEFFERSON COUNTY APPROXIMATELY EVERY 6 MINUTES

### FULL TIME SWORN LAW ENFORCEMENT EMPLOYEES

Agency	Male	Female	Total
STATE POLICE	65	0	65
JEFFERSON COUNTY SHERIFF'S OFFICE	214	24	238
ABC ENFORCEMENT	7	0	7
ANCHORAGE POLICE DEPARTMENT	10	0	10
AUDUBON PARK POLICE DEPARTMENT	2	0	2
GRAYMOOR/DEVONDALE P.D.	1	0	1
HERITAGE CREEK POLICE DEPARTMENT	0	0	0
HURSTBOURNE ACRES POLICE DEPT.	5	0	5
INDIAN HILLS POLICE DEPARTMENT	7	0	7
JEFFERSON CO. SCHOOL SECURITY	18	2	20
JEFFERSTOWN POLICE DEPARTMENT	45	4	49
LOUISVILLE METRO POLICE DEPARTMENT	1061	180	1241
LYNNVIEW POLICE DEPARTMENT	3	0	3
MEADOWVALE POLICE DEPARTMENT	1	0	1
NORTHFIELD POLICE DEPARTMENT	0	0	0
PROSPECT POLICE DEPARTMENT	5	1	6
REGIONAL AIRPORT AUTH.	39	1	40
SHIVLEY POLICE DEPARTMENT	30	0	30
ST. MATTHEWS POLICE DEPARTMENT	31	2	33
STRATHMOOR VILLAGE POLICE DEPT.	5	0	5
UNIVERSITY OF LOUISVILLE SECURITY PD	40	4	44
WEST BUECHEL	10	1	11

\*\*Kentucky State Police Troopers may be assigned to multiple counties per post.



County Seat: Louisville Population: 765,352 Registered Sex Offenders: 1820

Group A Offenses	State	Police	She	eriff	Louisvil	le Metro	St. Ma	tthews	Shi	vely	Anch	orage
By Category	Offe	nses	Offe	nses	Offe	nses	Offe	nses	Offe	nses	Offe	nses
by category	Reported	Cleared	Reported	Cleared	Reported	Cleared	Reported	Cleared	Reported	Cleared	Reported	Cleared
Animal Cruelty	0	0	0	0	0	0	0	0	1	0	0	0
Arson	0	0	0	0	9	1	1	0	1	0	0	0
Assault Offenses	6	5	0	0	11020	1586	159	100	251	38	4	2
Bribery	0	0	0	0	3	0	0	0	1	1	0	0
Burglary/Breaking and Entering	0	0	1	1	6399	193	94	14	155	29	6	2
Counterfeiting/Forgery	8	0	0	0	587	25	16	3	16	0	1	0
Destruction/Damage/Vandalism Of Property	1	0	1	0	6326	422	148	19	217	20	9	2
Drug/Narcotic Offenses	84	35	1	1	11412	5	91	91	46	36	13	12
Extortion/Blackmail	0	0	0	0	12	0	0	0	2	0	0	0
Fraud Offenses	5	2	0	0	3215	90	157	58	52	5	8	1
Gambling Offenses	0	0	0	0	7	0	0	0	0	0	0	0
Homicide Offenses	0	0	0	0	128	6	0	0	4	2	0	0
Human Trafficking	0	0	0	0	0	0	0	0	0	0	0	0
Kidnapping/Abduction	0	0	0	0	222	26	5	4	7	3	0	0
Larceny/Theft Offenses	2	0	1	0	21707	603	746	221	438	34	16	4
Motor Vehicle Theft	0	0	0	0	4499	317	67	13	138	12	2	1
Pornography/Obscene Material	239	239	0	0	5	1	0	0	0	0	0	0
Prostitution Offenses	0	0	0	0	189	0	0	0	1	0	0	0
Robbery	0	0	0	0	1634	56	29	18	68	25	0	0
Sex Offenses, Forcible	1	0	0	0	422	150	8	4	16	1	0	0
Sex Offenses, Nonforcible	0	0	0	0	16	5	0	0	0	0	0	0
Stolen Property Offenses (Receiving, etc.)	2	2	0	0	1040	1	22	19	90	35	2	1
Weapon Law Violations	5	4	0	0	925	2	4	3	10	9	0	0
Total	353	287	4	2	69777	3489	1547	567	1514	250	61	25

Group A Offenses	Jeffers	ontown	Univ. of I	_ouisville	ABC Enfe	orcement	Indiar	n Hills	Audubo	on Park	Lynn	nview
By Category	Offe	nses	Offe	nses	Offe	nses	Offe	nses	Offe	nses	Offe	nses
by category	Reported	Cleared	Reported	Cleared	Reported	Cleared	Reported	Cleared	Reported	Cleared	Reported	Cleared
Animal Cruelty	0	0	0	0	0	0	0	0	0	0	0	0
Arson	0	0	1	0	0	0	0	0	0	0	0	0
Assault Offenses	83	43	59	18	0	0	6	4	6	1	3	0
Bribery	2	1	0	0	0	0	0	0	0	0	0	0
Burglary/Breaking and Entering	93	18	25	3	0	0	12	1	12	1	4	0
Counterfeiting/Forgery	17	10	3	2	1	1	0	0	0	0	0	0
Destruction/Damage/Vandalism Of Property	119	18	97	7	0	0	7	1	12	2	5	1
Drug/Narcotic Offenses	42	33	12	12	16	16	0	0	1	0	0	0
Extortion/Blackmail	0	0	1	0	0	0	0	0	1	0	0	0
Fraud Offenses	28	6	8	1	0	0	2	0	6	0	0	0
Gambling Offenses	0	0	0	0	0	0	0	0	0	0	0	0
Homicide Offenses	1	1	0	0	0	0	0	0	0	0	0	0
Human Trafficking	0	0	0	0	0	0	0	0	0	0	0	0
Kidnapping/Abduction	2	2	0	0	0	0	0	0	0	0	0	0
Larceny/Theft Offenses	516	91	294	13	1	1	27	3	26	2	9	1
Motor Vehicle Theft	88	10	15	2	0	0	5	0	13	0	2	0
Pornography/Obscene Material	1	0	0	0	0	0	0	0	0	0	0	0
Prostitution Offenses	0	0	0	0	0	0	0	0	0	0	0	0
Robbery	24	15	6	1	0	0	0	0	0	0	0	0
Sex Offenses, Forcible	11	8	5	3	0	0	0	0	0	0	0	0
Sex Offenses, Nonforcible	0	0	0	0	0	0	0	0	0	0	0	0
Stolen Property Offenses (Receiving, etc.)	35	18	5	3	0	0	2	1	1	0	0	0
Weapon Law Violations	3	3	1	1	0	0	0	0	0	0	0	0
Total	1065	277	532	66	18	18	61	10	78	6	23	2

Group A Offenses	Heritag	e Creek	Pros	spect	Jefferson	Co. School	Regiona	I Airport	Meadow	vale PD	Hurstbou	Irne Acres
By Category	Offe	nses	Offe	nses	Offe	nses	Offe	nses	Offe	nses	Offe	nses
by category	Reported	Cleared	Reported	Cleared	Reported	Cleared	Reported	Cleared	Reported	Cleared	Reported	Cleared
Animal Cruelty	0	0	1	0	0	0	0	0	0	0	0	0
Arson	0	0	0	0	1	0	0	0	0	0	0	0
Assault Offenses	0	0	5	0	114	71	2	0	0	0	0	0
Bribery	0	0	0	0	0	0	0	0	0	0	0	0
Burglary/Breaking and Entering	0	0	3	1	21	4	1	0	0	0	4	1
Counterfeiting/Forgery	0	0	3	2	0	0	0	0	0	0	5	5
Destruction/Damage/Vandalism Of Property	0	0	16	1	63	10	1	1	0	0	0	0
Drug/Narcotic Offenses	4	4	2	2	15	13	8	8	0	0	0	0
Extortion/Blackmail	0	0	0	0	0	0	0	0	0	0	0	0
Fraud Offenses	2	0	25	2	0	0	7	2	0	0	2	0
Gambling Offenses	0	0	0	0	0	0	0	0	0	0	0	0
Homicide Offenses	0	0	0	0	0	0	0	0	0	0	0	0
Human Trafficking	0	0	0	0	0	0	0	0	0	0	0	0
Kidnapping/Abduction	0	0	0	0	0	0	0	0	0	0	0	0
Larceny/Theft Offenses	5	0	61	13	49	14	15	7	1	0	14	0
Motor Vehicle Theft	0	0	4	0	0	0	16	6	0	0	0	0
Pornography/Obscene Material	0	0	0	0	3	1	0	0	0	0	0	0
Prostitution Offenses	0	0	0	0	0	0	0	0	0	0	0	0
Robbery	0	0	0	0	1	1	0	0	0	0	0	0
Sex Offenses, Forcible	0	0	1	1	0	0	0	0	0	0	1	0
Sex Offenses, Nonforcible	0	0	0	0	0	0	0	0	0	0	0	0
Stolen Property Offenses (Receiving, etc.)	0	0	0	0	2	2	5	2	0	0	0	0
Weapon Law Violations	0	0	0	0	13	11	3	2	0	0	0	0
Total	11	4	121	22	282	127	58	28	1	0	26	6

Group A Offenses	Strathmo	or Village	Northf	ield PD	Graymoor	Devondale	West B	uechel	All Other	Agencies	То	tal
By Category	Offe	nses	Offe	nses	Offe	nses	Offe	nses	Offe	nses	Offe	nses
By Calegory	Reported	Cleared	Reported	Cleared	Reported	Cleared	Reported	Cleared	Reported	Cleared	Reported	Cleared
Animal Cruelty	0	0	0	0	0	0	1	1	0	0	3	1
Arson	0	0	0	0	0	0	0	0	397	67	410	68
Assault Offenses	0	0	4	1	5	0	3	0	1	0	11731	1869
Bribery	0	0	0	0	0	0	0	0	0	0	6	2
Burglary/Breaking and Entering	0	0	2	0	9	0	14	1	0	0	6855	269
Counterfeiting/Forgery	0	0	0	0	0	0	11	2	2	0	670	50
Destruction/Damage/Vandalism Of Property	0	0	2	0	1	0	12	1	1	0	7038	505
Drug/Narcotic Offenses	0	0	0	0	0	0	68	67	10	8	11825	343
Extortion/Blackmail	0	0	0	0	0	0	0	0	0	0	16	0
Fraud Offenses	0	0	2	0	6	0	14	5	15	0	3554	172
Gambling Offenses	0	0	0	0	0	0	0	0	0	0	7	0
Homicide Offenses	0	0	0	0	0	0	0	0	0	0	133	9
Human Trafficking	0	0	0	0	0	0	0	0	0	0	0	0
Kidnapping/Abduction	0	0	0	0	0	0	0	0	0	0	236	35
Larceny/Theft Offenses	0	0	17	0	22	3	194	109	4	0	24165	1119
Motor Vehicle Theft	0	0	0	0	5	0	15	1	0	0	4869	362
Pornography/Obscene Material	0	0	0	0	0	0	0	0	109	4	357	245
Prostitution Offenses	0	0	0	0	0	0	0	0	0	0	190	0
Robbery	0	0	0	0	3	1	5	0	0	0	1770	117
Sex Offenses, Forcible	0	0	0	0	0	0	0	0	0	0	465	167
Sex Offenses, Nonforcible	0	0	0	0	0	0	0	0	0	0	16	5
Stolen Property Offenses (Receiving, etc.)	0	0	2	2	1	1	2	2	0	0	1211	89
Weapon Law Violations	0	0	0	0	0	0	0	0	3	1	967	36
Total	0	0	29	3	52	5	339	189	542	80	76494	5463

### Jessamine County

### A CRIME IS COMMITTED IN JESSAMINE COUNTY APPROXIMATELY EVERY 2 HOURS

#### FULL TIME SWORN LAW ENFORCEMENT EMPLOYEES

Agency	Male	Female	Total
STATE POLICE	38	1	39
JESSAMINE COUNTY SHERIFF'S OFFICE	26	2	28
NICHOLASVILLE POLICE DEPARTMENT	52	3	55
WILMORE POLICE DEPARTMENT	7	1	8

\*\*Kentucky State Police Troopers may be assigned to multiple counties per post.



County Seat: Nicholasville Population: 52,357 Registered Sex Offenders: 94

### JESSAMINE COUNTY

Group A Offenses	State	Police	She	eriff	Nichol	asville	Wiln	nore	All Other	Agencies	То	otal
By Category	Offe	nses	Offe	nses	Offe	nses	Offe	nses	Offe	nses	Offe	nses
by category	Reported	Cleared	Reported	Cleared	Reported	Cleared	Reported	Cleared	Reported	Cleared	Reported	Cleared
Animal Cruelty	0	0	0	0	4	1	0	0	0	0	4	1
Arson	2	0	0	0	3	1	0	0	0	0	5	1
Assault Offenses	0	0	56	43	280	115	34	20	0	0	370	178
Bribery	0	0	1	1	0	0	0	0	0	0	1	1
Burglary/Breaking and Entering	3	0	103	13	205	8	32	2	0	0	343	23
Counterfeiting/Forgery	3	0	22	4	124	6	1	0	0	0	150	10
Destruction/Damage/Vandalism Of Property	0	0	28	4	240	3	22	4	0	0	290	11
Drug/Narcotic Offenses	9	4	46	43	436	204	93	86	1	0	585	337
Extortion/Blackmail	0	0	0	0	0	0	2	0	0	0	2	0
Fraud Offenses	0	0	38	2	124	7	57	0	2	0	221	9
Gambling Offenses	0	0	0	0	0	0	0	0	0	0	0	0
Homicide Offenses	0	0	0	0	0	0	0	0	0	0	0	0
Human Trafficking	0	0	0	0	1	0	0	0	0	0	1	0
Kidnapping/Abduction	0	0	2	1	7	2	1	0	0	0	10	3
Larceny/Theft Offenses	5	0	142	16	873	108	100	24	0	0	1120	148
Motor Vehicle Theft	0	0	13	2	62	1	4	0	0	0	79	3
Pornography/Obscene Material	21	20	1	0	6	0	0	0	101	101	129	121
Prostitution Offenses	0	0	0	0	0	0	0	0	0	0	0	0
Robbery	0	0	2	0	30	6	0	0	0	0	32	6
Sex Offenses, Forcible	4	0	5	0	37	2	4	0	0	0	50	2
Sex Offenses, Nonforcible	0	0	4	3	1	0	0	0	0	0	5	3
Stolen Property Offenses (Receiving, etc.)	0	0	26	8	97	8	1	1	0	0	124	17
Weapon Law Violations	0	0	10	10	23	10	1	1	0	0	34	21
Total	47	24	499	150	2553	482	352	138	104	101	3555	895

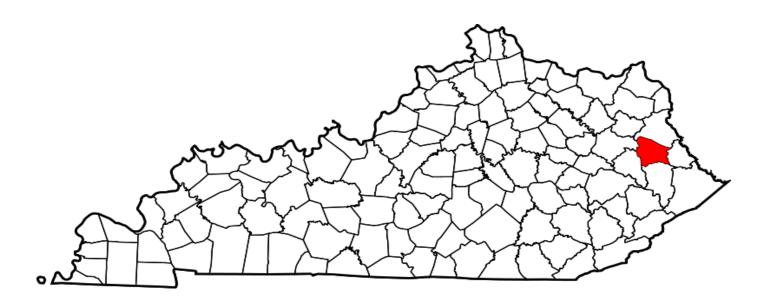
### Johnson County

### A CRIME IS COMMITTED IN JOHNSON COUNTY APPROXIMATELY EVERY 17 HOURS

#### FULL TIME SWORN LAW ENFORCEMENT EMPLOYEES

Agency	Male	Female	Total
STATE POLICE	73	1	74
JOHNSON COUNTY SHERIFF'S OFFICE	11	0	11
PAINTSVILLE POLICE DEPARTMENT	10	0	10

\*\*Kentucky State Police Troopers may be assigned to multiple counties per post.



County Seat: Paintsville Population: 22,978 Registered Sex Offenders: 60

## JOHNSON COUNTY

Group A Offenses	State	Police	She	eriff	Paint	sville	All Other	Agencies	То	otal
By Category	Offe	nses	Offe	nses	Offe	nses	Offe	nses	Offe	nses
by category	Reported	Cleared	Reported	Cleared	Reported	Cleared	Reported	Cleared	Reported	Cleared
Animal Cruelty	0	0	0	0	0	0	0	0	0	0
Arson	2	0	1	0	0	0	0	0	3	0
Assault Offenses	15	13	28	7	17	6	0	0	60	26
Bribery	0	0	1	0	0	0	0	0	1	0
Burglary/Breaking and Entering	7	0	11	1	9	0	0	0	27	1
Counterfeiting/Forgery	7	1	3	0	1	1	0	0	11	2
Destruction/Damage/Vandalism Of Property	2	1	7	1	10	3	0	0	19	5
Drug/Narcotic Offenses	59	33	64	12	50	14	0	0	173	59
Extortion/Blackmail	0	0	0	0	0	0	0	0	0	0
Fraud Offenses	15	2	2	0	4	0	0	0	21	2
Gambling Offenses	0	0	0	0	0	0	0	0	0	0
Homicide Offenses	0	0	0	0	0	0	0	0	0	0
Human Trafficking	0	0	0	0	0	0	0	0	0	0
Kidnapping/Abduction	0	0	0	0	0	0	0	0	0	0
Larceny/Theft Offenses	14	9	41	0	51	6	1	0	107	15
Motor Vehicle Theft	3	1	9	0	5	0	0	0	17	1
Pornography/Obscene Material	2	1	1	0	0	0	0	0	3	1
Prostitution Offenses	0	0	0	0	0	0	0	0	0	0
Robbery	0	0	0	0	0	0	0	0	0	0
Sex Offenses, Forcible	26	17	0	0	3	0	0	0	29	17
Sex Offenses, Nonforcible	2	0	1	0	1	0	0	0	4	0
Stolen Property Offenses (Receiving, etc.)	5	4	6	0	6	1	0	0	17	5
Weapon Law Violations	0	0	2	0	0	0	0	0	2	0
Total	159	82	177	21	157	31	1	0	494	134

### Kenton County

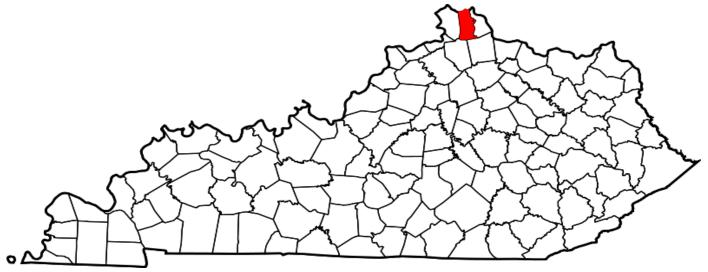
### A CRIME IS COMMITTED IN KENTON COUNTY APPROXIMATELY EVERY 60 MINUTES

#### FULL TIME SWORN LAW ENFORCEMENT EMPLOYEES

Agency	Male	Female	Total
STATE POLICE	34	0	34
KENTON COUNTY SHERIFF'S OFFICE	59	1	60
COVINGTON POLICE DEPARTMENT	103	5	108
EDGEWOOD POLICE DEPARTMENT	14	1	15
ELSMERE POLICE DEPARTMENT	11	2	13
ERLANGER POLICE DEPARTMENT	36	3	39
FORT MITCHELL POLICE DEPARTMENT	13	1	14
FORT WRIGHT POLICE DEPARTMENT	13	0	13
INDEPENDENCE POLICE DEPARTMENT	27	1	28
KENTON CO. POLICE DEPARTMENT	32	1	33
LAKESIDE PARK POLICE DEPARTMENT	9	2	11
LUDLOW POLICE DEPARTMENT	12	0	12
NORTHERN KY TASK FORCE	2	0	2
PARK HILLS POLICE DEPARTMENT	6	1	7
TAYLOR MILL POLICE DEPARTMENT	9	2	11
VILLA HILLS POLICE DEPARTMENT	8	0	8

\*\*Kentucky State Police Troopers may be assigned to multiple counties per post.

\*\*Northern KY Drug Strike Force covers multiple counties.



County Seat: Independence Population: 164,945 Registered Sex Offenders: 295

## KENTON COUNTY

Group A Offenses	State	Police	She	eriff	Covii	ngton	Elsr	nere	Erla	nger	Fort \	Wright
By Category	Offe	nses										
by category	Reported	Cleared										
Animal Cruelty	0	0	0	0	0	0	0	0	0	0	0	0
Arson	0	0	0	0	6	0	2	0	2	1	0	0
Assault Offenses	3	2	49	8	742	225	74	32	130	67	37	22
Bribery	0	0	0	0	1	0	0	0	0	0	0	0
Burglary/Breaking and Entering	0	0	0	0	293	73	30	4	45	8	12	2
Counterfeiting/Forgery	1	1	2	1	92	67	2	2	17	5	8	6
Destruction/Damage/Vandalism Of Property	0	0	4	2	474	47	73	5	97	8	24	3
Drug/Narcotic Offenses	2	0	9	5	1306	1172	58	58	259	252	103	54
Extortion/Blackmail	0	0	1	0	0	0	0	0	1	0	0	0
Fraud Offenses	3	3	0	0	154	48	16	2	43	12	18	6
Gambling Offenses	0	0	0	0	0	0	0	0	0	0	0	0
Homicide Offenses	1	0	0	0	3	2	2	0	1	1	0	0
Human Trafficking	0	0	0	0	2	1	0	0	0	0	0	0
Kidnapping/Abduction	0	0	0	0	25	9	1	0	4	0	0	0
Larceny/Theft Offenses	1	0	6	1	1058	200	105	13	297	63	84	16
Motor Vehicle Theft	0	0	0	0	130	13	12	2	25	6	6	3
Pornography/Obscene Material	0	0	0	0	6	2	0	0	4	1	1	0
Prostitution Offenses	0	0	0	0	3	3	0	0	1	1	0	0
Robbery	0	0	2	0	108	60	4	0	18	11	10	5
Sex Offenses, Forcible	5	3	2	0	77	52	20	5	24	8	1	0
Sex Offenses, Nonforcible	0	0	0	0	5	2	1	0	3	2	1	0
Stolen Property Offenses (Receiving, etc.)	0	0	4	3	114	50	5	5	13	5	9	3
Weapon Law Violations	0	0	5	2	59	51	0	0	5	4	2	0
Total	16	9	84	22	4658	2077	405	128	989	455	316	120

## KENTON COUNTY

Group A Offenses	Kenton	Co. PD	Park	Hills	Lud	llow	Lakesi	de Park	Taylo	or Mill	Villa	Hills
By Category	Offe	nses										
by category	Reported	Cleared										
Animal Cruelty	0	0	0	0	0	0	0	0	0	0	0	0
Arson	3	2	1	0	5	0	0	0	0	0	0	0
Assault Offenses	76	54	18	4	79	15	18	16	60	33	18	8
Bribery	1	1	0	0	0	0	0	0	0	0	0	0
Burglary/Breaking and Entering	50	12	8	1	22	0	7	1	9	1	3	1
Counterfeiting/Forgery	70	54	0	0	0	0	5	2	4	2	1	1
Destruction/Damage/Vandalism Of Property	42	3	15	2	38	2	19	1	13	2	16	0
Drug/Narcotic Offenses	154	138	18	17	39	38	29	29	54	46	3	3
Extortion/Blackmail	0	0	0	0	0	0	0	0	0	0	0	0
Fraud Offenses	36	12	8	0	14	0	15	2	12	0	6	1
Gambling Offenses	0	0	0	0	0	0	0	0	0	0	0	0
Homicide Offenses	0	0	0	0	0	0	0	0	0	0	0	0
Human Trafficking	0	0	0	0	0	0	0	0	0	0	0	0
Kidnapping/Abduction	6	3	1	0	0	0	0	0	3	3	0	0
Larceny/Theft Offenses	92	15	24	1	82	6	116	35	34	7	26	5
Motor Vehicle Theft	6	2	4	0	11	2	5	0	3	0	2	1
Pornography/Obscene Material	11	3	0	0	0	0	0	0	0	0	0	0
Prostitution Offenses	0	0	0	0	0	0	0	0	0	0	0	0
Robbery	1	0	1	0	3	1	5	4	1	0	0	0
Sex Offenses, Forcible	14	9	3	0	15	0	5	3	2	0	0	0
Sex Offenses, Nonforcible	3	0	1	0	0	0	1	1	0	0	0	0
Stolen Property Offenses (Receiving, etc.)	15	8	3	2	0	0	2	2	5	2	1	1
Weapon Law Violations	8	7	1	0	0	0	0	0	2	2	0	0
Total	588	323	106	27	308	64	227	96	202	98	76	21

## KENTON COUNTY

Group A Offenses	Fort M	litchell	Edge	wood	Indepe	ndence	Norther	n KY TF	All Other	Agencies	То	tal
By Category	Offe	nses	Offe	nses	Offe	nses	Offe	nses	Offe	nses	Offe	nses
by category	Reported	Cleared	Reported	Cleared	Reported	Cleared	Reported	Cleared	Reported	Cleared	Reported	Cleared
Animal Cruelty	0	0	0	0	0	0	0	0	0	0	0	0
Arson	2	0	0	0	1	0	0	0	0	0	22	3
Assault Offenses	28	15	46	13	164	61	0	0	0	0	1542	575
Bribery	0	0	0	0	0	0	0	0	0	0	2	1
Burglary/Breaking and Entering	13	3	18	3	31	11	0	0	0	0	541	120
Counterfeiting/Forgery	38	3	33	32	6	1	0	0	0	0	279	177
Destruction/Damage/Vandalism Of Property	19	5	16	1	73	15	0	0	0	0	923	96
Drug/Narcotic Offenses	30	28	75	61	117	96	66	41	5	5	2327	2043
Extortion/Blackmail	0	0	0	0	1	0	0	0	0	0	3	0
Fraud Offenses	17	1	59	43	58	4	0	0	1	0	460	134
Gambling Offenses	0	0	0	0	0	0	0	0	0	0	0	0
Homicide Offenses	0	0	0	0	0	0	0	0	0	0	7	3
Human Trafficking	0	0	0	0	2	1	0	0	0	0	4	2
Kidnapping/Abduction	0	0	1	0	1	1	0	0	0	0	42	16
Larceny/Theft Offenses	78	16	70	19	147	30	1	1	0	0	2221	428
Motor Vehicle Theft	3	2	5	0	14	2	0	0	0	0	226	33
Pornography/Obscene Material	0	0	4	4	0	0	0	0	0	0	26	10
Prostitution Offenses	0	0	0	0	1	1	0	0	0	0	5	5
Robbery	4	3	0	0	4	3	0	0	0	0	161	87
Sex Offenses, Forcible	1	1	3	1	17	6	0	0	0	0	189	88
Sex Offenses, Nonforcible	0	0	0	0	3	0	0	0	0	0	18	5
Stolen Property Offenses (Receiving, etc.)	1	1	0	0	22	8	0	0	1	1	195	91
Weapon Law Violations	0	0	2	0	7	6	2	2	0	0	93	74
Total	234	78	332	177	669	246	69	44	7	6	9286	3991

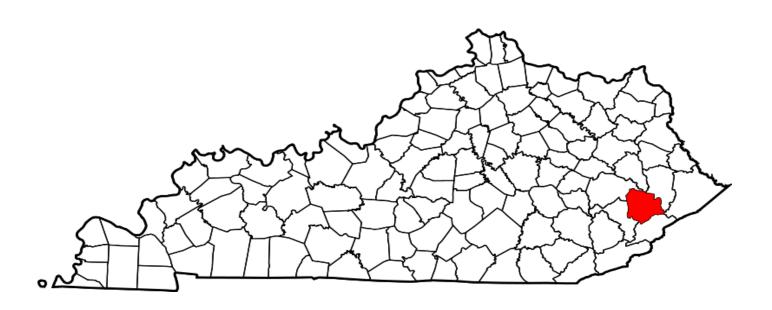
### Knott County

### A CRIME IS COMMITTED IN KNOTT COUNTY APPROXIMATELY EVERY 13 HOURS

#### FULL TIME SWORN LAW ENFORCEMENT EMPLOYEES

Agency	Male	Female	Total
STATE POLICE	38	1	39
KNOTT COUNTY SHERIFF'S OFFICE	6	0	6

\*\*Kentucky State Police Troopers may be assigned to multiple counties per post.



County Seat: Hindman Population: 15,544 Registered Sex Offenders: 32

## KNOTT COUNTY

Group A Offenses	State	Police	She	eriff	All Other	Agencies		-	То	tal
By Category	Offe	nses	Offe	nses	Offe	nses	Offe	nses	Offe	nses
by category	Reported	Cleared	Reported	Cleared	Reported	Cleared	Reported	Cleared	Reported	Cleared
Animal Cruelty	0	0	0	0	0	0			0	0
Arson	1	0	0	0	0	0			1	0
Assault Offenses	75	60	1	1	0	0			76	61
Bribery	0	0	0	0	0	0			0	0
Burglary/Breaking and Entering	33	2	2	0	0	0			35	2
Counterfeiting/Forgery	9	1	0	0	0	0			9	1
Destruction/Damage/Vandalism Of Property	21	9	0	0	0	0			21	9
Drug/Narcotic Offenses	211	120	18	18	0	0			229	138
Extortion/Blackmail	0	0	0	0	0	0			0	0
Fraud Offenses	1	1	0	0	0	0			1	1
Gambling Offenses	0	0	0	0	0	0			0	0
Homicide Offenses	2	2	0	0	0	0			2	2
Human Trafficking	0	0	0	0	0	0			0	0
Kidnapping/Abduction	1	1	0	0	0	0			1	1
Larceny/Theft Offenses	28	5	13	0	0	0			41	5
Motor Vehicle Theft	7	2	2	0	0	0			9	2
Pornography/Obscene Material	0	0	0	0	0	0			0	0
Prostitution Offenses	0	0	0	0	0	0			0	0
Robbery	0	0	0	0	0	0			0	0
Sex Offenses, Forcible	117	113	0	0	0	0			117	113
Sex Offenses, Nonforcible	79	79	0	0	0	0			79	79
Stolen Property Offenses (Receiving, etc.)	12	0	0	0	0	0			12	0
Weapon Law Violations	20	14	0	0	0	0			20	14
Total	617	409	36	19	0	0	0	0	653	428

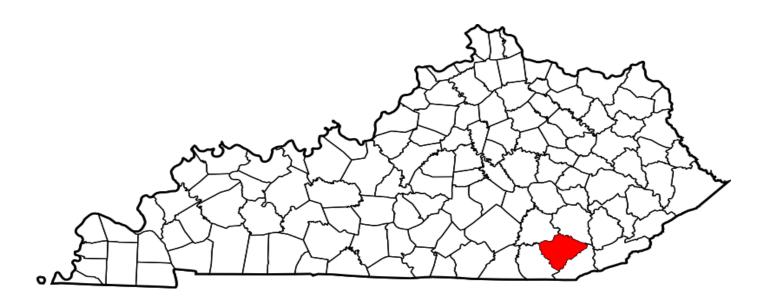
## Knox County

### A CRIME IS COMMITTED IN KNOX COUNTY APPROXIMATELY EVERY 6 HOURS

#### FULL TIME SWORN LAW ENFORCEMENT EMPLOYEES

Agency	Male	Female	Total
STATE POLICE	38	1	39
KNOX COUNTY SHERIFF'S OFFICE	6	0	6
BARBOURVILLE POLICE DEPARTMENT	11	0	11

\*\*Kentucky State Police Troopers may be assigned to multiple counties per post.



County Seat: Barbourville Population: 31,687 Registered Sex Offenders: 81

## KNOX COUNTY

Group A Offenses	State	Police	She	eriff	Barbo	urville	All Other	Agencies	То	tal
By Category	Offe	nses	Offe	nses	Offe	nses	Offe	nses	Offe	nses
by category	Reported	Cleared	Reported	Cleared	Reported	Cleared	Reported	Cleared	Reported	Cleared
Animal Cruelty	0	0	0	0	0	0	0	0	0	0
Arson	0	0	1	1	0	0	0	0	1	1
Assault Offenses	56	46	54	34	40	35	0	0	150	115
Bribery	0	0	0	0	0	0	0	0	0	0
Burglary/Breaking and Entering	37	4	49	9	17	8	8	3	111	24
Counterfeiting/Forgery	2	1	2	1	14	11	4	0	22	13
Destruction/Damage/Vandalism Of Property	19	6	31	8	14	9	10	3	74	26
Drug/Narcotic Offenses	135	77	170	79	141	121	45	40	491	317
Extortion/Blackmail	0	0	0	0	0	0	0	0	0	0
Fraud Offenses	20	12	7	0	32	6	6	1	65	19
Gambling Offenses	0	0	0	0	0	0	0	0	0	0
Homicide Offenses	5	5	1	1	0	0	0	0	6	6
Human Trafficking	0	0	0	0	0	0	0	0	0	0
Kidnapping/Abduction	1	1	0	0	4	4	0	0	5	5
Larceny/Theft Offenses	44	9	57	3	37	14	28	8	166	34
Motor Vehicle Theft	27	4	24	3	13	3	2	0	66	10
Pornography/Obscene Material	8	1	1	0	0	0	0	0	9	1
Prostitution Offenses	0	0	0	0	0	0	0	0	0	0
Robbery	0	0	4	2	3	1	1	1	8	4
Sex Offenses, Forcible	44	11	2	0	0	0	0	0	46	11
Sex Offenses, Nonforcible	6	3	0	0	0	0	1	0	7	3
Stolen Property Offenses (Receiving, etc.)	11	7	9	4	1	0	1	1	22	12
Weapon Law Violations	3	2	21	2	11	10	3	3	38	17
Total	418	189	433	147	327	222	109	60	1287	618

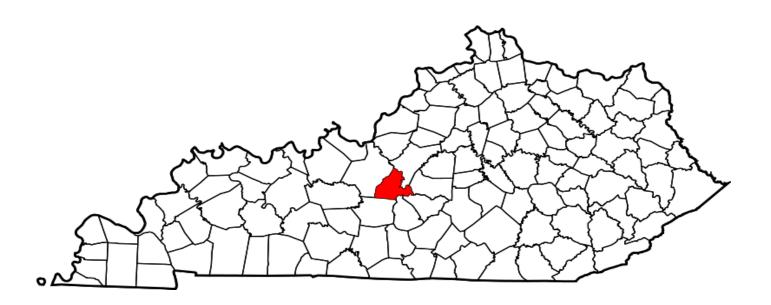
### Larue County

### A CRIME IS COMMITTED IN LARUE COUNTY APPROXIMATELY EVERY 22 HOURS

#### FULL TIME SWORN LAW ENFORCEMENT EMPLOYEES

Agency	Male	Female	Total
STATE POLICE	65	0	65
LARUE COUNTY SHERIFF'S OFFICE	5	0	5
HODGENVILLE POLICE DEPARTMENT	7	0	7

\*\*Kentucky State Police Troopers may be assigned to multiple counties per post.



County Seat: Hodgenville Population: 14,096 Registered Sex Offenders: 79

## LARUE COUNTY

Group A Offenses	State	Police	She	eriff	Hodge	enville	All Other	Agencies	То	tal
By Category	Offe	nses	Offe	nses	Offe	nses	Offe	nses	Offe	nses
By Calegoly	Reported	Cleared	Reported	Cleared	Reported	Cleared	Reported	Cleared	Reported	Cleared
Animal Cruelty	0	0	1	0	0	0	0	0	1	0
Arson	0	0	1	1	0	0	0	0	1	1
Assault Offenses	29	29	14	13	18	14	0	0	61	42
Bribery	0	0	0	0	0	0	0	0	0	0
Burglary/Breaking and Entering	6	3	9	1	4	0	0	0	19	4
Counterfeiting/Forgery	0	0	0	0	1	0	0	0	1	0
Destruction/Damage/Vandalism Of Property	5	4	8	4	13	3	0	0	26	11
Drug/Narcotic Offenses	17	15	72	72	70	64	15	6	174	157
Extortion/Blackmail	0	0	0	0	0	0	0	0	0	0
Fraud Offenses	2	1	0	0	4	0	1	0	7	1
Gambling Offenses	0	0	0	0	0	0	0	0	0	0
Homicide Offenses	0	0	1	1	0	0	0	0	1	1
Human Trafficking	0	0	0	0	0	0	0	0	0	0
Kidnapping/Abduction	1	1	0	0	0	0	0	0	1	1
Larceny/Theft Offenses	4	4	20	2	15	4	0	0	39	10
Motor Vehicle Theft	0	0	7	0	3	2	0	0	10	2
Pornography/Obscene Material	1	1	0	0	5	5	0	0	6	6
Prostitution Offenses	0	0	0	0	0	0	0	0	0	0
Robbery	0	0	0	0	0	0	0	0	0	0
Sex Offenses, Forcible	4	4	1	1	1	0	0	0	6	5
Sex Offenses, Nonforcible	0	0	0	0	0	0	0	0	0	0
Stolen Property Offenses (Receiving, etc.)	2	2	2	1	3	1	2	2	9	6
Weapon Law Violations	4	4	4	4	7	7	4	3	19	18
Total	75	68	140	100	144	100	22	11	381	265

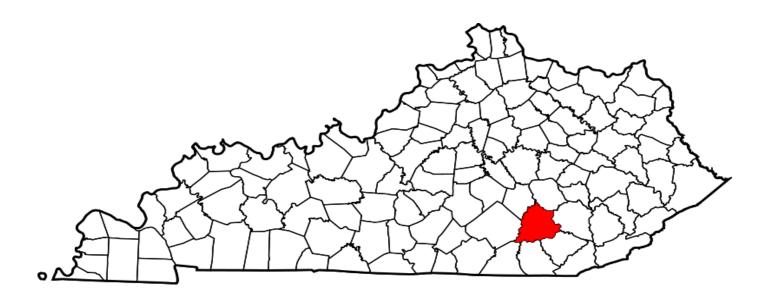
## Laurel County

### A CRIME IS COMMITTED IN LAUREL COUNTY APPROXIMATELY EVERY 3 HOURS

#### FULL TIME SWORN LAW ENFORCEMENT EMPLOYEES

Agency	Male	Female	Total
STATE POLICE	52	3	55
LAUREL COUNTY SHERIFF'S OFFICE	25	0	25
LONDON POLICE DEPARTMENT	31	1	32

\*\*Kentucky State Police Troopers may be assigned to multiple counties per post.



County Seat: London Population: 60,250 Registered Sex Offenders: 142

## LAUREL COUNTY

Group A Offenses	State	Police	She	eriff	Lond	on PD	All Other	Agencies	Тс	otal
By Category	Offe	nses	Offe	nses	Offe	nses	Offe	nses	Offe	nses
by category	Reported	Cleared	Reported	Cleared	Reported	Cleared	Reported	Cleared	Reported	Cleared
Animal Cruelty	1	0	2	0	1	0	0	0	4	0
Arson	5	1	3	0	0	0	0	0	8	1
Assault Offenses	59	58	50	27	37	20	3	3	149	108
Bribery	0	0	0	0	0	0	0	0	0	0
Burglary/Breaking and Entering	37	8	139	7	44	7	0	0	220	22
Counterfeiting/Forgery	33	25	32	4	41	13	0	0	106	42
Destruction/Damage/Vandalism Of Property	9	5	65	6	59	16	1	0	134	27
Drug/Narcotic Offenses	441	398	92	10	211	154	14	12	758	574
Extortion/Blackmail	0	0	0	0	0	0	0	0	0	0
Fraud Offenses	17	9	31	2	27	2	1	1	76	14
Gambling Offenses	0	0	0	0	0	0	0	0	0	0
Homicide Offenses	0	0	9	4	1	1	0	0	10	5
Human Trafficking	0	0	0	0	0	0	0	0	0	0
Kidnapping/Abduction	1	1	4	0	2	0	0	0	7	1
Larceny/Theft Offenses	57	9	250	3	308	127	2	0	617	139
Motor Vehicle Theft	18	0	69	3	23	2	0	0	110	5
Pornography/Obscene Material	9	9	0	0	0	0	0	0	9	9
Prostitution Offenses	0	0	0	0	0	0	0	0	0	0
Robbery	1	0	11	0	6	0	0	0	18	0
Sex Offenses, Forcible	13	10	7	0	34	1	0	0	54	11
Sex Offenses, Nonforcible	0	0	3	1	10	0	0	0	13	1
Stolen Property Offenses (Receiving, etc.)	17	9	11	7	17	9	4	4	49	29
Weapon Law Violations	22	22	9	4	11	10	1	1	43	37
Total	740	564	787	78	832	362	26	21	2385	1025

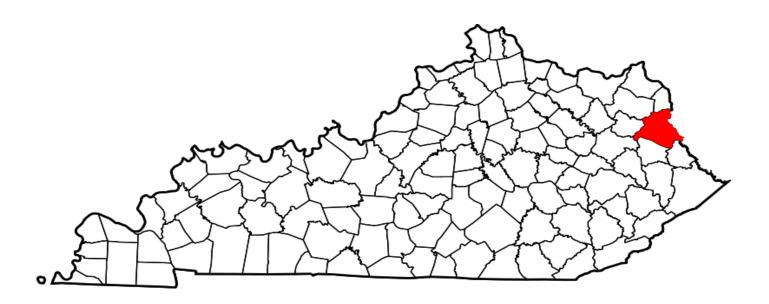
### Lawrence County

### A CRIME IS COMMITTED IN LAWRENCE COUNTY APPROXIMATELY EVERY 24 HOURS

#### FULL TIME SWORN LAW ENFORCEMENT EMPLOYEES

Agency	Male	Female	Total
STATE POLICE	33	0	33
LAWRENCE COUNTY SHERIFF'S OFFICE	6	0	6
LOUISA POLICE DEPARTMENT	6	0	6

\*\*Kentucky State Police Troopers may be assigned to multiple counties per post.



County Seat: Louisa Population: 15,863 Registered Sex Offenders: 42

### LAWRENCE COUNTY

Group A Offenses	State	Police	She	eriff	Lou	uisa	All Other	Agencies	То	otal
By Category	Offe	nses	Offe	nses	Offe	nses	Offe	nses	Offe	nses
by category	Reported	Cleared	Reported	Cleared	Reported	Cleared	Reported	Cleared	Reported	Cleared
Animal Cruelty	0	0	0	0	0	0	0	0	0	0
Arson	0	0	0	0	0	0	0	0	0	0
Assault Offenses	4	4	9	4	20	4	0	0	33	12
Bribery	0	0	0	0	0	0	0	0	0	0
Burglary/Breaking and Entering	4	1	29	4	12	3	0	0	45	8
Counterfeiting/Forgery	0	0	0	0	0	0	0	0	0	0
Destruction/Damage/Vandalism Of Property	3	0	5	0	4	0	0	0	12	0
Drug/Narcotic Offenses	17	4	18	8	75	39	0	0	110	51
Extortion/Blackmail	0	0	0	0	0	0	0	0	0	0
Fraud Offenses	2	0	4	3	41	1	0	0	47	4
Gambling Offenses	0	0	0	0	0	0	0	0	0	0
Homicide Offenses	2	2	0	0	0	0	0	0	2	2
Human Trafficking	0	0	0	0	0	0	0	0	0	0
Kidnapping/Abduction	0	0	0	0	0	0	0	0	0	0
Larceny/Theft Offenses	8	1	16	1	18	5	0	0	42	7
Motor Vehicle Theft	3	1	16	0	4	0	0	0	23	1
Pornography/Obscene Material	0	0	0	0	0	0	0	0	0	0
Prostitution Offenses	0	0	0	0	0	0	0	0	0	0
Robbery	0	0	1	0	0	0	0	0	1	0
Sex Offenses, Forcible	14	9	0	0	0	0	0	0	14	9
Sex Offenses, Nonforcible	0	0	2	2	0	0	0	0	2	2
Stolen Property Offenses (Receiving, etc.)	1	1	3	1	1	0	0	0	5	2
Weapon Law Violations	1	1	2	0	0	0	0	0	3	1
Total	59	24	105	23	175	52	0	0	339	99

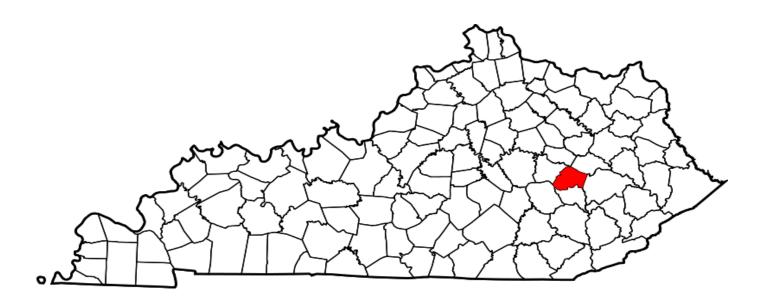
# Lee County

### A CRIME IS COMMITTED IN LEE COUNTY APPROXIMATELY EVERY 2.5 DAYS

#### FULL TIME SWORN LAW ENFORCEMENT EMPLOYEES

Agency	Male	Female	Total
STATE POLICE	38	1	39
LEE COUNTY SHERIFF'S OFFICE	5	0	5
BEATTYVILLE POLICE DEPARTMENT	5	0	5

\*\*Kentucky State Police Troopers may be assigned to multiple counties per post.



County Seat: Beattyville Population: 6,580 Registered Sex Offenders: 85

## LEE COUNTY

Group A Offenses	State	Police	She	eriff	Beatt	yville	All Other	Agencies	То	tal
By Category	Offe	nses	Offe	nses	Offe	nses	Offe	nses	Offe	nses
by category	Reported	Cleared	Reported	Cleared	Reported	Cleared	Reported	Cleared	Reported	Cleared
Animal Cruelty	0	0	0	0	0	0	0	0	0	0
Arson	1	0	0	0	0	0	0	0	1	0
Assault Offenses	5	3	0	0	4	4	0	0	9	7
Bribery	0	0	0	0	0	0	0	0	0	0
Burglary/Breaking and Entering	4	0	0	0	6	1	0	0	10	1
Counterfeiting/Forgery	1	0	0	0	0	0	0	0	1	0
Destruction/Damage/Vandalism Of Property	0	0	0	0	3	1	0	0	3	1
Drug/Narcotic Offenses	40	20	0	0	23	22	0	0	63	42
Extortion/Blackmail	0	0	0	0	0	0	0	0	0	0
Fraud Offenses	2	1	0	0	0	0	1	0	3	1
Gambling Offenses	0	0	0	0	0	0	0	0	0	0
Homicide Offenses	3	3	0	0	0	0	0	0	3	3
Human Trafficking	0	0	0	0	0	0	0	0	0	0
Kidnapping/Abduction	1	1	0	0	0	0	0	0	1	1
Larceny/Theft Offenses	2	1	1	0	4	2	2	2	9	5
Motor Vehicle Theft	0	0	1	0	5	0	0	0	6	0
Pornography/Obscene Material	0	0	0	0	0	0	0	0	0	0
Prostitution Offenses	0	0	0	0	0	0	0	0	0	0
Robbery	0	0	0	0	0	0	0	0	0	0
Sex Offenses, Forcible	10	4	0	0	1	1	0	0	11	5
Sex Offenses, Nonforcible	0	0	0	0	0	0	0	0	0	0
Stolen Property Offenses (Receiving, etc.)	2	2	1	1	2	2	0	0	5	5
Weapon Law Violations	0	0	0	0	4	3	0	0	4	3
Total	71	35	3	1	52	36	3	2	129	74

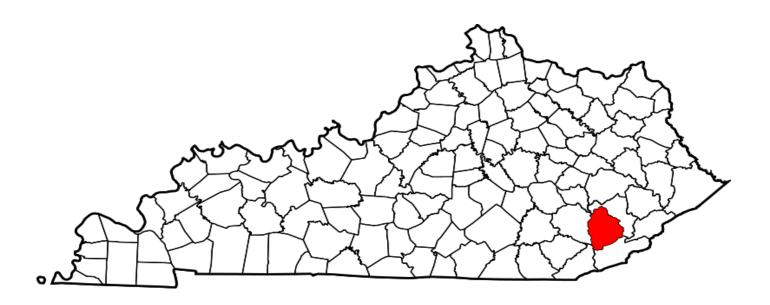
# Leslie County

### A CRIME IS COMMITTED IN LESLIE COUNTY APPROXIMATELY EVERY 4 DAYS

#### FULL TIME SWORN LAW ENFORCEMENT EMPLOYEES

Agency	Male	Female	Total
STATE POLICE	38	1	39
LESLIE COUNTY SHERIFF'S OFFICE	6	0	6
HYDEN POLICE DEPARTMENT	1	0	1

\*\*Kentucky State Police Troopers may be assigned to multiple counties per post.



County Seat: Hyden Population: 10,538 Registered Sex Offenders: 43

## LESLIE COUNTY

Group A Offenses	State	Police	She	eriff	Hy	den	All Other	Agencies	То	otal
By Category	Offe	nses	Offe	nses	Offe	nses	Offe	nses	Offe	nses
by category	Reported	Cleared	Reported	Cleared	Reported	Cleared	Reported	Cleared	Reported	Cleared
Animal Cruelty	0	0	0	0	0	0	0	0	0	0
Arson	3	0	0	0	0	0	0	0	3	0
Assault Offenses	2	0	4	2	0	0	0	0	6	2
Bribery	0	0	0	0	0	0	0	0	0	0
Burglary/Breaking and Entering	6	3	5	3	0	0	0	0	11	6
Counterfeiting/Forgery	0	0	0	0	0	0	0	0	0	0
Destruction/Damage/Vandalism Of Property	2	0	4	3	0	0	0	0	6	3
Drug/Narcotic Offenses	32	9	2	2	0	0	0	0	34	11
Extortion/Blackmail	0	0	0	0	0	0	0	0	0	0
Fraud Offenses	0	0	0	0	0	0	0	0	0	0
Gambling Offenses	0	0	0	0	0	0	0	0	0	0
Homicide Offenses	0	0	1	0	0	0	0	0	1	0
Human Trafficking	0	0	0	0	0	0	0	0	0	0
Kidnapping/Abduction	1	0	0	0	0	0	0	0	1	0
Larceny/Theft Offenses	6	1	8	3	0	0	0	0	14	4
Motor Vehicle Theft	1	0	3	0	0	0	0	0	4	0
Pornography/Obscene Material	0	0	0	0	0	0	0	0	0	0
Prostitution Offenses	0	0	0	0	0	0	0	0	0	0
Robbery	0	0	0	0	0	0	0	0	0	0
Sex Offenses, Forcible	4	1	0	0	0	0	0	0	4	1
Sex Offenses, Nonforcible	1	0	0	0	0	0	0	0	1	0
Stolen Property Offenses (Receiving, etc.)	1	1	0	0	0	0	0	0	1	1
Weapon Law Violations	0	0	0	0	0	0	0	0	0	0
Total	59	15	27	13	0	0	0	0	86	28

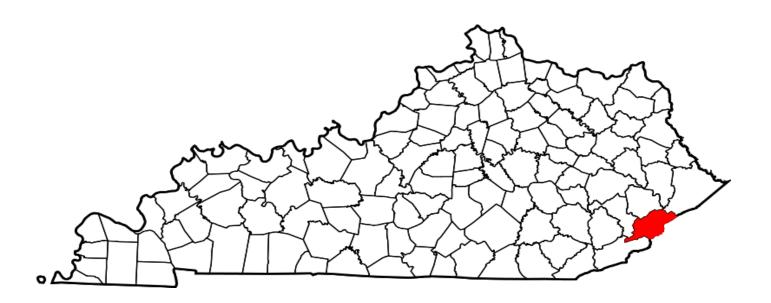
## Letcher County

#### A CRIME IS COMMITTED IN LETCHER COUNTY APPROXIMATELY EVERY 13 HOURS

#### FULL TIME SWORN LAW ENFORCEMENT EMPLOYEES

Agency	Male	Female	Total
STATE POLICE	38	1	39
LETCHER COUNTY SHERIFF'S OFFICE	3	1	4
JENKINS POLICE DEPARTMENT	3	0	3
FLEMING-NEON POLICE DEPARTMENT	2	0	2
WHITESBURG POLICE DEPARTMENT	4	1	5

\*\*Kentucky State Police Troopers may be assigned to multiple counties per post.



County Seat: Whitesburg Population: 22,773 Registered Sex Offenders: 48

## LETCHER COUNTY

Group A Offenses	State	Police	She	eriff	Jen	kins	Flemin	g-Neon	Whites	ourg PD	All Other	Agencies	То	tal
By Category	Offe	nses	Offe	nses	Offe	nses								
by category	Reported	Cleared	Reported	Cleared	Reported	Cleared								
Animal Cruelty	0	0	2	2	0	0	0	0	0	0	0	0	2	2
Arson	1	0	1	0	0	0	0	0	0	0	0	0	2	0
Assault Offenses	45	32	9	7	0	0	0	0	8	2	0	0	62	41
Bribery	0	0	0	0	0	0	0	0	0	0	0	0	0	0
Burglary/Breaking and Entering	19	1	7	1	0	0	0	0	4	4	0	0	30	6
Counterfeiting/Forgery	0	0	0	0	0	0	0	0	7	6	0	0	7	6
Destruction/Damage/Vandalism Of Property	9	5	3	1	0	0	0	0	2	2	0	0	14	8
Drug/Narcotic Offenses	118	67	21	19	0	0	0	0	31	10	0	0	170	96
Extortion/Blackmail	0	0	0	0	0	0	0	0	0	0	0	0	0	0
Fraud Offenses	44	44	3	0	0	0	0	0	0	0	0	0	47	44
Gambling Offenses	0	0	0	0	0	0	0	0	0	0	0	0	0	0
Homicide Offenses	1	0	0	0	0	0	0	0	0	0	0	0	1	0
Human Trafficking	0	0	0	0	0	0	0	0	0	0	0	0	0	0
Kidnapping/Abduction	0	0	0	0	0	0	0	0	0	0	0	0	0	0
Larceny/Theft Offenses	18	6	13	3	0	0	0	0	13	12	0	0	44	21
Motor Vehicle Theft	8	2	3	0	0	0	0	0	1	1	0	0	12	3
Pornography/Obscene Material	220	218	0	0	0	0	0	0	0	0	0	0	220	218
Prostitution Offenses	0	0	0	0	0	0	0	0	0	0	0	0	0	0
Robbery	2	0	1	0	0	0	0	0	2	1	0	0	5	1
Sex Offenses, Forcible	13	6	2	0	0	0	0	0	0	0	0	0	15	6
Sex Offenses, Nonforcible	1	0	1	0	0	0	0	0	0	0	0	0	2	0
Stolen Property Offenses (Receiving, etc.)	4	2	1	1	0	0	0	0	0	0	0	0	5	3
Weapon Law Violations	6	4	1	1	0	0	0	0	0	0	0	0	7	5
Total	509	387	68	35	0	0	0	0	68	38	0	0	645	460

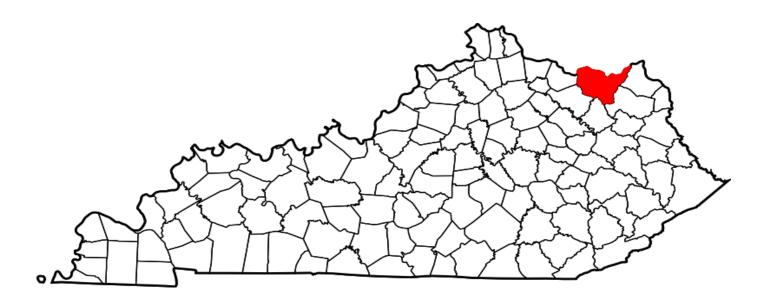
## Lewis County

#### A CRIME IS COMMITTED IN LEWIS COUNTY APPROXIMATELY EVERY 3.5 DAYS

#### FULL TIME SWORN LAW ENFORCEMENT EMPLOYEES

Agency	Male	Female	Total
STATE POLICE	58	3	61
LEWIS COUNTY SHERIFF'S OFFICE	5	0	5
VANCEBURG POLICE DEPARTMENT	6	0	6

\*\*Kentucky State Police Troopers may be assigned to multiple counties per post.



County Seat: Vanceburg Population: 13,442 Registered Sex Offenders: 30

## LEWIS COUNTY

Group A Offenses	State	Police	She	eriff	Vanc	eburg	All Other	Agencies	То	tal
By Category	Offe	nses	Offe	nses	Offe	nses	Offe	nses	Offe	nses
By Calegory	Reported	Cleared	Reported	Cleared	Reported	Cleared	Reported	Cleared	Reported	Cleared
Animal Cruelty	0	0	0	0	0	0	0	0	0	0
Arson	0	0	0	0	0	0	0	0	0	0
Assault Offenses	4	3	2	2	1	0	0	0	7	5
Bribery	0	0	0	0	0	0	0	0	0	0
Burglary/Breaking and Entering	1	0	10	2	2	0	0	0	13	2
Counterfeiting/Forgery	0	0	0	0	1	1	0	0	1	1
Destruction/Damage/Vandalism Of Property	1	0	2	1	1	0	0	0	4	1
Drug/Narcotic Offenses	7	1	10	6	17	7	3	2	37	16
Extortion/Blackmail	0	0	0	0	0	0	0	0	0	0
Fraud Offenses	0	0	0	0	0	0	0	0	0	0
Gambling Offenses	0	0	0	0	0	0	0	0	0	0
Homicide Offenses	1	0	1	0	0	0	0	0	2	0
Human Trafficking	0	0	0	0	0	0	0	0	0	0
Kidnapping/Abduction	0	0	0	0	0	0	0	0	0	0
Larceny/Theft Offenses	0	0	5	1	3	1	0	0	8	2
Motor Vehicle Theft	1	1	1	0	0	0	0	0	2	1
Pornography/Obscene Material	2	1	0	0	0	0	0	0	2	1
Prostitution Offenses	0	0	0	0	0	0	0	0	0	0
Robbery	0	0	0	0	0	0	0	0	0	0
Sex Offenses, Forcible	12	8	0	0	1	0	0	0	13	8
Sex Offenses, Nonforcible	0	0	0	0	0	0	0	0	0	0
Stolen Property Offenses (Receiving, etc.)	1	0	3	3	1	1	0	0	5	4
Weapon Law Violations	0	0	2	2	1	0	0	0	3	2
Total	30	14	36	17	28	10	3	2	97	43

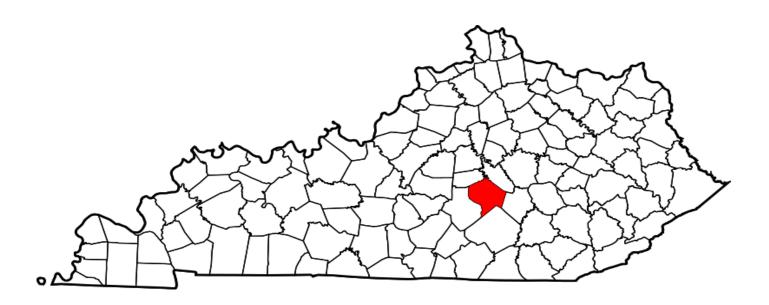
# Lincoln County

#### A CRIME IS COMMITTED IN LINCOLN COUNTY APPROXIMATELY EVERY 23 HOURS

#### FULL TIME SWORN LAW ENFORCEMENT EMPLOYEES

Agency	Male	Female	Total
STATE POLICE	38	1	39
LINCOLN COUNTY SHERIFF'S OFFICE	7	0	7
STANFORD POLICE DEPARTMENT	12	1	13

\*\*Kentucky State Police Troopers may be assigned to multiple counties per post.



County Seat: Stanford Population: 24,372 Registered Sex Offenders: 68

## LINCOLN COUNTY

Group A Offenses	State	Police	She	eriff	Star	ford	All Other	Agencies	То	tal
By Category	Offe	nses	Offe	nses	Offe	nses	Offe	nses	Offe	nses
by category	Reported	Cleared	Reported	Cleared	Reported	Cleared	Reported	Cleared	Reported	Cleared
Animal Cruelty	0	0	1	0	0	0	0	0	1	0
Arson	0	0	1	0	0	0	0	0	1	0
Assault Offenses	21	19	18	10	14	9	3	3	56	41
Bribery	0	0	0	0	0	0	0	0	0	0
Burglary/Breaking and Entering	9	3	29	12	11	5	1	1	50	21
Counterfeiting/Forgery	1	1	0	0	1	0	0	0	2	1
Destruction/Damage/Vandalism Of Property	5	4	1	1	5	1	0	0	11	6
Drug/Narcotic Offenses	24	15	34	25	22	18	10	10	90	68
Extortion/Blackmail	0	0	0	0	0	0	0	0	0	0
Fraud Offenses	2	2	0	0	23	10	0	0	25	12
Gambling Offenses	0	0	0	0	0	0	0	0	0	0
Homicide Offenses	0	0	0	0	1	1	0	0	1	1
Human Trafficking	0	0	0	0	0	0	0	0	0	0
Kidnapping/Abduction	0	0	0	0	0	0	0	0	0	0
Larceny/Theft Offenses	12	5	21	9	28	14	1	1	62	29
Motor Vehicle Theft	2	0	19	6	10	2	0	0	31	8
Pornography/Obscene Material	1	0	1	0	0	0	0	0	2	0
Prostitution Offenses	0	0	0	0	0	0	0	0	0	0
Robbery	0	0	1	1	1	1	1	1	3	3
Sex Offenses, Forcible	6	1	0	0	0	0	0	0	6	1
Sex Offenses, Nonforcible	0	0	0	0	0	0	0	0	0	0
Stolen Property Offenses (Receiving, etc.)	5	4	7	4	4	3	1	1	17	12
Weapon Law Violations	4	3	4	2	3	3	0	0	11	8
Total	92	57	137	70	123	67	17	17	369	211

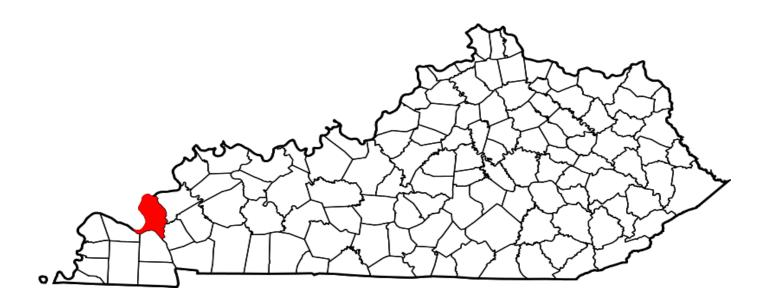
## Livingston County

#### A CRIME IS COMMITTED IN LIVINGSTON COUNTY APPROXIMATELY EVERY 24 HOURS

#### FULL TIME SWORN LAW ENFORCEMENT EMPLOYEES

Agency	Male	Female	Total
STATE POLICE	41	1	42
LIVINGSTON COUNTY SHERIFF'S OFFICE	5	0	5

\*\*Kentucky State Police Troopers may be assigned to multiple counties per post.



County Seat: Smithland Population: 9,269 Registered Sex Offenders: 30

### LIVINGSTON COUNTY

Group A Offenses	State	Police	She	eriff	All Other	Agencies		-	То	otal
By Category	Offe	nses	Offe	nses	Offe	nses	Offe	nses	Offe	nses
by category	Reported	Cleared	Reported	Cleared	Reported	Cleared	Reported	Cleared	Reported	Cleared
Animal Cruelty	0	0	0	0	0	0			0	0
Arson	0	0	0	0	0	0			0	0
Assault Offenses	32	28	26	11	0	0			58	39
Bribery	0	0	0	0	0	0			0	0
Burglary/Breaking and Entering	2	0	28	1	0	0			30	1
Counterfeiting/Forgery	3	2	3	1	0	0			6	3
Destruction/Damage/Vandalism Of Property	9	6	17	6	0	0			26	12
Drug/Narcotic Offenses	47	41	41	34	26	3			114	78
Extortion/Blackmail	0	0	0	0	0	0			0	0
Fraud Offenses	4	2	3	1	0	0			7	3
Gambling Offenses	0	0	0	0	0	0			0	0
Homicide Offenses	0	0	0	0	0	0			0	0
Human Trafficking	0	0	0	0	0	0			0	0
Kidnapping/Abduction	0	0	0	0	0	0			0	0
Larceny/Theft Offenses	15	5	35	7	0	0			50	12
Motor Vehicle Theft	0	0	8	1	0	0			8	1
Pornography/Obscene Material	0	0	2	2	0	0			2	2
Prostitution Offenses	0	0	0	0	0	0			0	0
Robbery	0	0	1	1	0	0			1	1
Sex Offenses, Forcible	6	4	2	1	0	0			8	5
Sex Offenses, Nonforcible	0	0	0	0	0	0			0	0
Stolen Property Offenses (Receiving, etc.)	10	10	2	0	0	0			12	10
Weapon Law Violations	7	5	4	3	0	0			11	8
Total	135	103	172	69	26	3	0	0	333	175

## Logan County

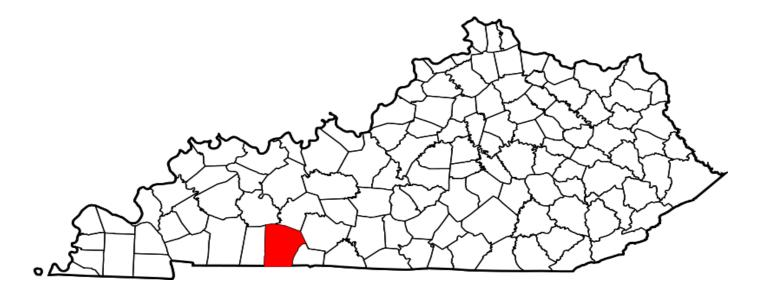
#### A CRIME IS COMMITTED IN LOGAN COUNTY APPROXIMATELY EVERY 5 HOURS

#### FULL TIME SWORN LAW ENFORCEMENT EMPLOYEES

Agency	Male	Female	Total
STATE POLICE	67	4	71
LOGAN COUNTY SHERIFF'S OFFICE	16	1	17
RUSSELLVILLE POLICE DEPARTMENT	18	2	20
AUBURN POLICE DEPARTMENT	2	0	2
LEWISBURG POLICE DEPARTMENT	1	0	1
ADAIRVILLE POLICE DEPARTMENT	1	0	1
SOUTH CENTRAL TASK FORCE	6	0	6

\*\*Kentucky State Police Troopers may be assigned to multiple counties per post.

\*\*South Central Kentucky Drug Task Force covers multiple counties.



County Seat: Russellville Population: 26,593 Registered Sex Offenders: 76

## LOGAN COUNTY

Group A Offenses	State	Police	She	eriff	Russe	ellville	Auk	ourn	Lewis	sburg
By Category	Offe	nses	Offe	nses	Offe	nses	Offe	nses	Offe	nses
By Calegoly	Reported	Cleared	Reported	Cleared	Reported	Cleared	Reported	Cleared	Reported	Cleared
Animal Cruelty	0	0	5	5	0	0	0	0	0	0
Arson	0	0	1	0	2	0	0	0	0	0
Assault Offenses	9	7	113	50	119	38	9	8	1	1
Bribery	0	0	0	0	0	0	0	0	0	0
Burglary/Breaking and Entering	0	0	70	8	56	14	3	1	2	0
Counterfeiting/Forgery	0	0	24	10	7	0	0	0	0	0
Destruction/Damage/Vandalism Of Property	3	2	35	11	95	10	6	0	2	0
Drug/Narcotic Offenses	4	4	196	182	169	111	3	3	2	2
Extortion/Blackmail	0	0	0	0	0	0	0	0	0	0
Fraud Offenses	0	0	16	4	16	1	1	0	0	0
Gambling Offenses	0	0	0	0	0	0	0	0	0	0
Homicide Offenses	1	0	0	0	3	1	0	0	0	0
Human Trafficking	0	0	0	0	0	0	0	0	0	0
Kidnapping/Abduction	0	0	7	6	4	1	0	0	0	0
Larceny/Theft Offenses	1	0	109	17	200	47	7	2	3	1
Motor Vehicle Theft	0	0	15	4	13	3	0	0	0	0
Pornography/Obscene Material	0	0	8	8	1	1	0	0	0	0
Prostitution Offenses	0	0	0	0	0	0	1	1	0	0
Robbery	0	0	2	1	8	2	1	1	0	0
Sex Offenses, Forcible	6	4	14	7	25	1	4	0	0	0
Sex Offenses, Nonforcible	1	1	2	0	1	0	0	0	0	0
Stolen Property Offenses (Receiving, etc.)	2	0	15	8	6	2	1	1	0	0
Weapon Law Violations	0	0	13	13	7	6	2	2	1	1
Total	27	18	645	334	732	238	38	19	11	5

## LOGAN COUNTY

Group A Offenses	South C	entral TF	Adairv	ille PD	All Other	Agencies		-	То	otal
By Category	Offe	nses	Offe	nses	Offe	nses	Offe	nses	Offe	nses
by category	Reported	Cleared	Reported	Cleared	Reported	Cleared	Reported	Cleared	Reported	Cleared
Animal Cruelty	0	0	0	0	0	0			5	5
Arson	0	0	0	0	0	0			3	0
Assault Offenses	0	0	0	0	0	0			251	104
Bribery	0	0	0	0	0	0			0	0
Burglary/Breaking and Entering	0	0	2	0	0	0			133	23
Counterfeiting/Forgery	0	0	1	0	0	0			32	10
Destruction/Damage/Vandalism Of Property	0	0	0	0	0	0			141	23
Drug/Narcotic Offenses	167	20	6	6	3	3			550	331
Extortion/Blackmail	0	0	0	0	0	0			0	0
Fraud Offenses	0	0	0	0	0	0			33	5
Gambling Offenses	0	0	0	0	0	0			0	0
Homicide Offenses	0	0	0	0	0	0			4	1
Human Trafficking	0	0	0	0	0	0			0	0
Kidnapping/Abduction	0	0	0	0	0	0			11	7
Larceny/Theft Offenses	1	0	2	0	0	0			323	67
Motor Vehicle Theft	0	0	0	0	0	0			28	7
Pornography/Obscene Material	0	0	0	0	0	0			9	9
Prostitution Offenses	0	0	0	0	0	0			1	1
Robbery	0	0	0	0	0	0			11	4
Sex Offenses, Forcible	0	0	0	0	0	0			49	12
Sex Offenses, Nonforcible	0	0	0	0	0	0			4	1
Stolen Property Offenses (Receiving, etc.)	0	0	0	0	0	0			24	11
Weapon Law Violations	0	0	1	1	0	0			24	23
Total	168	20	12	7	3	3	0	0	1636	644

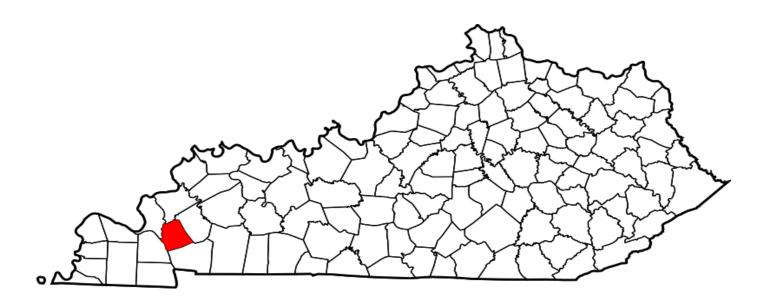
## Lyon County

#### A CRIME IS COMMITTED IN LYON COUNTY APPROXIMATELY EVERY 15 HOURS

#### FULL TIME SWORN LAW ENFORCEMENT EMPLOYEES

Agency	Male	Female	Total
STATE POLICE	41	1	42
LYON COUNTY SHERIFF'S OFFICE	4	0	4
EDDYVILLE POLICE DEPARTMENT	4	1	5

\*\*Kentucky State Police Troopers may be assigned to multiple counties per post.



County Seat: Eddyville Population: 8,069 Registered Sex Offenders: 188

## LYON COUNTY

Group A Offenses	State	Police	She	eriff	Eddy	ville	All Other	Agencies	То	tal
By Category	Offe	nses	Offe	nses	Offe	nses	Offe	nses	Offe	nses
by category	Reported	Cleared	Reported	Cleared	Reported	Cleared	Reported	Cleared	Reported	Cleared
Animal Cruelty	0	0	0	0	0	0	0	0	0	0
Arson	0	0	0	0	0	0	0	0	0	0
Assault Offenses	34	23	9	8	13	12	0	0	56	43
Bribery	3	0	0	0	0	0	0	0	3	0
Burglary/Breaking and Entering	10	3	15	1	8	1	0	0	33	5
Counterfeiting/Forgery	6	6	1	0	4	2	0	0	11	8
Destruction/Damage/Vandalism Of Property	4	3	8	1	8	3	0	0	20	7
Drug/Narcotic Offenses	213	211	17	14	54	51	37	18	321	294
Extortion/Blackmail	0	0	0	0	0	0	0	0	0	0
Fraud Offenses	2	1	2	0	5	2	0	0	9	3
Gambling Offenses	0	0	0	0	0	0	0	0	0	0
Homicide Offenses	2	0	0	0	0	0	0	0	2	0
Human Trafficking	0	0	0	0	0	0	0	0	0	0
Kidnapping/Abduction	1	0	0	0	0	0	0	0	1	0
Larceny/Theft Offenses	13	5	18	1	30	20	0	0	61	26
Motor Vehicle Theft	4	3	2	0	1	1	0	0	7	4
Pornography/Obscene Material	0	0	1	1	0	0	0	0	1	1
Prostitution Offenses	0	0	0	0	0	0	0	0	0	0
Robbery	0	0	0	0	0	0	0	0	0	0
Sex Offenses, Forcible	11	9	0	0	0	0	0	0	11	9
Sex Offenses, Nonforcible	2	1	0	0	0	0	0	0	2	1
Stolen Property Offenses (Receiving, etc.)	4	4	0	0	1	1	0	0	5	5
Weapon Law Violations	12	12	1	0	3	3	1	0	17	15
Total	321	281	74	26	127	96	38	18	560	421

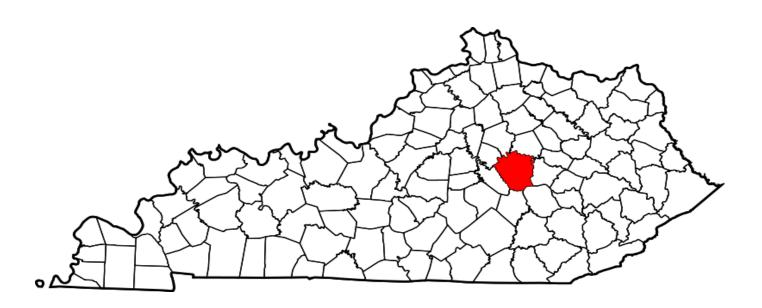
### Madison County

#### A CRIME IS COMMITTED IN MADISON COUNTY APPROXIMATELY EVERY 60 MINUTES

#### FULL TIME SWORN LAW ENFORCEMENT EMPLOYEES

Agency	Male	Female	Total
STATE POLICE	38	1	39
MADISON COUNTY SHERIFF'S OFFICE	28	0	28
BEREA POLICE DEPARTMENT	30	2	32
RICHMOND POLICE DEPARTMENT	43	4	47
EASTERN KY UNIVERSITY POLICE	21	3	24

\*\*Kentucky State Police Troopers may be assigned to multiple counties per post.



County Seat: Richmond Population: 89,547 Registered Sex Offenders: 153

## MADISON COUNTY

Group A Offenses	State	Police	She	eriff	Be	rea	Rich	mond	EKU F	Police	All Other	Agencies	То	tal
By Category	Offe	nses	Offe	nses	Offe	nses								
by ballegoly	Reported	Cleared	Reported	Cleared	Reported	Cleared								
Animal Cruelty	0	0	0	0	1	1	8	7	0	0	0	0	9	8
Arson	4	0	1	1	1	1	5	2	0	0	0	0	11	4
Assault Offenses	135	124	151	86	182	122	460	360	40	12	6	6	974	710
Bribery	0	0	0	0	0	0	1	1	2	0	0	0	3	1
Burglary/Breaking and Entering	67	9	158	16	94	12	270	78	48	2	0	0	637	117
Counterfeiting/Forgery	96	90	23	3	28	3	74	36	1	0	4	4	226	136
Destruction/Damage/Vandalism Of Property	22	10	96	17	89	18	282	68	95	12	0	0	584	125
Drug/Narcotic Offenses	72	53	456	355	239	206	1057	992	62	61	25	25	1911	1692
Extortion/Blackmail	0	0	0	0	0	0	1	0	0	0	0	0	1	0
Fraud Offenses	21	12	68	15	44	7	156	72	5	0	3	3	297	109
Gambling Offenses	0	0	0	0	0	0	0	0	0	0	0	0	0	0
Homicide Offenses	2	0	0	0	1	1	2	2	0	0	0	0	5	3
Human Trafficking	0	0	0	0	0	0	0	0	0	0	0	0	0	0
Kidnapping/Abduction	3	2	6	4	4	3	27	24	0	0	0	0	40	33
Larceny/Theft Offenses	166	70	353	31	360	68	1247	527	161	7	1	0	2288	703
Motor Vehicle Theft	18	6	37	6	55	10	87	28	6	1	0	0	203	51
Pornography/Obscene Material	4	2	0	0	1	1	6	3	1	1	0	0	12	7
Prostitution Offenses	0	0	0	0	0	0	1	0	0	0	0	0	1	0
Robbery	2	0	6	0	7	1	40	27	2	1	0	0	57	29
Sex Offenses, Forcible	14	4	267	26	36	29	35	21	11	4	0	0	363	84
Sex Offenses, Nonforcible	1	1	2	0	10	10	2	2	0	0	0	0	15	13
Stolen Property Offenses (Receiving, etc.)	62	47	46	25	21	15	84	63	2	0	1	1	216	151
Weapon Law Violations	5	5	10	8	19	18	47	43	4	1	1	1	86	76
Total	694	435	1680	593	1192	526	3892	2356	440	102	41	40	7939	4052

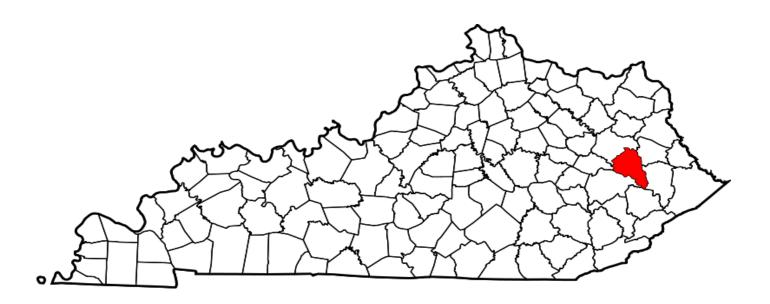
## Magoffin County

#### A CRIME IS COMMITTED IN MAGOFFIN COUNTY APPROXIMATELY EVERY 2 DAYS

#### FULL TIME SWORN LAW ENFORCEMENT EMPLOYEES

Agency	Male	Female	Total
STATE POLICE	73	1	74
MAGOFFIN COUNTY SHERIFF'S OFFICE	7	3	10
SALYERSVILLE POLICE DEPARTMENT	4	0	4

\*\*Kentucky State Police Troopers may be assigned to multiple counties per post.



County Seat: Salyersville Population: 12,684 Registered Sex Offenders: 21

## MAGOFFIN COUNTY

Group A Offenses	State	Police	She	eriff	Salye	rsville	All Other	Agencies	То	tal
By Category	Offe	nses	Offe	nses	Offe	nses	Offe	nses	Offe	nses
by category	Reported	Cleared	Reported	Cleared	Reported	Cleared	Reported	Cleared	Reported	Cleared
Animal Cruelty	0	0	0	0	0	0	5	5	5	5
Arson	0	0	0	0	0	0	0	0	0	0
Assault Offenses	14	12	1	0	1	0	0	0	16	12
Bribery	1	0	0	0	0	0	0	0	1	0
Burglary/Breaking and Entering	4	0	3	0	0	0	0	0	7	0
Counterfeiting/Forgery	1	0	0	0	0	0	0	0	1	0
Destruction/Damage/Vandalism Of Property	2	1	4	0	1	0	0	0	7	1
Drug/Narcotic Offenses	56	38	21	0	0	0	0	0	77	38
Extortion/Blackmail	0	0	0	0	0	0	0	0	0	0
Fraud Offenses	1	0	0	0	0	0	0	0	1	0
Gambling Offenses	0	0	0	0	0	0	0	0	0	0
Homicide Offenses	0	0	0	0	0	0	0	0	0	0
Human Trafficking	1	0	0	0	0	0	0	0	1	0
Kidnapping/Abduction	1	1	1	0	0	0	0	0	2	1
Larceny/Theft Offenses	2	2	6	0	3	0	0	0	11	2
Motor Vehicle Theft	2	0	4	0	0	0	0	0	6	0
Pornography/Obscene Material	2	1	0	0	0	0	0	0	2	1
Prostitution Offenses	0	0	0	0	0	0	0	0	0	0
Robbery	0	0	2	0	0	0	0	0	2	0
Sex Offenses, Forcible	8	4	0	0	1	0	0	0	9	4
Sex Offenses, Nonforcible	2	2	0	0	0	0	0	0	2	2
Stolen Property Offenses (Receiving, etc.)	3	2	0	0	0	0	0	0	3	2
Weapon Law Violations	2	2	0	0	0	0	0	0	2	2
Total	102	65	42	0	6	0	5	5	155	70

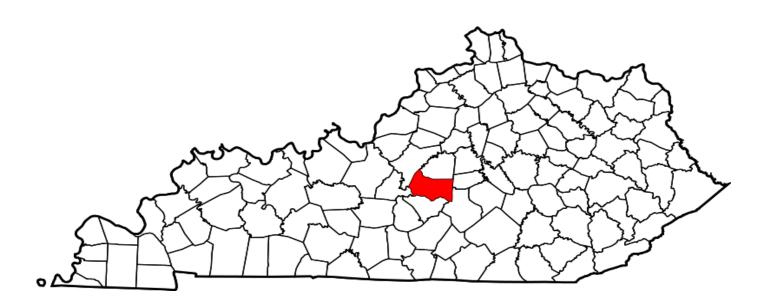
### Marion County

#### A CRIME IS COMMITTED IN MARION COUNTY APPROXIMATELY EVERY 10 HOURS

#### FULL TIME SWORN LAW ENFORCEMENT EMPLOYEES

Agency	Male	Female	Total
STATE POLICE	30	0	30
MARION COUNTY SHERIFF'S OFFICE	7	0	7
LEBANON POLICE DEPARTMENT	15	0	15

\*\*Kentucky State Police Troopers may be assigned to multiple counties per post.



County Seat: Lebanon Population: 19,205 Registered Sex Offenders: 112

## MARION COUNTY

Group A Offenses	State	Police	She	eriff	Leba	anon	All Other	Agencies	То	tal
By Category	Offe	nses	Offe	nses	Offe	nses	Offe	nses	Offe	nses
by category	Reported	Cleared	Reported	Cleared	Reported	Cleared	Reported	Cleared	Reported	Cleared
Animal Cruelty	0	0	0	0	0	0	0	0	0	0
Arson	1	0	0	0	0	0	0	0	1	0
Assault Offenses	12	9	13	2	58	27	0	0	83	38
Bribery	0	0	0	0	1	1	0	0	1	1
Burglary/Breaking and Entering	0	0	28	6	31	7	0	0	59	13
Counterfeiting/Forgery	0	0	5	3	69	5	0	0	74	8
Destruction/Damage/Vandalism Of Property	2	0	16	3	51	9	0	0	69	12
Drug/Narcotic Offenses	89	35	50	14	164	99	0	0	303	148
Extortion/Blackmail	0	0	0	0	0	0	0	0	0	0
Fraud Offenses	0	0	12	0	10	6	2	0	24	6
Gambling Offenses	0	0	0	0	0	0	0	0	0	0
Homicide Offenses	1	1	1	0	0	0	0	0	2	1
Human Trafficking	0	0	0	0	0	0	0	0	0	0
Kidnapping/Abduction	1	1	0	0	0	0	0	0	1	1
Larceny/Theft Offenses	4	0	51	5	77	15	0	0	132	20
Motor Vehicle Theft	1	0	5	1	8	2	0	0	14	3
Pornography/Obscene Material	0	0	0	0	0	0	0	0	0	0
Prostitution Offenses	0	0	0	0	0	0	0	0	0	0
Robbery	0	0	2	0	6	4	0	0	8	4
Sex Offenses, Forcible	2	1	1	1	11	4	0	0	14	6
Sex Offenses, Nonforcible	0	0	0	0	0	0	0	0	0	0
Stolen Property Offenses (Receiving, etc.)	3	1	9	1	5	2	0	0	17	4
Weapon Law Violations	1	1	2	0	14	12	0	0	17	13
Total	117	49	195	36	505	193	2	0	819	278

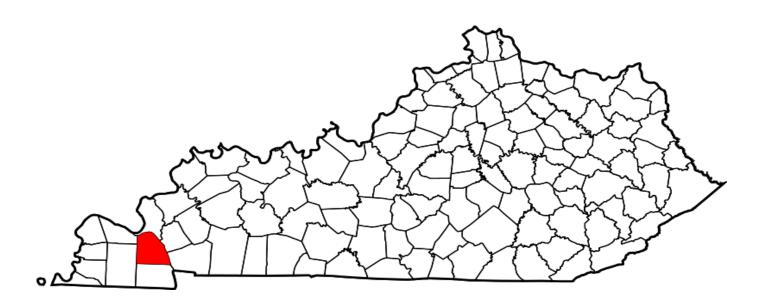
## Marshall County

#### A CRIME IS COMMITTED IN MARSHALL COUNTY APPROXIMATELY EVERY 6 HOURS

#### FULL TIME SWORN LAW ENFORCEMENT EMPLOYEES

Agency	Male	Female	Total
STATE POLICE	41	1	42
MARSHALL COUNTY SHERIFF'S OFFICE	20	0	20
BENTON POLICE DEPARTMENT	8	0	8
CALVERT CITY POLICE DEPARTMENT	7	0	7

\*\*Kentucky State Police Troopers may be assigned to multiple counties per post.



County Seat: Benton Population: 31,365 Registered Sex Offenders: 76

## MARSHALL COUNTY

Group A Offenses	State	Police	She	eriff	Ber	nton	Calve	rt City	All Other	Agencies	То	tal
By Category	Offe	nses	Offe	nses	Offe	nses	Offe	nses	Offe	nses	Offe	nses
by category	Reported	Cleared	Reported	Cleared	Reported	Cleared	Reported	Cleared	Reported	Cleared	Reported	Cleared
Animal Cruelty	0	0	0	0	0	0	0	0	0	0	0	0
Arson	0	0	0	0	0	0	0	0	0	0	0	0
Assault Offenses	33	30	132	89	24	12	21	18	1	0	211	149
Bribery	0	0	3	3	0	0	0	0	0	0	3	3
Burglary/Breaking and Entering	3	1	86	10	13	1	6	3	0	0	108	15
Counterfeiting/Forgery	45	45	6	6	3	0	19	17	0	0	73	68
Destruction/Damage/Vandalism Of Property	4	1	59	23	17	6	10	6	0	0	90	36
Drug/Narcotic Offenses	58	53	247	201	27	26	105	102	0	0	437	382
Extortion/Blackmail	0	0	0	0	0	0	0	0	0	0	0	0
Fraud Offenses	8	5	44	4	3	1	0	0	0	0	55	10
Gambling Offenses	0	0	0	0	0	0	0	0	0	0	0	0
Homicide Offenses	0	0	1	0	0	0	0	0	0	0	1	0
Human Trafficking	0	0	0	0	0	0	0	0	0	0	0	0
Kidnapping/Abduction	1	1	1	0	1	1	0	0	0	0	3	2
Larceny/Theft Offenses	26	6	114	22	160	60	26	19	0	0	326	107
Motor Vehicle Theft	0	0	27	8	11	1	1	0	0	0	39	9
Pornography/Obscene Material	1	1	3	2	0	0	0	0	0	0	4	3
Prostitution Offenses	0	0	0	0	0	0	0	0	0	0	0	0
Robbery	0	0	1	1	1	0	0	0	0	0	2	1
Sex Offenses, Forcible	12	4	22	17	6	1	3	1	0	0	43	23
Sex Offenses, Nonforcible	1	0	1	1	1	1	0	0	0	0	3	2
Stolen Property Offenses (Receiving, etc.)	2	2	16	8	3	1	0	0	0	0	21	11
Weapon Law Violations	14	14	17	13	0	0	1	1	0	0	32	28
Total	208	163	780	408	270	111	192	167	1	0	1451	849

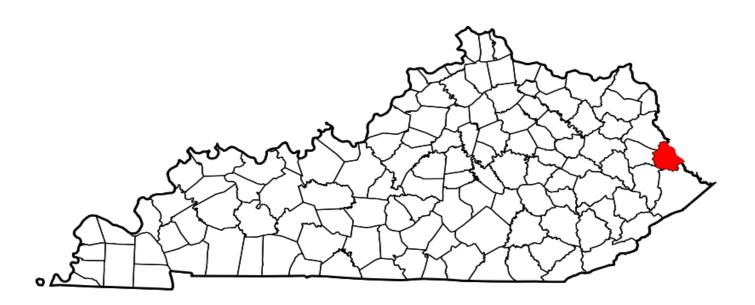
### Martin County

#### A CRIME IS COMMITTED IN MARTIN COUNTY APPROXIMATELY EVERY 2 DAYS

#### FULL TIME SWORN LAW ENFORCEMENT EMPLOYEES

Agency	Male	Female	Total
STATE POLICE	73	1	74
MARTIN COUNTY SHERIFF'S OFFICE	4	0	4
INEZ POLICE DEPARTMENT	1	0	1

\*\*Kentucky State Police Troopers may be assigned to multiple counties per post.



County Seat: Inez Population: 12,002 Registered Sex Offenders: 22

## MARTIN COUNTY

Group A Offenses	State	Police	She	eriff	In	ez	All Other	Agencies	То	tal
By Category	Offe	nses	Offe	nses	Offe	nses	Offe	enses	Offe	nses
by category	Reported	Cleared	Reported	Cleared	Reported	Cleared	Reported	Cleared	Reported	Cleared
Animal Cruelty	0	0	1	0	0	0	0	0	1	0
Arson	0	0	0	0	0	0	0	0	0	0
Assault Offenses	5	2	22	10	0	0	0	0	27	12
Bribery	0	0	0	0	0	0	0	0	0	0
Burglary/Breaking and Entering	2	0	11	1	0	0	0	0	13	1
Counterfeiting/Forgery	1	0	1	0	0	0	0	0	2	0
Destruction/Damage/Vandalism Of Property	2	0	8	3	0	0	0	0	10	3
Drug/Narcotic Offenses	10	2	36	22	0	0	0	0	46	24
Extortion/Blackmail	0	0	0	0	0	0	0	0	0	0
Fraud Offenses	0	0	2	0	0	0	0	0	2	0
Gambling Offenses	0	0	0	0	0	0	0	0	0	0
Homicide Offenses	0	0	0	0	0	0	0	0	0	0
Human Trafficking	0	0	0	0	0	0	0	0	0	0
Kidnapping/Abduction	0	0	2	0	0	0	0	0	2	0
Larceny/Theft Offenses	4	0	45	11	0	0	0	0	49	11
Motor Vehicle Theft	1	0	6	1	0	0	0	0	7	1
Pornography/Obscene Material	0	0	0	0	0	0	0	0	0	0
Prostitution Offenses	0	0	0	0	0	0	0	0	0	0
Robbery	0	0	0	0	0	0	0	0	0	0
Sex Offenses, Forcible	10	4	3	0	0	0	0	0	13	4
Sex Offenses, Nonforcible	1	1	0	0	0	0	0	0	1	1
Stolen Property Offenses (Receiving, etc.)	6	1	5	3	0	0	0	0	11	4
Weapon Law Violations	1	1	5	3	0	0	0	0	6	4
Total	43	11	147	54	0	0	0	0	190	65

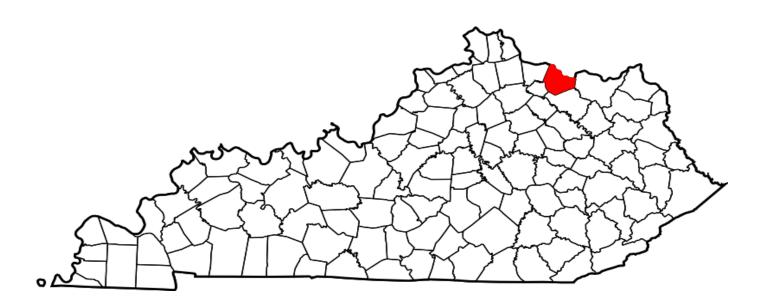
### Mason County

#### A CRIME IS COMMITTED IN MASON COUNTY APPROXIMATELY EVERY 7 HOURS

#### FULL TIME SWORN LAW ENFORCEMENT EMPLOYEES

Agency	Male	Female	Total
STATE POLICE	58	3	61
MASON COUNTY SHERIFF'S OFFICE	13	0	13
MAYSVILLE POLICE DEPARTMENT	25	0	25

\*\*Kentucky State Police Troopers may be assigned to multiple counties per post.



County Seat: Maysville Population: 17,190 Registered Sex Offenders: 70

## MASON COUNTY

Group A Offenses	State	Police	She	eriff	May	sville	All Other	r Aencies	То	tal
By Category	Offe	nses	Offe	nses	Offe	nses	Offe	enses	Offe	nses
By Calegoly	Reported	Cleared	Reported	Cleared	Reported	Cleared	Reported	Cleared	Reported	Cleared
Animal Cruelty	0	0	5	2	1	0	0	0	6	2
Arson	0	0	0	0	0	0	0	0	0	0
Assault Offenses	6	5	105	33	158	65	0	0	269	103
Bribery	0	0	0	0	0	0	0	0	0	0
Burglary/Breaking and Entering	0	0	30	3	52	5	0	0	82	8
Counterfeiting/Forgery	1	0	3	1	14	0	0	0	18	1
Destruction/Damage/Vandalism Of Property	0	0	14	3	76	9	0	0	90	12
Drug/Narcotic Offenses	19	5	52	22	179	122	0	0	250	149
Extortion/Blackmail	0	0	0	0	0	0	0	0	0	0
Fraud Offenses	0	0	10	3	41	0	0	0	51	3
Gambling Offenses	0	0	0	0	0	0	0	0	0	0
Homicide Offenses	0	0	0	0	1	0	0	0	1	0
Human Trafficking	0	0	0	0	0	0	0	0	0	0
Kidnapping/Abduction	0	0	1	1	2	1	0	0	3	2
Larceny/Theft Offenses	0	0	91	16	270	57	1	0	362	73
Motor Vehicle Theft	0	0	4	2	10	0	0	0	14	2
Pornography/Obscene Material	4	4	0	0	1	0	0	0	5	4
Prostitution Offenses	0	0	0	0	0	0	0	0	0	0
Robbery	0	0	2	1	9	3	0	0	11	4
Sex Offenses, Forcible	7	3	7	0	11	2	0	0	25	5
Sex Offenses, Nonforcible	1	1	1	1	0	0	0	0	2	2
Stolen Property Offenses (Receiving, etc.)	0	0	4	1	10	7	0	0	14	8
Weapon Law Violations	0	0	2	1	6	6	0	0	8	7
Total	38	18	331	90	841	277	1	0	1211	385

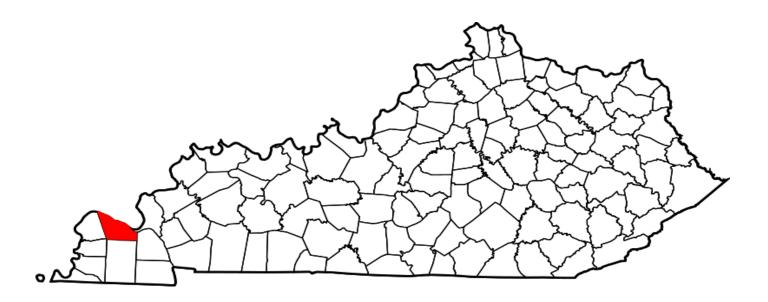
### McCracken County

#### A CRIME IS COMMITTED IN MCCRACKEN COUNTY APPROXIMATELY EVERY 60 MINUTES

#### FULL TIME SWORN LAW ENFORCEMENT EMPLOYEES

Agency	Male	Female	Total
STATE POLICE	41	1	42
MCCRACKEN COUNTY SHERIFF'S OFFICE	36	5	41
BARKLEY REGIONAL AIRPORT POLICE	3	2	5
PADUCAH POLICE DEPARTMENT	65	6	71
MCCRACKEN CO. SCHOOLS	8	0	8

\*\*Kentucky State Police Troopers may be assigned to multiple counties per post.



County Seat: Paducah Population: 65,162 Registered Sex Offenders: 227

### MCCRACKEN COUNTY

Group A Offenses	State	Police	She	eriff	Barkley A	irport PD	Pade	ucah	McCracken	Co School	All Other	Agencies	То	tal
By Category	Offe	nses	Offe	nses	Offe	nses	Offe	nses	Offe	nses	Offe	nses	Offe	nses
by category	Reported	Cleared	Reported	Cleared	Reported	Cleared	Reported	Cleared	Reported	Cleared	Reported	Cleared	Reported	Cleared
Animal Cruelty	0	0	0	0	0	0	0	0	0	0	0	0	0	0
Arson	0	0	4	1	0	0	7	3	0	0	0	0	11	4
Assault Offenses	15	15	513	317	0	0	784	253	7	3	0	0	1319	588
Bribery	0	0	0	0	0	0	1	1	0	0	0	0	1	1
Burglary/Breaking and Entering	1	0	128	18	0	0	155	33	0	0	0	0	284	51
Counterfeiting/Forgery	10	4	41	6	0	0	164	114	0	0	0	0	215	124
Destruction/Damage/Vandalism Of Property	2	2	209	80	0	0	385	49	1	1	0	0	597	132
Drug/Narcotic Offenses	45	41	480	405	1	1	849	748	20	15	0	0	1395	1210
Extortion/Blackmail	0	0	0	0	0	0	0	0	0	0	0	0	0	0
Fraud Offenses	8	4	166	99	0	0	151	51	0	0	1	0	326	154
Gambling Offenses	0	0	0	0	0	0	0	0	0	0	0	0	0	0
Homicide Offenses	0	0	2	0	0	0	1	1	0	0	0	0	3	1
Human Trafficking	0	0	0	0	0	0	0	0	0	0	0	0	0	0
Kidnapping/Abduction	0	0	8	5	0	0	13	6	0	0	0	0	21	11
Larceny/Theft Offenses	11	5	349	84	0	0	1157	236	1	1	0	0	1518	326
Motor Vehicle Theft	1	0	51	14	0	0	77	13	0	0	0	0	129	27
Pornography/Obscene Material	4	0	5	2	0	0	3	3	0	0	27	27	39	32
Prostitution Offenses	0	0	2	2	0	0	0	0	0	0	0	0	2	2
Robbery	0	0	4	1	0	0	33	20	0	0	0	0	37	21
Sex Offenses, Forcible	11	8	54	21	0	0	36	21	0	0	0	0	101	50
Sex Offenses, Nonforcible	4	4	4	2	0	0	4	4	0	0	0	0	12	10
Stolen Property Offenses (Receiving, etc.)	1	0	24	14	0	0	26	19	0	0	0	0	51	33
Weapon Law Violations	12	10	47	38	0	0	44	40	1	1	0	0	104	89
Total	125	93	2091	1109	1	1	3890	1615	30	21	28	27	6165	2866

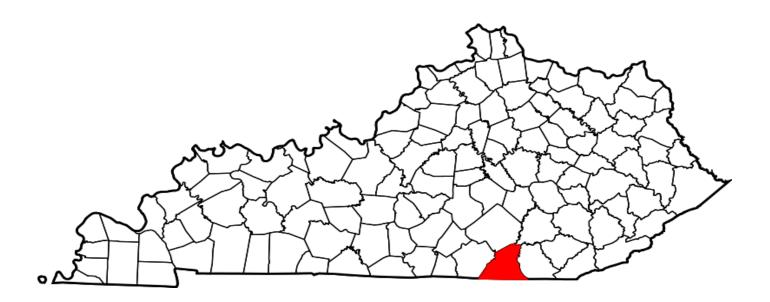
## McCreary County

#### A CRIME IS COMMITTED IN MCCREARY COUNTY APPROXIMATELY EVERY 24 HOURS

#### FULL TIME SWORN LAW ENFORCEMENT EMPLOYEES

Agency	Male	Female	Total
STATE POLICE	52	3	55
MCCREARY COUNTY SHERIFF'S OFFICE	3	0	3

\*\*Kentucky State Police Troopers may be assigned to multiple counties per post.



County Seat: Whitley City Population: 17,511 Registered Sex Offenders: 49

### MCCREARY COUNTY

Group A Offenses	State	Police	She	eriff	All Other	Agencies		-	То	tal
By Category	Offe	nses	Offe	nses	Offe	nses	Offe	nses	Offe	nses
by category	Reported	Cleared	Reported	Cleared	Reported	Cleared	Reported	Cleared	Reported	Cleared
Animal Cruelty	0	0	0	0	0	0			0	0
Arson	0	0	0	0	0	0			0	0
Assault Offenses	30	22	6	0	0	0			36	22
Bribery	0	0	0	0	0	0			0	0
Burglary/Breaking and Entering	18	6	27	0	0	0			45	6
Counterfeiting/Forgery	7	0	0	0	0	0			7	0
Destruction/Damage/Vandalism Of Property	10	4	7	0	1	0			18	4
Drug/Narcotic Offenses	89	72	14	4	0	0			103	76
Extortion/Blackmail	0	0	0	0	0	0			0	0
Fraud Offenses	14	13	3	0	0	0			17	13
Gambling Offenses	0	0	0	0	0	0			0	0
Homicide Offenses	1	0	0	0	0	0			1	0
Human Trafficking	0	0	0	0	0	0			0	0
Kidnapping/Abduction	4	3	2	0	0	0			6	3
Larceny/Theft Offenses	18	9	32	0	1	0			51	9
Motor Vehicle Theft	6	2	10	0	0	0			16	2
Pornography/Obscene Material	1	0	0	0	0	0			1	0
Prostitution Offenses	0	0	0	0	0	0			0	0
Robbery	2	2	0	0	0	0			2	2
Sex Offenses, Forcible	13	12	0	0	0	0			13	12
Sex Offenses, Nonforcible	1	0	0	0	0	0			1	0
Stolen Property Offenses (Receiving, etc.)	5	5	1	0	0	0			6	5
Weapon Law Violations	9	6	2	0	0	0			11	6
Total	228	156	104	4	2	0	0	0	334	160

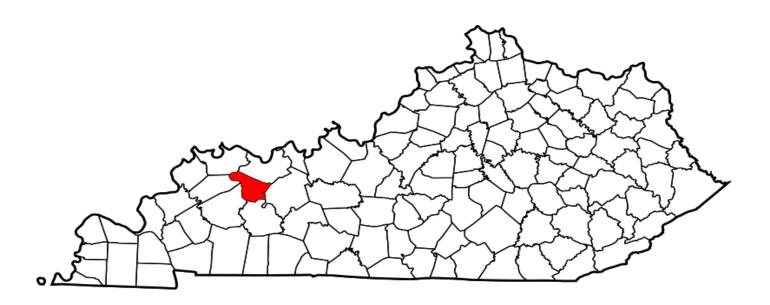
### McLean County

#### A CRIME IS COMMITTED IN MCLEAN COUNTY APPROXIMATELY EVERY 1.5 DAYS

#### FULL TIME SWORN LAW ENFORCEMENT EMPLOYEES

Agency	Male	Female	Total
STATE POLICE	51	0	51
MCLEAN COUNTY SHERIFF'S OFFICE	10	0	10
MCLEAN COUNTY SCHOOL POLICE	1	0	1

\*\*Kentucky State Police Troopers may be assigned to multiple counties per post.



County Seat: Calhoun Population: 9,475 Registered Sex Offenders: 23

### MCLEAN COUNTY

Group A Offenses	State	Police	She	eriff	All Other	Agencies		-	То	tal
By Category	Offe	nses	Offe	nses	Offe	nses	Offe	enses	Offe	nses
By Calegory	Reported	Cleared	Reported	Cleared	Reported	Cleared	Reported	Cleared	Reported	Cleared
Animal Cruelty	0	0	0	0	0	0			0	0
Arson	0	0	0	0	0	0			0	0
Assault Offenses	6	5	19	15	0	0			25	20
Bribery	0	0	0	0	0	0			0	0
Burglary/Breaking and Entering	9	0	22	5	0	0			31	5
Counterfeiting/Forgery	0	0	8	7	0	0			8	7
Destruction/Damage/Vandalism Of Property	1	0	8	2	0	0			9	2
Drug/Narcotic Offenses	9	6	47	31	24	16			80	53
Extortion/Blackmail	0	0	0	0	0	0			0	0
Fraud Offenses	0	0	3	1	0	0			3	1
Gambling Offenses	0	0	0	0	0	0			0	0
Homicide Offenses	0	0	0	0	0	0			0	0
Human Trafficking	0	0	0	0	0	0			0	0
Kidnapping/Abduction	0	0	2	1	0	0			2	1
Larceny/Theft Offenses	3	0	23	13	0	0			26	13
Motor Vehicle Theft	0	0	6	3	0	0			6	3
Pornography/Obscene Material	0	0	0	0	0	0			0	0
Prostitution Offenses	0	0	0	0	0	0			0	0
Robbery	1	1	0	0	0	0			1	1
Sex Offenses, Forcible	6	5	11	9	0	0			17	14
Sex Offenses, Nonforcible	0	0	0	0	0	0			0	0
Stolen Property Offenses (Receiving, etc.)	0	0	2	1	0	0			2	1
Weapon Law Violations	1	1	4	4	2	1			7	6
Total	36	18	155	92	26	0	0	0	217	127

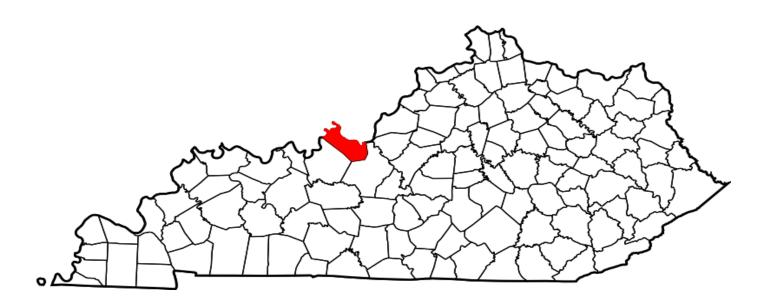
### Meade County

#### A CRIME IS COMMITTED IN MEADE COUNTY APPROXIMATELY EVERY 14 HOURS

#### FULL TIME SWORN LAW ENFORCEMENT EMPLOYEES

Agency	Male	Female	Total
STATE POLICE	65	0	65
MEADE COUNTY SHERIFF'S OFFICE	15	0	15
BRANDENBURG POLICE DEPARTMENT	5	0	5
MULDRAUGH POLICE DEPARTMENT	3	0	3

\*\*Kentucky State Police Troopers may be assigned to multiple counties per post.



County Seat: Brandenburg Population: 28,126 Registered Sex Offenders: 92

## MEADE COUNTY

Group A Offenses	State	Police	She	eriff	Brande	enburg	Muldi	raugh	All Other	Agencies	То	tal
By Category	Offe	nses	Offe	nses	Offe	nses	Offe	nses	Offe	nses	Offe	nses
by category	Reported	Cleared	Reported	Cleared	Reported	Cleared	Reported	Cleared	Reported	Cleared	Reported	Cleared
Animal Cruelty	0	0	1	1	2	2	0	0	0	0	3	3
Arson	1	0	0	0	0	0	0	0	0	0	1	0
Assault Offenses	21	9	43	28	4	4	5	2	0	0	73	43
Bribery	0	0	0	0	0	0	0	0	0	0	0	0
Burglary/Breaking and Entering	1	0	66	7	6	2	6	4	0	0	79	13
Counterfeiting/Forgery	0	0	2	0	0	0	0	0	0	0	2	0
Destruction/Damage/Vandalism Of Property	3	2	15	2	4	3	6	0	0	0	28	7
Drug/Narcotic Offenses	9	4	105	101	45	41	25	23	0	0	184	169
Extortion/Blackmail	0	0	0	0	0	0	0	0	0	0	0	0
Fraud Offenses	1	1	4	2	6	1	0	0	0	0	11	4
Gambling Offenses	0	0	0	0	0	0	0	0	0	0	0	0
Homicide Offenses	1	1	0	0	0	0	0	0	0	0	1	1
Human Trafficking	0	0	0	0	0	0	0	0	0	0	0	0
Kidnapping/Abduction	0	0	4	1	0	0	0	0	0	0	4	1
Larceny/Theft Offenses	6	2	86	8	18	11	15	2	0	0	125	23
Motor Vehicle Theft	0	0	20	1	1	0	6	0	0	0	27	1
Pornography/Obscene Material	1	0	2	2	0	0	0	0	0	0	3	2
Prostitution Offenses	0	0	0	0	0	0	0	0	0	0	0	0
Robbery	0	0	0	0	0	0	1	0	0	0	1	0
Sex Offenses, Forcible	12	2	0	0	1	1	0	0	0	0	13	3
Sex Offenses, Nonforcible	1	0	0	0	0	0	0	0	0	0	1	0
Stolen Property Offenses (Receiving, etc.)	0	0	8	4	4	2	2	0	0	0	14	6
Weapon Law Violations	1	1	13	12	2	2	0	0	0	0	16	15
Total	58	22	369	169	93	69	66	31	0	0	586	291

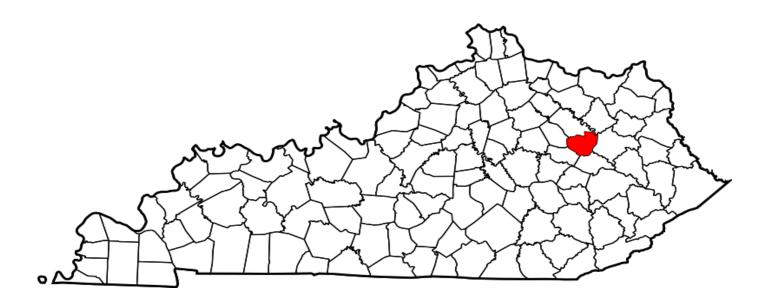
# Menifee County

#### A CRIME IS COMMITTED IN MENIFEE COUNTY APPROXIMATELY EVERY 4 DAYS

#### FULL TIME SWORN LAW ENFORCEMENT EMPLOYEES

Agency	Male	Female	Total
STATE POLICE	58	3	61
MENIFEE COUNTY SHERIFF'S OFFICE	4	0	4

\*\*Kentucky State Police Troopers may be assigned to multiple counties per post.



County Seat: Frenchburg Population: 6,408 Registered Sex Offenders: 19

### MENIFEE COUNTY

Group A Offenses	State	Police	She	eriff	All Other	Agencies		-	То	tal
By Category	Offe	nses	Offe	nses	Offe	nses	Offe	nses	Offe	nses
by category	Reported	Cleared	Reported	Cleared	Reported	Cleared	Reported	Cleared	Reported	Cleared
Animal Cruelty	0	0	0	0	0	0			0	0
Arson	1	0	0	0	0	0			1	0
Assault Offenses	2	2	7	7	0	0			9	9
Bribery	0	0	0	0	0	0			0	0
Burglary/Breaking and Entering	4	1	11	2	0	0			15	3
Counterfeiting/Forgery	22	10	0	0	0	0			22	10
Destruction/Damage/Vandalism Of Property	1	0	6	4	0	0			7	4
Drug/Narcotic Offenses	3	0	4	4	0	0			7	4
Extortion/Blackmail	0	0	0	0	0	0			0	0
Fraud Offenses	0	0	0	0	1	0			1	0
Gambling Offenses	0	0	0	0	0	0			0	0
Homicide Offenses	0	0	0	0	0	0			0	0
Human Trafficking	0	0	0	0	0	0			0	0
Kidnapping/Abduction	0	0	0	0	0	0			0	0
Larceny/Theft Offenses	5	0	7	0	0	0			12	0
Motor Vehicle Theft	2	0	3	1	0	0			5	1
Pornography/Obscene Material	0	0	0	0	0	0			0	0
Prostitution Offenses	0	0	0	0	0	0			0	0
Robbery	0	0	0	0	0	0			0	0
Sex Offenses, Forcible	1	0	0	0	0	0			1	0
Sex Offenses, Nonforcible	0	0	0	0	0	0			0	0
Stolen Property Offenses (Receiving, etc.)	0	0	3	0	0	0			3	0
Weapon Law Violations	0	0	1	1	0	0			1	1
Total	41	13	42	19	1	0	0	0	84	32

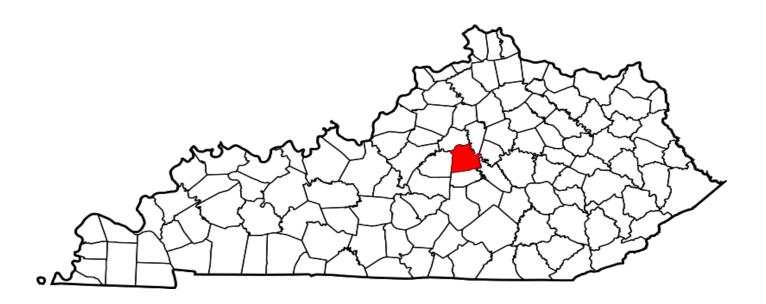
## Mercer County

### A CRIME IS COMMITTED IN MERCER COUNTY APPROXIMATELY EVERY 9 HOURS

#### FULL TIME SWORN LAW ENFORCEMENT EMPLOYEES

Agency	Male	Female	Total
STATE POLICE	38	1	39
BURGIN POLICE DEPARTMENT	2	0	2
MERCER COUNTY SHERIFF'S OFFICE	8	0	8
HARRODSBURG POLICE DEPARTMENT	19	0	19

\*\*Kentucky State Police Troopers may be assigned to multiple counties per post.



County Seat: Harrodsburg Population: 21,477 Registered Sex Offenders: 319

## MERCER COUNTY

Group A Offenses	State	Police	She	eriff	Burgin	Police	Harroo	dsburg	All Other	Agencies	Тс	otal
By Category	Offe	nses	Offe	nses	Offe	nses	Offe	nses	Offe	nses	Offe	enses
by category	Reported	Cleared	Reported	Cleared	Reported	Cleared	Reported	Cleared	Reported	Cleared	Reported	Cleared
Animal Cruelty	0	0	0	0	0	0	0	0	43	43	43	43
Arson	0	0	0	0	0	0	0	0	0	0	0	0
Assault Offenses	2	0	11	4	3	2	100	79	0	0	116	85
Bribery	0	0	0	0	0	0	0	0	0	0	0	0
Burglary/Breaking and Entering	1	0	10	3	0	0	65	29	0	0	76	32
Counterfeiting/Forgery	0	0	0	0	0	0	25	7	0	0	25	7
Destruction/Damage/Vandalism Of Property	0	0	3	1	0	0	52	26	0	0	55	27
Drug/Narcotic Offenses	5	0	30	26	2	2	268	218	0	0	305	246
Extortion/Blackmail	0	0	0	0	0	0	0	0	0	0	0	0
Fraud Offenses	1	1	0	0	0	0	73	11	0	0	74	12
Gambling Offenses	0	0	0	0	0	0	0	0	0	0	0	0
Homicide Offenses	1	1	1	0	0	0	0	0	0	0	2	1
Human Trafficking	0	0	0	0	0	0	0	0	0	0	0	0
Kidnapping/Abduction	1	1	0	0	0	0	1	0	0	0	2	1
Larceny/Theft Offenses	1	0	10	2	0	0	132	84	0	0	143	86
Motor Vehicle Theft	2	0	5	1	0	0	19	4	0	0	26	5
Pornography/Obscene Material	1	1	0	0	0	0	0	0	0	0	1	1
Prostitution Offenses	0	0	0	0	0	0	0	0	0	0	0	0
Robbery	1	1	0	0	0	0	0	0	0	0	1	1
Sex Offenses, Forcible	0	0	2	2	0	0	8	4	0	0	10	6
Sex Offenses, Nonforcible	2	2	0	0	0	0	0	0	0	0	2	2
Stolen Property Offenses (Receiving, etc.)	1	1	1	0	0	0	16	13	0	0	18	14
Weapon Law Violations	0	0	3	2	0	0	13	12	0	0	16	14
Total	19	8	76	41	5	4	772	487	43	43	915	583

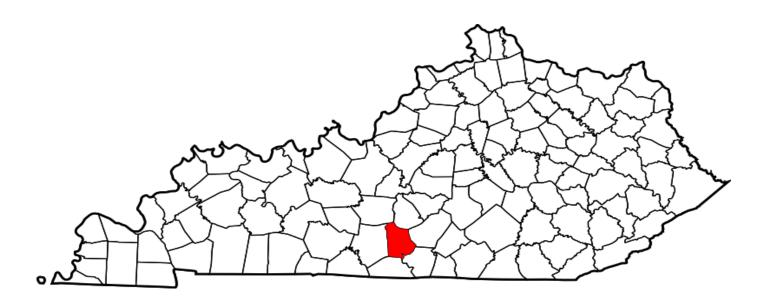
## Metcalfe County

### A CRIME IS COMMITTED IN METCALFE COUNTY APPROXIMATELY EVERY 24 HOURS

#### FULL TIME SWORN LAW ENFORCEMENT EMPLOYEES

Agency	Male	Female	Total
STATE POLICE	30	0	30
METCALFE COUNTY SHERIFF'S OFFICE	8	2	10
EDMONTON POLICE DEPARTMENT	7	0	7

\*\*Kentucky State Police Troopers may be assigned to multiple counties per post.



County Seat: Edmonton Population: 10,018 Registered Sex Offenders: 46

## METCALFE COUNTY

Group A Offenses	State	Police	She	eriff	Edmo	onton	All Other	Agencies	То	tal
By Category	Offe	nses	Offe	nses	Offe	nses	Offe	nses	Offe	nses
By Calegoly	Reported	Cleared	Reported	Cleared	Reported	Cleared	Reported	Cleared	Reported	Cleared
Animal Cruelty	0	0	0	0	0	0	0	0	0	0
Arson	0	0	0	0	0	0	0	0	0	0
Assault Offenses	13	12	29	19	9	6	0	0	51	37
Bribery	0	0	0	0	0	0	0	0	0	0
Burglary/Breaking and Entering	4	1	43	2	7	1	0	0	54	4
Counterfeiting/Forgery	11	4	2	0	0	0	0	0	13	4
Destruction/Damage/Vandalism Of Property	9	8	10	1	7	1	0	0	26	10
Drug/Narcotic Offenses	21	16	45	13	27	11	0	0	93	40
Extortion/Blackmail	0	0	0	0	0	0	0	0	0	0
Fraud Offenses	11	2	4	0	0	0	0	0	15	2
Gambling Offenses	0	0	0	0	0	0	0	0	0	0
Homicide Offenses	1	1	0	0	0	0	0	0	1	1
Human Trafficking	0	0	0	0	0	0	0	0	0	0
Kidnapping/Abduction	0	0	0	0	0	0	0	0	0	0
Larceny/Theft Offenses	8	4	55	6	15	3	0	0	78	13
Motor Vehicle Theft	2	0	14	1	1	0	0	0	17	1
Pornography/Obscene Material	2	0	0	0	0	0	0	0	2	0
Prostitution Offenses	0	0	0	0	0	0	0	0	0	0
Robbery	0	0	1	0	0	0	0	0	1	0
Sex Offenses, Forcible	5	2	1	0	0	0	0	0	6	2
Sex Offenses, Nonforcible	4	0	0	0	0	0	0	0	4	0
Stolen Property Offenses (Receiving, etc.)	0	0	4	0	0	0	0	0	4	0
Weapon Law Violations	3	1	4	2	1	1	0	0	8	4
Total	94	51	212	44	67	23	0	0	373	118

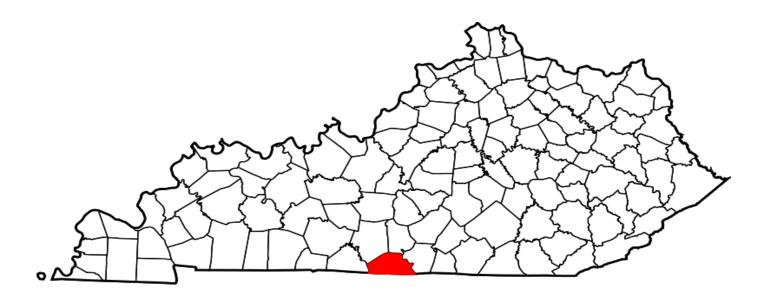
## Monroe County

### A CRIME IS COMMITTED IN MONROE COUNTY APPROXIMATELY EVERY 3 DAYS

#### FULL TIME SWORN LAW ENFORCEMENT EMPLOYEES

Agency	Male	Female	Total
STATE POLICE	30	0	30
MONROE COUNTY SHERIFF'S OFFICE	3	0	3
TOMPKINSVILLE POLICE DEPARTMENT	10	0	10
GAMALIEL POLICE DEPARTMENT	0	0	0

\*\*Kentucky State Police Troopers may be assigned to multiple counties per post.



County Seat: Tompkinsville Population: 10,588 Registered Sex Offenders: 33

## MONROE COUNTY

Group A Offenses	State	Police	She	eriff	Tompk	insville	Gam	aliel	All Other	Agencies	То	tal
By Category	Offe	nses	Offe	nses	Offe	nses	Offe	nses	Offe	nses	Offe	nses
by category	Reported	Cleared	Reported	Cleared	Reported	Cleared	Reported	Cleared	Reported	Cleared	Reported	Cleared
Animal Cruelty	0	0	0	0	0	0	0	0	0	0	0	0
Arson	0	0	1	1	1	0	0	0	0	0	2	1
Assault Offenses	5	4	1	1	2	2	0	0	0	0	8	7
Bribery	0	0	0	0	0	0	0	0	0	0	0	0
Burglary/Breaking and Entering	4	0	0	0	1	0	0	0	0	0	5	0
Counterfeiting/Forgery	1	0	0	0	1	0	0	0	0	0	2	0
Destruction/Damage/Vandalism Of Property	0	0	0	0	1	0	0	0	0	0	1	0
Drug/Narcotic Offenses	22	10	0	0	13	12	0	0	0	0	35	22
Extortion/Blackmail	0	0	0	0	0	0	0	0	0	0	0	0
Fraud Offenses	0	0	0	0	0	0	0	0	0	0	0	0
Gambling Offenses	0	0	0	0	0	0	0	0	0	0	0	0
Homicide Offenses	0	0	0	0	0	0	0	0	0	0	0	0
Human Trafficking	0	0	0	0	0	0	0	0	0	0	0	0
Kidnapping/Abduction	0	0	0	0	0	0	0	0	0	0	0	0
Larceny/Theft Offenses	9	2	1	1	4	0	0	0	1	0	15	3
Motor Vehicle Theft	1	0	1	1	2	0	0	0	0	0	4	1
Pornography/Obscene Material	2	2	0	0	0	0	0	0	0	0	2	2
Prostitution Offenses	0	0	0	0	0	0	0	0	0	0	0	0
Robbery	0	0	1	0	0	0	0	0	0	0	1	0
Sex Offenses, Forcible	30	29	0	0	0	0	0	0	0	0	30	29
Sex Offenses, Nonforcible	0	0	0	0	0	0	0	0	0	0	0	0
Stolen Property Offenses (Receiving, etc.)	1	0	1	1	2	0	0	0	0	0	4	1
Weapon Law Violations	0	0	0	0	0	0	0	0	0	0	0	0
Total	75	47	6	5	27	14	0	0	1	0	109	66

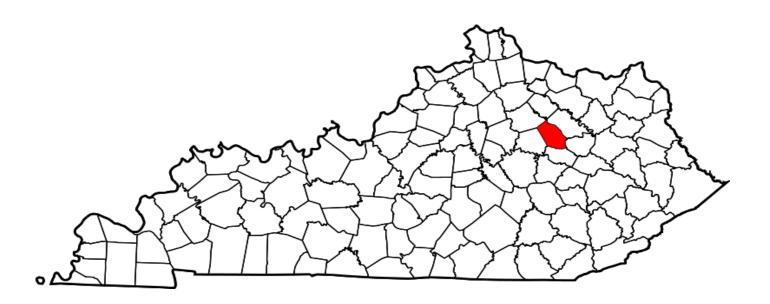
## Montgomery County

### A CRIME IS COMMITTED IN MONTGOMERY COUNTY APPROXIMATELY EVERY 5 HOURS

#### FULL TIME SWORN LAW ENFORCEMENT EMPLOYEES

Agency	Male	Female	Total
STATE POLICE	58	3	61
MONTGOMERY COUNTY SHERIFF'S OFFICE	15	0	15
MONTGOMERY COUNTY SCHOOL	2	0	2
MOUNT STERLING POLICE DEPARTMENT	20	0	20

\*\*Kentucky State Police Troopers may be assigned to multiple counties per post.



County Seat: Mt. Sterling Population: 27,771 Registered Sex Offenders: 99

### MONTGOMERY COUNTY

Group A Offenses	State	Police	She	eriff	Montgomer	y Co. School	Mount St	erling PD	All Other	Agencies	То	tal
By Category	Offe	nses	Offe	nses	Offe	nses	Offe	nses	Offe	nses	Offe	nses
By Calegory	Reported	Cleared	Reported	Cleared	Reported	Cleared	Reported	Cleared	Reported	Cleared	Reported	Cleared
Animal Cruelty	0	0	1	0	0	0	1	0	0	0	2	0
Arson	2	0	0	0	0	0	2	0	0	0	4	0
Assault Offenses	4	4	112	26	11	4	86	55	0	0	213	89
Bribery	0	0	0	0	0	0	0	0	0	0	0	0
Burglary/Breaking and Entering	1	0	136	4	0	0	41	9	0	0	178	13
Counterfeiting/Forgery	9	0	38	13	1	0	33	8	0	0	81	21
Destruction/Damage/Vandalism Of Property	2	1	71	4	1	0	81	11	0	0	155	16
Drug/Narcotic Offenses	16	11	63	41	6	1	179	122	0	0	264	175
Extortion/Blackmail	0	0	0	0	0	0	1	0	0	0	1	0
Fraud Offenses	3	1	21	1	0	0	32	8	0	0	56	10
Gambling Offenses	0	0	0	0	0	0	3	0	0	0	3	0
Homicide Offenses	0	0	0	0	0	0	0	0	0	0	0	0
Human Trafficking	0	0	0	0	0	0	0	0	0	0	0	0
Kidnapping/Abduction	0	0	0	0	0	0	7	2	0	0	7	2
Larceny/Theft Offenses	6	0	198	19	8	1	258	111	0	0	470	131
Motor Vehicle Theft	1	1	29	1	0	0	18	2	0	0	48	4
Pornography/Obscene Material	1	1	0	0	0	0	0	0	0	0	1	1
Prostitution Offenses	0	0	0	0	0	0	0	0	0	0	0	0
Robbery	0	0	6	0	0	0	13	3	0	0	19	3
Sex Offenses, Forcible	11	1	3	2	0	0	15	7	0	0	29	10
Sex Offenses, Nonforcible	0	0	1	0	0	0	2	0	0	0	3	0
Stolen Property Offenses (Receiving, etc.)	4	2	11	1	0	0	13	5	0	0	28	8
Weapon Law Violations	0	0	10	4	0	0	8	8	0	0	18	12
Total	60	22	700	116	27	6	793	351	0	0	1580	495

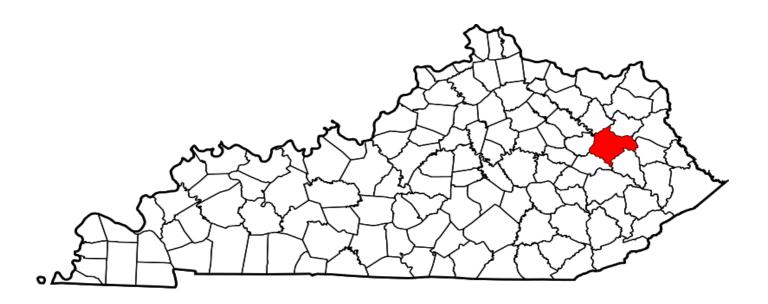
## Morgan County

### A CRIME IS COMMITTED IN MORGAN COUNTY APPROXIMATELY EVERY 1.5 DAYS

#### FULL TIME SWORN LAW ENFORCEMENT EMPLOYEES

Agency	Male	Female	Total
STATE POLICE	58	3	61
MORGAN COUNTY SHERIFF'S OFFICE	5	0	5
WEST LIBERTY POLICE DEPARTMENT	6	1	7

\*\*Kentucky State Police Troopers may be assigned to multiple counties per post.



County Seat: West Liberty Population: 13,298 Registered Sex Offenders: 303

## MORGAN COUNTY

Group A Offenses	State	Police	She	eriff	West	Liberty	All Other	Agencies	То	tal
By Category	Offe	nses	Offe	nses	Offe	nses	Offe	nses	Offe	nses
by category	Reported	Cleared	Reported	Cleared	Reported	Cleared	Reported	Cleared	Reported	Cleared
Animal Cruelty	2	0	0	0	1	0	0	0	3	0
Arson	3	1	0	0	0	0	0	0	3	1
Assault Offenses	36	27	0	0	15	5	0	0	51	32
Bribery	0	0	0	0	0	0	0	0	0	0
Burglary/Breaking and Entering	26	4	0	0	0	0	0	0	26	4
Counterfeiting/Forgery	4	2	0	0	0	0	0	0	4	2
Destruction/Damage/Vandalism Of Property	5	3	1	0	3	0	0	0	9	3
Drug/Narcotic Offenses	44	30	1	0	18	7	0	0	63	37
Extortion/Blackmail	0	0	0	0	0	0	0	0	0	0
Fraud Offenses	2	1	0	0	1	0	0	0	3	1
Gambling Offenses	0	0	0	0	0	0	0	0	0	0
Homicide Offenses	0	0	0	0	0	0	0	0	0	0
Human Trafficking	0	0	0	0	0	0	0	0	0	0
Kidnapping/Abduction	1	1	0	0	0	0	0	0	1	1
Larceny/Theft Offenses	15	5	1	0	13	4	1	0	30	9
Motor Vehicle Theft	2	0	0	0	1	0	0	0	3	0
Pornography/Obscene Material	1	0	0	0	0	0	0	0	1	0
Prostitution Offenses	0	0	0	0	0	0	0	0	0	0
Robbery	0	0	0	0	0	0	0	0	0	0
Sex Offenses, Forcible	10	4	0	0	0	0	0	0	10	4
Sex Offenses, Nonforcible	2	2	0	0	0	0	0	0	2	2
Stolen Property Offenses (Receiving, etc.)	5	4	0	0	0	0	0	0	5	4
Weapon Law Violations	1	1	0	0	4	2	0	0	5	3
Total	159	85	3	0	56	18	1	0	219	103

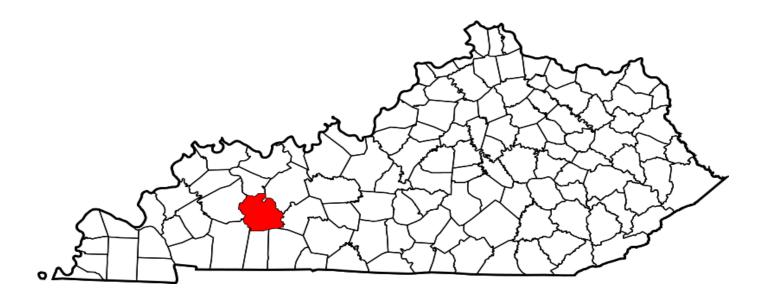
## Muhlenberg County

### A CRIME IS COMMITTED IN MUHLENBERG COUNTY APPROXIMATELY EVERY 9 HOURS

#### FULL TIME SWORN LAW ENFORCEMENT EMPLOYEES

Agency	Male	Female	Total
STATE POLICE	40	0	40
MUHLENBERG COUNTY SHERIFF'S OFFICE	13	0	13
GREENVILLE POLICE DEPARTMENT	9	0	9
CENTRAL CITY POLICE DEPARTMENT	12	0	12
MUHLENBERG COUNTY POLICE DEPT.	1	0	1
POWDERLY POLICE DEPARTMENT	2	0	2

\*\*Kentucky State Police Troopers may be assigned to multiple counties per post.



County Seat: Greenville Population: 31,028 Registered Sex Offenders: 289

### MUHLENBERG COUNTY

Group A Offenses	State	Police	She	eriff	Gree	nville	Centr	al City	Muhlenbe	erg Co. PD
By Category	Offe	nses								
By Category	Reported	Cleared								
Animal Cruelty	0	0	0	0	0	0	1	1	0	0
Arson	1	0	0	0	0	0	0	0	0	0
Assault Offenses	21	19	22	19	5	5	32	31	5	5
Bribery	0	0	0	0	0	0	0	0	0	0
Burglary/Breaking and Entering	17	4	24	5	7	3	5	3	0	0
Counterfeiting/Forgery	0	0	2	0	1	0	54	1	0	0
Destruction/Damage/Vandalism Of Property	7	4	2	1	3	0	7	6	0	0
Drug/Narcotic Offenses	123	103	97	58	10	10	172	166	0	0
Extortion/Blackmail	0	0	0	0	0	0	0	0	0	0
Fraud Offenses	2	1	2	0	5	3	2	1	0	0
Gambling Offenses	0	0	0	0	0	0	0	0	0	0
Homicide Offenses	2	1	0	0	2	1	0	0	0	0
Human Trafficking	0	0	0	0	0	0	0	0	0	0
Kidnapping/Abduction	2	1	0	0	0	0	0	0	0	0
Larceny/Theft Offenses	13	5	28	2	17	7	86	80	0	0
Motor Vehicle Theft	2	1	5	1	6	2	3	2	0	0
Pornography/Obscene Material	5	0	0	0	0	0	0	0	0	0
Prostitution Offenses	0	0	0	0	0	0	0	0	0	0
Robbery	0	0	2	0	0	0	0	0	0	0
Sex Offenses, Forcible	20	9	3	0	0	0	0	0	0	0
Sex Offenses, Nonforcible	2	1	1	0	0	0	0	0	0	0
Stolen Property Offenses (Receiving, etc.)	8	6	3	0	2	1	0	0	0	0
Weapon Law Violations	0	0	5	5	1	1	9	9	0	0
Total	225	155	196	91	59	33	371	300	5	5

### MUHLENBERG COUNTY

Group A Offenses	Pow	derly	All Other	Agencies		-		-	То	tal
By Category	Offe	nses	Offe	nses	Offe	nses	Offe	nses	Offe	nses
By Category	Reported	Cleared	Reported	Cleared	Reported	Cleared	Reported	Cleared	Reported	Cleared
Animal Cruelty	0	0	0	0					1	1
Arson	0	0	0	0					1	0
Assault Offenses	3	0	0	0					88	79
Bribery	1	0	0	0					1	0
Burglary/Breaking and Entering	1	1	0	0					54	16
Counterfeiting/Forgery	0	0	0	0					57	1
Destruction/Damage/Vandalism Of Property	1	0	0	0					20	11
Drug/Narcotic Offenses	4	4	88	60					494	401
Extortion/Blackmail	0	0	0	0					0	0
Fraud Offenses	0	0	0	0					11	5
Gambling Offenses	0	0	0	0					0	0
Homicide Offenses	0	0	0	0					4	2
Human Trafficking	0	0	0	0					0	0
Kidnapping/Abduction	0	0	0	0					2	1
Larceny/Theft Offenses	10	3	2	1					156	98
Motor Vehicle Theft	0	0	0	0					16	6
Pornography/Obscene Material	0	0	0	0					5	0
Prostitution Offenses	0	0	0	0					0	0
Robbery	0	0	0	0					2	0
Sex Offenses, Forcible	0	0	0	0					23	9
Sex Offenses, Nonforcible	0	0	0	0					3	1
Stolen Property Offenses (Receiving, etc.)	1	1	0	0					14	8
Weapon Law Violations	2	2	3	3					20	20
Total	23	11	93	64	0	0	0	0	972	659

## **Nelson County**

### A CRIME IS COMMITTED IN NELSON COUNTY APPROXIMATELY EVERY 4 HOURS

#### FULL TIME SWORN LAW ENFORCEMENT EMPLOYEES

Agency	Male	Female	Total
STATE POLICE	65	0	65
NELSON COUNTY SHERIFF'S OFFICE	4	0	4
BARDSTOWN POLICE DEPARTMENT	22	1	23
BLOOMFIELD POLICE DEPARTMENT	0	0	0
NEW HAVEN POLICE DEPARTMENT	1	0	1

\*\*Kentucky State Police Troopers may be assigned to multiple counties per post.



County Seat: Bardstown Population: 45,559 Registered Sex Offenders: 100

## NELSON COUNTY

Group A Offenses	State	Police	She	eriff	Bards	stown	Bloom	field PD	New Ha	iven PD	All Other	Agencies	То	tal
By Category	Offe	nses	Offe	nses	Offe	nses	Offe	nses	Offe	nses	Offe	nses	Offe	nses
By Calegory	Reported	Cleared	Reported	Cleared	Reported	Cleared	Reported	Cleared	Reported	Cleared	Reported	Cleared	Reported	Cleared
Animal Cruelty	0	0	0	0	0	0	0	0	0	0	0	0	0	0
Arson	0	0	2	1	1	0	0	0	0	0	0	0	3	1
Assault Offenses	6	5	85	59	86	61	0	0	0	0	11	0	188	125
Bribery	0	0	0	0	1	1	0	0	0	0	0	0	1	1
Burglary/Breaking and Entering	3	3	74	16	56	9	1	0	0	0	0	0	134	28
Counterfeiting/Forgery	50	50	56	1	16	5	0	0	0	0	0	0	122	56
Destruction/Damage/Vandalism Of Property	0	0	32	10	47	11	0	0	0	0	1	0	80	21
Drug/Narcotic Offenses	25	13	99	71	150	108	3	3	0	0	351	15	628	210
Extortion/Blackmail	0	0	0	0	0	0	0	0	0	0	0	0	0	0
Fraud Offenses	63	60	29	11	33	8	0	0	0	0	3	0	128	79
Gambling Offenses	0	0	0	0	0	0	0	0	0	0	0	0	0	0
Homicide Offenses	1	0	2	2	5	2	0	0	0	0	0	0	8	4
Human Trafficking	0	0	0	0	0	0	0	0	0	0	0	0	0	0
Kidnapping/Abduction	0	0	5	2	0	0	0	0	0	0	0	0	5	2
Larceny/Theft Offenses	4	2	115	6	185	54	2	1	0	0	1	0	307	63
Motor Vehicle Theft	4	0	24	7	37	2	0	0	0	0	0	0	65	9
Pornography/Obscene Material	50	30	14	12	7	4	0	0	0	0	0	0	71	46
Prostitution Offenses	0	0	0	0	0	0	0	0	0	0	0	0	0	0
Robbery	0	0	2	0	7	2	0	0	0	0	0	0	9	2
Sex Offenses, Forcible	6	4	46	40	9	4	0	0	0	0	0	0	61	48
Sex Offenses, Nonforcible	1	0	1	0	7	7	0	0	0	0	0	0	9	7
Stolen Property Offenses (Receiving, etc.)	3	2	10	4	8	7	0	0	0	0	2	0	23	13
Weapon Law Violations	0	0	4	3	11	6	0	0	0	0	11	0	26	9
Total	216	169	600	245	666	291	6	4	0	0	380	15	1868	724

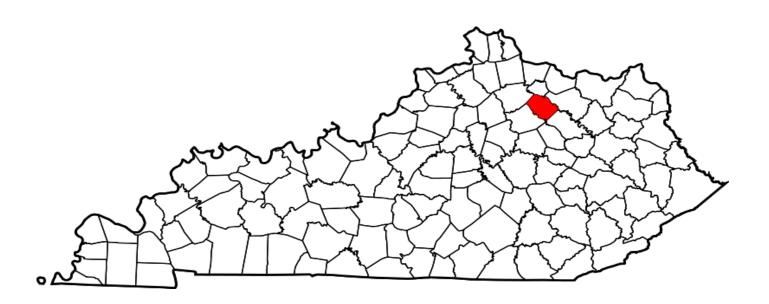
## **Nicholas County**

### A CRIME IS COMMITTED IN NICHOLAS COUNTY APPROXIMATELY EVERY 2 DAYS

#### FULL TIME SWORN LAW ENFORCEMENT EMPLOYEES

Agency	Male	Female	Total
STATE POLICE	34	0	34
NICHOLAS COUNTY SHERIFF'S OFFICE	4	0	4
CARLISLE POLICE DEPARTMENT	6	0	6

\*\*Kentucky State Police Troopers may be assigned to multiple counties per post.



County Seat: Carlisle Population: 7,084 Registered Sex Offenders: 22

### NICHOLAS COUNTY

Group A Offenses	State	Police	She	eriff	Car	lisle	All Other	Agencies	То	otal
By Category	Offe	nses	Offe	nses	Offe	nses	Offe	nses	Offe	nses
by category	Reported	Cleared	Reported	Cleared	Reported	Cleared	Reported	Cleared	Reported	Cleared
Animal Cruelty	0	0	0	0	0	0	0	0	0	0
Arson	1	0	0	0	0	0	0	0	1	0
Assault Offenses	8	8	2	0	8	8	0	0	18	16
Bribery	0	0	0	0	0	0	0	0	0	0
Burglary/Breaking and Entering	1	0	5	5	1	1	0	0	7	6
Counterfeiting/Forgery	0	0	17	17	7	7	0	0	24	24
Destruction/Damage/Vandalism Of Property	1	1	0	0	5	5	0	0	6	6
Drug/Narcotic Offenses	8	5	21	14	41	41	0	0	70	60
Extortion/Blackmail	0	0	0	0	0	0	0	0	0	0
Fraud Offenses	1	0	0	0	6	3	0	0	7	3
Gambling Offenses	0	0	0	0	0	0	0	0	0	0
Homicide Offenses	0	0	1	0	0	0	0	0	1	0
Human Trafficking	0	0	0	0	0	0	0	0	0	0
Kidnapping/Abduction	0	0	0	0	1	1	0	0	1	1
Larceny/Theft Offenses	4	2	6	3	8	5	0	0	18	10
Motor Vehicle Theft	0	0	2	2	1	1	0	0	3	3
Pornography/Obscene Material	0	0	0	0	1	1	0	0	1	1
Prostitution Offenses	0	0	0	0	0	0	0	0	0	0
Robbery	0	0	0	0	1	1	0	0	1	1
Sex Offenses, Forcible	7	4	0	0	2	1	0	0	9	5
Sex Offenses, Nonforcible	1	0	0	0	1	0	0	0	2	0
Stolen Property Offenses (Receiving, etc.)	3	3	2	2	2	2	0	0	7	7
Weapon Law Violations	1	1	3	3	3	3	0	0	7	7
Total	36	24	59	46	88	80	0	0	183	150

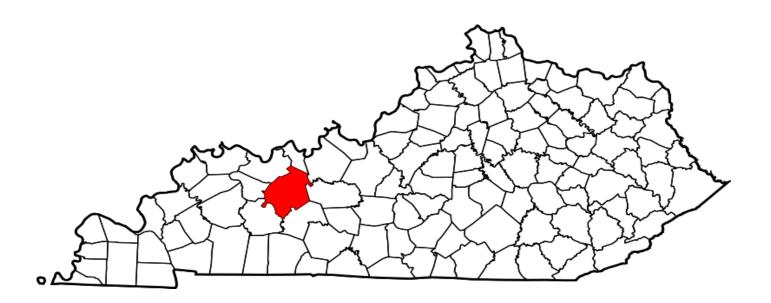
# **Ohio County**

### A CRIME IS COMMITTED IN OHIO COUNTY APPROXIMATELY EVERY 7 HOURS

#### FULL TIME SWORN LAW ENFORCEMENT EMPLOYEES

Agency	Male	Female	Total
STATE POLICE	51	0	51
OHIO COUNTY SHERIFF'S OFFICE	15	1	16
HARTFORD POLICE DEPARTMENT	6	0	6
CENTERTOWN POLICE DEPARTMENT	1	0	1
BEAVER DAM POLICE DEPARTMENT	5	0	5

\*\*Kentucky State Police Troopers may be assigned to multiple counties per post.



County Seat: Hartford Population: 24,378 Registered Sex Offenders: 92

# OHIO COUNTY

Group A Offenses	State	Police	She	eriff	Hart	ford	Beave	er Dam	Cente	rtown	All Other	Agencies	То	tal
By Category	Offe	nses	Offe	nses	Offe	nses								
By Calegoly	Reported	Cleared	Reported	Cleared	Reported	Cleared								
Animal Cruelty	0	0	0	0	0	0	0	0	0	0	0	0	0	0
Arson	5	0	0	0	0	0	0	0	0	0	0	0	5	0
Assault Offenses	60	56	101	51	7	7	16	15	0	0	0	0	184	129
Bribery	0	0	0	0	0	0	0	0	0	0	0	0	0	0
Burglary/Breaking and Entering	10	7	40	7	3	1	4	4	0	0	0	0	57	19
Counterfeiting/Forgery	0	0	3	2	0	0	5	5	0	0	0	0	8	7
Destruction/Damage/Vandalism Of Property	7	5	18	6	3	2	1	1	0	0	0	0	29	14
Drug/Narcotic Offenses	229	214	257	189	36	36	58	58	0	0	0	0	580	497
Extortion/Blackmail	0	0	0	0	0	0	0	0	0	0	0	0	0	0
Fraud Offenses	3	1	12	2	0	0	16	14	0	0	0	0	31	17
Gambling Offenses	0	0	0	0	0	0	0	0	0	0	0	0	0	0
Homicide Offenses	1	1	1	1	0	0	0	0	0	0	0	0	2	2
Human Trafficking	0	0	0	0	0	0	0	0	0	0	0	0	0	0
Kidnapping/Abduction	0	0	3	0	2	2	1	1	0	0	0	0	6	3
Larceny/Theft Offenses	20	10	70	5	5	5	38	38	2	0	0	0	135	58
Motor Vehicle Theft	3	2	14	0	2	0	8	6	0	0	0	0	27	8
Pornography/Obscene Material	6	2	0	0	0	0	0	0	0	0	0	0	6	2
Prostitution Offenses	0	0	0	0	0	0	0	0	0	0	0	0	0	0
Robbery	0	0	1	1	0	0	1	1	0	0	0	0	2	2
Sex Offenses, Forcible	20	10	19	12	1	1	0	0	0	0	0	0	40	23
Sex Offenses, Nonforcible	2	1	2	0	0	0	0	0	0	0	0	0	4	1
Stolen Property Offenses (Receiving, etc.)	6	4	5	4	1	1	6	6	0	0	0	0	18	15
Weapon Law Violations	12	12	10	7	2	2	2	2	0	0	0	0	26	23
Total	384	325	556	287	62	57	156	151	2	0	0	0	1160	820

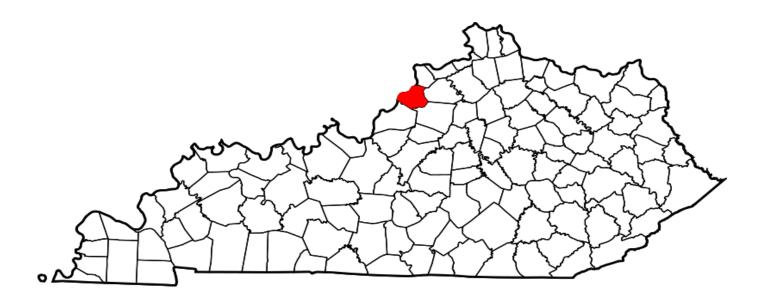
## **Oldham County**

### A CRIME IS COMMITTED IN OLDHAM COUNTY APPROXIMATELY EVERY 5 HOURS

#### FULL TIME SWORN LAW ENFORCEMENT EMPLOYEES

Agency	Male	Female	Total
STATE POLICE	35	1	36
OLDHAM COUNTY SHERIFF'S OFFICE	12	0	12
LAGRANGE POLICE DEPARTMENT	14	0	14
PEWEE VALLEY POLICE DEPARTMENT	1	0	1
OLDHAM COUNTY POLICE DEPARTMENT	32	0	32

\*\*Kentucky State Police Troopers may be assigned to multiple counties per post.



County Seat: LaGrange Population: 65,560 Registered Sex Offenders: 851

# OLDHAM COUNTY

Group A Offenses	State	Police	She	eriff	LaGr	ange	Pewee	Valley	Oldham	Co. PD	All Other	Agencies	То	tal
By Category	Offe	nses	Offe	nses	Offe	nses								
by category	Reported	Cleared	Reported	Cleared	Reported	Cleared								
Animal Cruelty	0	0	0	0	0	0	0	0	2	0	0	0	2	0
Arson	0	0	0	0	1	1	0	0	1	0	0	0	2	1
Assault Offenses	6	4	9	8	64	27	1	0	85	25	0	0	165	64
Bribery	1	0	0	0	0	0	0	0	0	0	0	0	1	0
Burglary/Breaking and Entering	2	0	3	1	22	4	2	0	127	2	0	0	156	7
Counterfeiting/Forgery	4	2	0	0	5	1	0	0	8	0	0	0	17	3
Destruction/Damage/Vandalism Of Property	0	0	2	2	53	10	0	0	84	7	0	0	139	19
Drug/Narcotic Offenses	40	32	2	2	53	42	0	0	48	38	0	0	143	114
Extortion/Blackmail	0	0	0	0	1	0	0	0	1	0	0	0	2	0
Fraud Offenses	4	2	0	0	67	19	0	0	117	3	0	0	188	24
Gambling Offenses	0	0	0	0	0	0	0	0	0	0	0	0	0	0
Homicide Offenses	1	0	0	0	1	1	0	0	9	0	0	0	11	1
Human Trafficking	0	0	0	0	0	0	0	0	0	0	0	0	0	0
Kidnapping/Abduction	1	1	0	0	1	0	0	0	1	0	0	0	3	1
Larceny/Theft Offenses	4	0	3	3	167	25	5	3	304	16	0	0	483	47
Motor Vehicle Theft	1	1	0	0	13	1	0	0	28	5	0	0	42	7
Pornography/Obscene Material	12	12	0	0	1	0	0	0	18	6	0	0	31	18
Prostitution Offenses	0	0	0	0	0	0	0	0	0	0	0	0	0	0
Robbery	0	0	0	0	8	2	0	0	5	1	0	0	13	3
Sex Offenses, Forcible	3	2	0	0	5	3	0	0	30	6	0	0	38	11
Sex Offenses, Nonforcible	0	0	0	0	0	0	0	0	0	0	0	0	0	0
Stolen Property Offenses (Receiving, etc.)	1	1	0	0	18	6	0	0	15	3	0	0	34	10
Weapon Law Violations	1	1	1	0	2	0	0	0	1	1	0	0	5	2
Total	81	58	20	16	482	142	8	3	884	113	0	0	1475	332

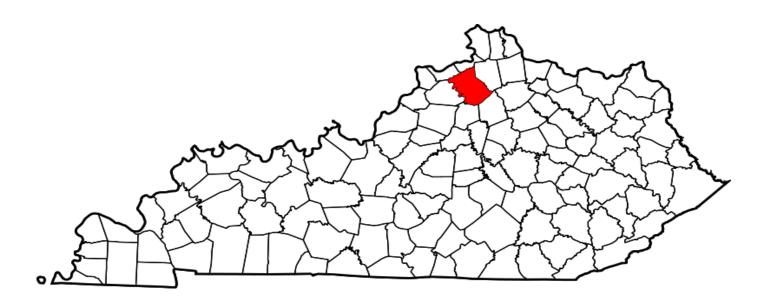
## **Owen County**

### A CRIME IS COMMITTED IN OWEN COUNTY APPROXIMATELY EVERY 1.5 DAYS

#### FULL TIME SWORN LAW ENFORCEMENT EMPLOYEES

Agency	Male	Female	Total
STATE POLICE	35	1	36
OWEN COUNTY SHERIFF'S OFFICE	5	0	5
OWENTON POLICE DEPARTMENT	4	0	4

\*\*Kentucky State Police Troopers may be assigned to multiple counties per post.



County Seat: Owenton Population: 10,642 Registered Sex Offenders: 37

## OWEN COUNTY

Group A Offenses	State	Police	She	eriff	Owe	nton	All Other	Agencies	То	tal
By Category	Offe	nses	Offe	nses	Offe	nses	Offe	nses	Offe	nses
by category	Reported	Cleared	Reported	Cleared	Reported	Cleared	Reported	Cleared	Reported	Cleared
Animal Cruelty	0	0	0	0	0	0	1	0	1	0
Arson	1	0	0	0	0	0	0	0	1	0
Assault Offenses	38	33	1	1	3	2	0	0	42	36
Bribery	0	0	0	0	0	0	0	0	0	0
Burglary/Breaking and Entering	11	3	18	2	4	0	0	0	33	5
Counterfeiting/Forgery	1	1	2	2	0	0	0	0	3	3
Destruction/Damage/Vandalism Of Property	2	0	6	1	3	0	0	0	11	1
Drug/Narcotic Offenses	26	21	38	31	19	5	0	0	83	57
Extortion/Blackmail	0	0	0	0	0	0	0	0	0	0
Fraud Offenses	6	3	0	0	0	0	0	0	6	3
Gambling Offenses	0	0	0	0	0	0	0	0	0	0
Homicide Offenses	0	0	0	0	0	0	0	0	0	0
Human Trafficking	0	0	0	0	0	0	0	0	0	0
Kidnapping/Abduction	0	0	0	0	0	0	0	0	0	0
Larceny/Theft Offenses	15	3	20	2	6	2	0	0	41	7
Motor Vehicle Theft	5	1	1	0	1	0	0	0	7	1
Pornography/Obscene Material	1	1	0	0	0	0	0	0	1	1
Prostitution Offenses	0	0	0	0	0	0	0	0	0	0
Robbery	1	1	0	0	0	0	0	0	1	1
Sex Offenses, Forcible	12	10	0	0	0	0	0	0	12	10
Sex Offenses, Nonforcible	3	2	0	0	0	0	0	0	3	2
Stolen Property Offenses (Receiving, etc.)	0	0	1	1	0	0	0	0	1	1
Weapon Law Violations	1	1	3	3	0	0	0	0	4	4
Total	123	80	90	43	36	9	1	0	250	132

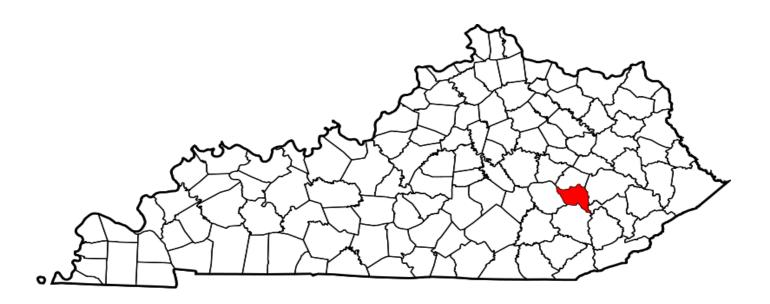
## **Owsley County**

### A CRIME IS COMMITTED IN OWSLEY COUNTY APPROXIMATELY EVERY 24 HOURS

#### FULL TIME SWORN LAW ENFORCEMENT EMPLOYEES

Agency	Male	Female	Total
STATE POLICE	38	1	39
OWSLEY COUNTY SHERIFF'S OFFICE	3	0	3
BOONEVILLE POLICE DEPARTMENT	1	0	1

\*\*Kentucky State Police Troopers may be assigned to multiple counties per post.



County Seat: Booneville Population: 4,491 Registered Sex Offenders: 9

## OWSLEY COUNTY

Group A Offenses	State	Police	She	eriff	Boone	ville PD	All Other	Agencies	То	tal
By Category	Offe	nses	Offe	nses	Offe	nses	Offe	nses	Offe	nses
by category	Reported	Cleared	Reported	Cleared	Reported	Cleared	Reported	Cleared	Reported	Cleared
Animal Cruelty	0	0	0	0	0	0	0	0	0	0
Arson	0	0	0	0	0	0	0	0	0	0
Assault Offenses	13	13	42	9	0	0	0	0	55	22
Bribery	0	0	0	0	0	0	0	0	0	0
Burglary/Breaking and Entering	6	0	21	1	0	0	0	0	27	1
Counterfeiting/Forgery	0	0	1	0	0	0	0	0	1	0
Destruction/Damage/Vandalism Of Property	2	1	17	2	0	0	0	0	19	3
Drug/Narcotic Offenses	21	4	75	6	0	0	0	0	96	10
Extortion/Blackmail	0	0	0	0	0	0	0	0	0	0
Fraud Offenses	0	0	0	0	0	0	0	0	0	0
Gambling Offenses	0	0	0	0	0	0	0	0	0	0
Homicide Offenses	2	2	0	0	0	0	0	0	2	2
Human Trafficking	0	0	0	0	0	0	0	0	0	0
Kidnapping/Abduction	0	0	3	0	0	0	0	0	3	0
Larceny/Theft Offenses	4	1	28	0	0	0	0	0	32	1
Motor Vehicle Theft	2	0	7	0	0	0	0	0	9	0
Pornography/Obscene Material	0	0	0	0	0	0	0	0	0	0
Prostitution Offenses	0	0	0	0	0	0	0	0	0	0
Robbery	1	0	3	0	0	0	0	0	4	0
Sex Offenses, Forcible	2	2	0	0	0	0	0	0	2	2
Sex Offenses, Nonforcible	0	0	0	0	0	0	0	0	0	0
Stolen Property Offenses (Receiving, etc.)	0	0	12	1	0	0	0	0	12	1
Weapon Law Violations	2	2	11	1	0	0	1	1	14	4
Total	55	25	220	20	0	0	1	1	276	46

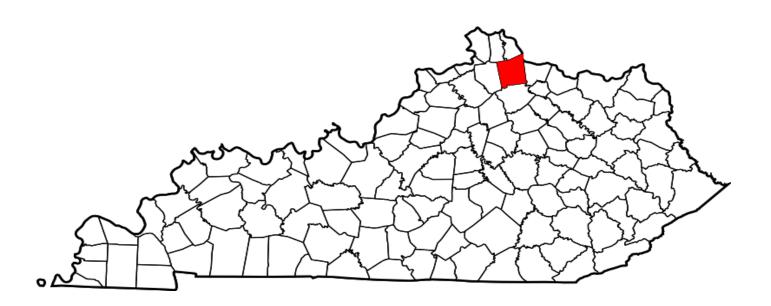
## **Pendleton County**

### A CRIME IS COMMITTED IN PENDLETON COUNTY APPROXIMATELY EVERY 24 HOURS

#### FULL TIME SWORN LAW ENFORCEMENT EMPLOYEES

Agency	Male	Female	Total
STATE POLICE	34	0	34
PENDLETON COUNTY SHERIFF'S OFFICE	7	0	7
FALMOUTH POLICE DEPARTMENT	7	0	7

\*\*Kentucky State Police Troopers may be assigned to multiple counties per post.



County Seat: Falmouth Population: 14,560 Registered Sex Offenders: 51

### PENDLETON COUNTY

Group A Offenses	State	Police	She	eriff	Falm	outh	All Other	Agencies	То	tal
By Category	Offe	nses	Offe	nses	Offe	nses	Offe	nses	Offe	nses
By Calegory	Reported	Cleared	Reported	Cleared	Reported	Cleared	Reported	Cleared	Reported	Cleared
Animal Cruelty	0	0	0	0	1	0	0	0	1	0
Arson	0	0	1	0	0	0	0	0	1	0
Assault Offenses	39	31	28	5	15	8	0	0	82	44
Bribery	0	0	0	0	0	0	0	0	0	0
Burglary/Breaking and Entering	8	2	18	2	5	2	0	0	31	6
Counterfeiting/Forgery	0	0	19	12	1	1	0	0	20	13
Destruction/Damage/Vandalism Of Property	4	3	33	1	7	0	0	0	44	4
Drug/Narcotic Offenses	40	18	4	0	11	11	0	0	55	29
Extortion/Blackmail	0	0	0	0	0	0	0	0	0	0
Fraud Offenses	0	0	6	1	1	0	0	0	7	1
Gambling Offenses	0	0	0	0	0	0	0	0	0	0
Homicide Offenses	0	0	0	0	0	0	0	0	0	0
Human Trafficking	0	0	0	0	0	0	0	0	0	0
Kidnapping/Abduction	4	4	0	0	0	0	0	0	4	4
Larceny/Theft Offenses	14	4	34	2	23	5	0	0	71	11
Motor Vehicle Theft	3	2	6	1	2	1	0	0	11	4
Pornography/Obscene Material	18	18	0	0	0	0	0	0	18	18
Prostitution Offenses	0	0	0	0	0	0	0	0	0	0
Robbery	0	0	0	0	2	1	0	0	2	1
Sex Offenses, Forcible	16	5	4	4	0	0	0	0	20	9
Sex Offenses, Nonforcible	2	2	0	0	0	0	0	0	2	2
Stolen Property Offenses (Receiving, etc.)	3	2	1	0	0	0	0	0	4	2
Weapon Law Violations	3	1	0	0	0	0	0	0	3	1
Total	154	92	154	28	68	29	0	0	376	149

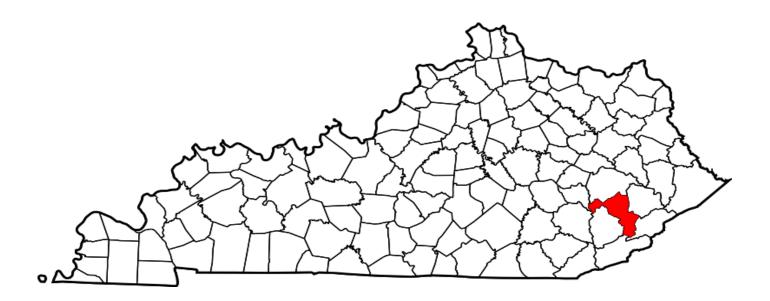
## Perry County

### A CRIME IS COMMITTED IN PERRY COUNTY APPROXIMATELY EVERY 6 HOURS

#### FULL TIME SWORN LAW ENFORCEMENT EMPLOYEES

Agency	Male	Female	Total
STATE POLICE	38	1	39
PERRY COUNTY SHERIFF'S OFFICE	10	0	10
HAZARD POLICE DEPARTMENT	24	1	25

\*\*Kentucky State Police Troopers may be assigned to multiple counties per post.



County Seat: Hazard Population: 27,343 Registered Sex Offenders: 85

## PERRY COUNTY

Group A Offenses	State	Police	She	eriff	Haz	ard	All Other	Agencies		-	То	tal
By Category	Offe	nses	Offe	nses	Offe	nses	Offe	nses	Offe	nses	Offe	nses
by category	Reported	Cleared	Reported	Cleared	Reported	Cleared	Reported	Cleared	Reported	Cleared	Reported	Cleared
Animal Cruelty	0	0	3	1	2	2	0	0			5	3
Arson	4	0	0	0	0	0	0	0			4	0
Assault Offenses	89	71	8	7	41	30	2	0			140	108
Bribery	0	0	0	0	0	0	0	0			0	0
Burglary/Breaking and Entering	65	6	5	0	26	3	0	0			96	9
Counterfeiting/Forgery	5	3	0	0	31	18	0	0			36	21
Destruction/Damage/Vandalism Of Property	24	13	3	0	10	4	0	0			37	17
Drug/Narcotic Offenses	180	123	20	19	345	156	0	0			545	298
Extortion/Blackmail	0	0	0	0	0	0	0	0			0	0
Fraud Offenses	5	0	2	2	33	26	1	0			41	28
Gambling Offenses	0	0	0	0	1	0	0	0			1	0
Homicide Offenses	28	28	3	3	0	0	0	0			31	31
Human Trafficking	0	0	0	0	0	0	0	0			0	0
Kidnapping/Abduction	0	0	1	0	0	0	0	0			1	0
Larceny/Theft Offenses	53	15	16	3	295	161	1	1			365	180
Motor Vehicle Theft	19	1	6	0	10	2	0	0			35	3
Pornography/Obscene Material	6	6	0	0	0	0	4	0			10	6
Prostitution Offenses	0	0	0	0	0	0	0	0			0	0
Robbery	8	3	1	1	2	0	0	0			11	4
Sex Offenses, Forcible	11	3	0	0	3	2	0	0			14	5
Sex Offenses, Nonforcible	21	15	0	0	1	1	0	0			22	16
Stolen Property Offenses (Receiving, etc.)	5	1	4	2	9	4	0	0			18	7
Weapon Law Violations	4	2	1	1	6	0	0	0			11	3
Total	527	290	73	39	815	409	8	1	0	0	1423	739

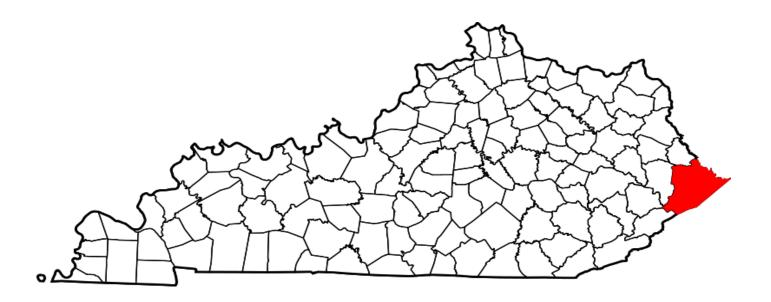
## **Pike County**

### A CRIME IS COMMITTED IN PIKE COUNTY APPROXIMATELY EVERY 3 HOURS

#### FULL TIME SWORN LAW ENFORCEMENT EMPLOYEES

Agency	Male	Female	Total
STATE POLICE	73	1	74
PIKE COUNTY SHERIFF'S OFFICE	8	0	8
COAL RUN VILLAGE POLICE DEPARTMENT	3	0	3
ELKHORN CITY POLICE DEPARTMENT	1	0	1
PIKEVILLE POLICE DEPARTMENT	21	0	21

\*\*Kentucky State Police Troopers may be assigned to multiple counties per post.



County Seat: Pikeville Population: 60,555 Registered Sex Offenders: 113

## PIKE COUNTY

Group A Offenses	State	Police	She	eriff	Coal Ru	n Village	Elkhorn	City PD	Pike	ville	All Other	Agencies	То	tal
By Category	Offe	nses	Offe	nses	Offe	nses	Offe	nses	Offe	nses	Offe	nses	Offe	nses
by calegoly	Reported	Cleared	Reported	Cleared	Reported	Cleared	Reported	Cleared	Reported	Cleared	Reported	Cleared	Reported	Cleared
Animal Cruelty	3	3	0	0	0	0	0	0	1	1	0	0	4	4
Arson	7	1	0	0	0	0	0	0	0	0	0	0	7	1
Assault Offenses	151	118	11	9	0	0	0	0	55	40	0	0	217	167
Bribery	0	0	0	0	0	0	0	0	0	0	0	0	0	0
Burglary/Breaking and Entering	69	13	17	4	8	1	1	0	51	31	0	0	146	49
Counterfeiting/Forgery	12	6	7	4	1	0	0	0	16	2	0	0	36	12
Destruction/Damage/Vandalism Of Property	20	15	6	3	6	2	0	0	42	12	1	1	75	33
Drug/Narcotic Offenses	412	123	55	46	6	6	0	0	452	396	0	0	925	571
Extortion/Blackmail	0	0	0	0	0	0	0	0	0	0	0	0	0	0
Fraud Offenses	12	5	18	6	2	0	0	0	28	7	0	0	60	18
Gambling Offenses	0	0	0	0	0	0	0	0	0	0	0	0	0	0
Homicide Offenses	1	1	0	0	0	0	0	0	1	1	0	0	2	2
Human Trafficking	0	0	0	0	0	0	0	0	0	0	0	0	0	0
Kidnapping/Abduction	4	1	0	0	0	0	0	0	1	1	0	0	5	2
Larceny/Theft Offenses	79	28	115	86	29	21	3	1	437	242	0	0	663	378
Motor Vehicle Theft	34	6	2	0	0	0	0	0	5	1	0	0	41	7
Pornography/Obscene Material	3	0	1	0	0	0	0	0	0	0	0	0	4	0
Prostitution Offenses	0	0	13	13	0	0	0	0	1	1	0	0	14	14
Robbery	11	2	1	0	1	0	0	0	3	1	0	0	16	3
Sex Offenses, Forcible	24	10	9	0	1	1	0	0	8	4	0	0	42	15
Sex Offenses, Nonforcible	4	0	2	1	0	0	0	0	0	0	0	0	6	1
Stolen Property Offenses (Receiving, etc.)	8	6	1	1	0	0	0	0	12	6	0	0	21	13
Weapon Law Violations	9	6	6	4	0	0	0	0	8	3	0	0	23	13
Total	863	344	264	177	54	31	4	1	1121	749	1	1	2307	1303

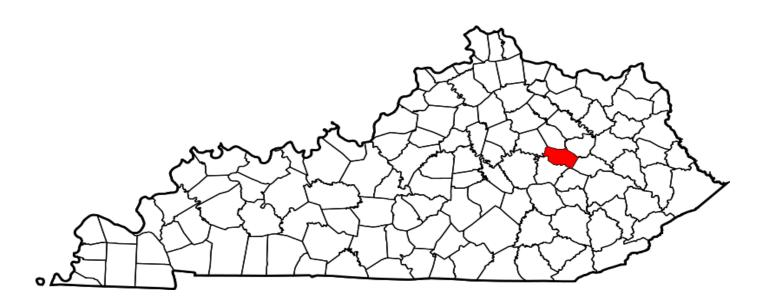
## **Powell County**

### A CRIME IS COMMITTED IN POWELL COUNTY APPROXIMATELY EVERY 14 HOURS

#### FULL TIME SWORN LAW ENFORCEMENT EMPLOYEES

Agency	Male	Female	Total
STATE POLICE	58	3	61
POWELL COUNTY SHERIFF'S OFFICE	3	0	3
CLAY CITY POLICE DEPARTMENT	4	0	4
STANTON POLICE DEPARTMENT	7	0	7

\*\*Kentucky State Police Troopers may be assigned to multiple counties per post.



County Seat: Stanton Population: 12,308 Registered Sex Offenders: 63

## POWELL COUNTY

Group A Offenses	State	Police	She	eriff	Clay	' City	Star	nton	All Other	Agencies	То	tal
By Category	Offe	nses	Offe	nses	Offe	nses	Offe	nses	Offe	nses	Offe	nses
By Calegory	Reported	Cleared	Reported	Cleared	Reported	Cleared	Reported	Cleared	Reported	Cleared	Reported	Cleared
Animal Cruelty	0	0	14	0	0	0	0	0	0	0	14	0
Arson	1	0	0	0	0	0	0	0	0	0	1	0
Assault Offenses	21	19	4	2	14	14	7	6	0	0	46	41
Bribery	0	0	0	0	0	0	0	0	0	0	0	0
Burglary/Breaking and Entering	10	4	10	1	8	2	16	1	0	0	44	8
Counterfeiting/Forgery	1	0	0	0	13	0	3	1	0	0	17	1
Destruction/Damage/Vandalism Of Property	3	1	5	1	6	2	15	3	2	0	31	7
Drug/Narcotic Offenses	24	8	23	2	128	57	80	48	0	0	255	115
Extortion/Blackmail	0	0	0	0	0	0	0	0	0	0	0	0
Fraud Offenses	1	0	2	0	1	0	22	2	0	0	26	2
Gambling Offenses	0	0	0	0	0	0	0	0	0	0	0	0
Homicide Offenses	2	1	0	0	0	0	0	0	0	0	2	1
Human Trafficking	0	0	0	0	0	0	0	0	0	0	0	0
Kidnapping/Abduction	0	0	0	0	0	0	0	0	0	0	0	0
Larceny/Theft Offenses	10	1	22	0	20	10	51	11	3	0	106	22
Motor Vehicle Theft	3	1	7	0	0	0	2	1	0	0	12	2
Pornography/Obscene Material	2	2	0	0	0	0	2	0	0	0	4	2
Prostitution Offenses	0	0	0	0	0	0	0	0	0	0	0	0
Robbery	0	0	0	0	0	0	3	2	0	0	3	2
Sex Offenses, Forcible	13	2	1	0	1	0	1	0	0	0	16	2
Sex Offenses, Nonforcible	1	0	0	0	0	0	1	1	0	0	2	1
Stolen Property Offenses (Receiving, etc.)	2	1	1	0	2	0	3	1	0	0	8	2
Weapon Law Violations	1	1	2	2	3	2	1	1	0	0	7	6
Total	95	41	91	8	196	87	207	78	5	0	594	214

## Pulaski County

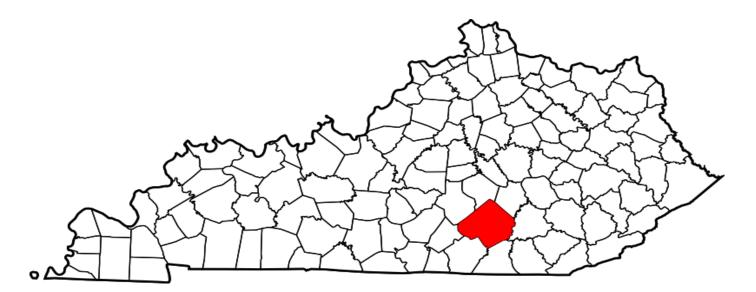
### A CRIME IS COMMITTED IN PULASKI COUNTY APPROXIMATELY EVERY 3 HOURS

#### FULL TIME SWORN LAW ENFORCEMENT EMPLOYEES

Agency	Male	Female	Total
STATE POLICE	52	3	55
PULASKI COUNTY SHERIFF'S OFFICE	32	0	32
PULASKI COUNTY DETENTION CENTER	27	14	41
PULASKI COUNTY CONSTABLE DISTRICT 5	1	0	1
SOMERSET POLICE DEPARTMENT	31	1	32
BURNSIDE POLICE DEPARTMENT	5	0	5
FERGUSON POLICE DEPARTMENT	1	0	1
LAKE CUMBERLAND TASK FORCE	3	0	3
UNITE DRUG TASK FORCE	3	0	3

\*\*Kentucky State Police Troopers may be assigned to multiple counties per post.

\*\*Task Forces cover multiple counties.



County Seat: Somerset Population: 63,956 Registered Sex Offenders: 153

## PULASKI COUNTY

Group A Offenses	State	Police	She	eriff	Pulaski D	et. Center	Som	erset	Burnside	
By Category	Offe	nses	Offe	nses	Offe	nses	Offe	nses	Offe	nses
by category	Reported	Cleared	Reported	Cleared	Reported	Cleared	Reported	Cleared	Reported	Cleared
Animal Cruelty	0	0	2	0	0	0	3	3	0	0
Arson	0	0	4	0	0	0	3	0	0	0
Assault Offenses	16	14	111	36	10	10	127	77	10	8
Bribery	0	0	0	0	0	0	1	0	0	0
Burglary/Breaking and Entering	2	0	200	8	0	0	82	23	12	2
Counterfeiting/Forgery	3	2	17	1	0	0	94	77	4	3
Destruction/Damage/Vandalism Of Property	3	1	34	3	0	0	53	12	5	0
Drug/Narcotic Offenses	79	69	128	29	2	2	363	253	26	23
Extortion/Blackmail	1	1	0	0	0	0	0	0	0	0
Fraud Offenses	4	1	19	2	0	0	166	17	5	2
Gambling Offenses	0	0	0	0	0	0	0	0	0	0
Homicide Offenses	2	0	1	0	0	0	0	0	0	0
Human Trafficking	0	0	0	0	0	0	0	0	0	0
Kidnapping/Abduction	0	0	3	0	0	0	5	2	0	0
Larceny/Theft Offenses	15	1	311	9	0	0	399	158	57	25
Motor Vehicle Theft	3	1	63	3	0	0	45	0	2	0
Pornography/Obscene Material	28	5	3	0	0	0	2	1	0	0
Prostitution Offenses	0	0	0	0	0	0	0	0	0	0
Robbery	1	1	6	0	1	1	9	3	0	0
Sex Offenses, Forcible	23	11	7	1	0	0	5	0	0	0
Sex Offenses, Nonforcible	11	1	10	0	0	0	0	0	0	0
Stolen Property Offenses (Receiving, etc.)	5	3	8	0	0	0	30	21	0	0
Weapon Law Violations	12	8	13	2	0	0	23	17	3	3
Total	208	119	940	94	13	13	1410	664	124	66

## PULASKI COUNTY

Group A Offenses	Ferg	uson	Lake Cum	berland TF	Constab	le Dist. 5	All Other	Agencies	Total	
By Category	Offe	nses	Offe	nses	Offe	nses	Offe	nses	Offe	nses
by ballegoly	Reported	Cleared	Reported	Cleared	Reported	Cleared	Reported	Cleared	Reported	Cleared
Animal Cruelty	0	0	0	0	1	1	0	0	6	4
Arson	0	0	0	0	0	0	0	0	7	0
Assault Offenses	0	0	0	0	13	10	0	0	287	155
Bribery	0	0	0	0	0	0	0	0	1	0
Burglary/Breaking and Entering	1	0	0	0	0	0	0	0	297	33
Counterfeiting/Forgery	0	0	0	0	0	0	0	0	118	83
Destruction/Damage/Vandalism Of Property	0	0	0	0	2	2	0	0	97	18
Drug/Narcotic Offenses	0	0	8	0	17	12	1	0	624	388
Extortion/Blackmail	0	0	0	0	0	0	0	0	1	1
Fraud Offenses	0	0	0	0	7	4	0	0	201	26
Gambling Offenses	0	0	0	0	0	0	0	0	0	0
Homicide Offenses	0	0	0	0	1	1	0	0	4	1
Human Trafficking	0	0	0	0	0	0	0	0	0	0
Kidnapping/Abduction	0	0	0	0	1	1	0	0	9	3
Larceny/Theft Offenses	2	0	0	0	1	0	5	5	790	198
Motor Vehicle Theft	0	0	0	0	0	0	0	0	113	4
Pornography/Obscene Material	0	0	0	0	0	0	0	0	33	6
Prostitution Offenses	0	0	0	0	0	0	0	0	0	0
Robbery	0	0	0	0	1	1	0	0	18	6
Sex Offenses, Forcible	0	0	0	0	0	0	0	0	35	12
Sex Offenses, Nonforcible	0	0	0	0	0	0	0	0	21	1
Stolen Property Offenses (Receiving, etc.)	0	0	0	0	3	3	0	0	46	27
Weapon Law Violations	0	0	0	0	4	2	0	0	55	32
Total	3	0	8	0	51	37	6	5	2763	998

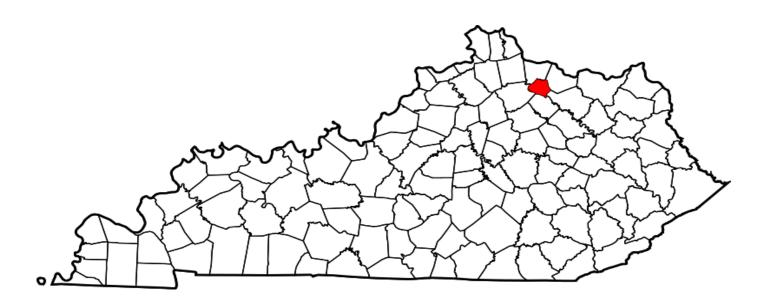
# **Robertson County**

#### A CRIME IS COMMITTED IN ROBERTSON COUNTY APPROXIMATELY EVERY 4.5 DAYS

#### FULL TIME SWORN LAW ENFORCEMENT EMPLOYEES

Agency	Male	Female	Total
STATE POLICE	34	0	34
ROBERTSON COUNTY SHERIFF'S OFFICE	1	0	1

\*\*Kentucky State Police Troopers may be assigned to multiple counties per post.



County Seat: Mt. Olivet Population: 2,155 Registered Sex Offenders: 10

### ROBERTSON COUNTY

Group A Offenses	State	Police	She	eriff	All Other	Agencies		-	То	otal
By Category	Offe	nses	Offe	nses	Offe	nses	Offe	nses	Offe	nses
by category	Reported	Cleared	Reported	Cleared	Reported	Cleared	Reported	Cleared	Reported	Cleared
Animal Cruelty	0	0	0	0	0	0			0	0
Arson	0	0	0	0	0	0			0	0
Assault Offenses	4	3	3	3	0	0			7	6
Bribery	0	0	0	0	0	0			0	0
Burglary/Breaking and Entering	1	0	3	3	0	0			4	3
Counterfeiting/Forgery	0	0	1	1	0	0			1	1
Destruction/Damage/Vandalism Of Property	1	0	5	5	0	0			6	5
Drug/Narcotic Offenses	7	3	4	4	0	0			11	7
Extortion/Blackmail	0	0	0	0	0	0			0	0
Fraud Offenses	0	0	6	6	0	0			6	6
Gambling Offenses	0	0	0	0	0	0			0	0
Homicide Offenses	0	0	0	0	0	0			0	0
Human Trafficking	0	0	0	0	0	0			0	0
Kidnapping/Abduction	0	0	0	0	0	0			0	0
Larceny/Theft Offenses	5	4	25	23	0	0			30	27
Motor Vehicle Theft	0	0	2	2	0	0			2	2
Pornography/Obscene Material	0	0	0	0	0	0			0	0
Prostitution Offenses	0	0	0	0	0	0			0	0
Robbery	0	0	0	0	0	0			0	0
Sex Offenses, Forcible	0	0	0	0	0	0			0	0
Sex Offenses, Nonforcible	0	0	0	0	0	0			0	0
Stolen Property Offenses (Receiving, etc.)	0	0	10	10	0	0			10	10
Weapon Law Violations	0	0	0	0	0	0			0	0
Total	18	10	59	57	0	0	0	0	77	67

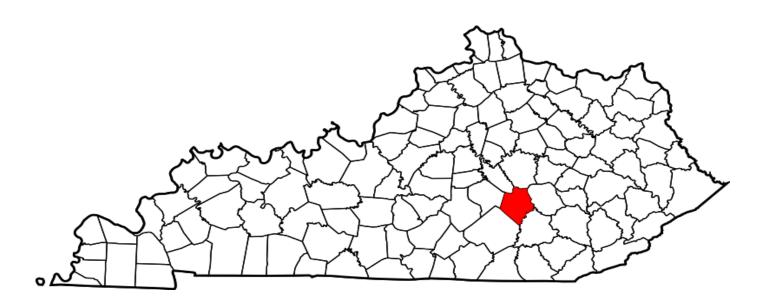
### Rockcastle County

### A CRIME IS COMMITTED IN ROCKCASTLE COUNTY APPROXIMATELY EVERY 12 HOURS

#### FULL TIME SWORN LAW ENFORCEMENT EMPLOYEES

Agency	Male	Female	Total
STATE POLICE	52	3	55
ROCKCASTLE COUNTY SHERIFF'S OFFICE	5	0	5
MOUNT VERNON POLICE DEPARTMENT	7	0	7
BRODHEAD POLICE DEPARTMENT	1	0	1

\*\*Kentucky State Police Troopers may be assigned to multiple counties per post.



County Seat: Mt. Vernon Population: 16,850 Registered Sex Offenders: 39

## ROCKCASTLE COUNTY

Group A Offenses	State	Police	She	eriff	Mount	Vernon	Brod	head	All Other	Agencies	То	tal
By Category	Offe	nses	Offe	nses	Offe	nses	Offe	nses	Offe	nses	Offe	nses
by category	Reported	Cleared	Reported	Cleared	Reported	Cleared	Reported	Cleared	Reported	Cleared	Reported	Cleared
Animal Cruelty	1	1	0	0	0	0	0	0	0	0	1	1
Arson	1	0	0	0	2	0	0	0	0	0	3	0
Assault Offenses	42	38	13	11	19	19	0	0	1	1	75	69
Bribery	0	0	0	0	0	0	0	0	0	0	0	0
Burglary/Breaking and Entering	23	7	15	4	19	6	0	0	1	1	58	18
Counterfeiting/Forgery	8	4	1	0	22	0	0	0	0	0	31	4
Destruction/Damage/Vandalism Of Property	17	12	3	1	6	3	0	0	5	5	31	21
Drug/Narcotic Offenses	137	117	35	27	143	110	0	0	2	2	317	256
Extortion/Blackmail	0	0	0	0	0	0	0	0	0	0	0	0
Fraud Offenses	8	2	1	0	5	4	0	0	1	1	15	7
Gambling Offenses	0	0	0	0	2	0	0	0	0	0	2	0
Homicide Offenses	0	0	0	0	0	0	0	0	0	0	0	0
Human Trafficking	0	0	0	0	0	0	0	0	0	0	0	0
Kidnapping/Abduction	0	0	0	0	1	1	0	0	0	0	1	1
Larceny/Theft Offenses	37	11	9	1	23	9	0	0	0	0	69	21
Motor Vehicle Theft	11	6	10	1	5	1	0	0	1	1	27	9
Pornography/Obscene Material	0	0	0	0	0	0	0	0	0	0	0	0
Prostitution Offenses	0	0	0	0	0	0	0	0	0	0	0	0
Robbery	1	1	2	0	0	0	0	0	0	0	3	1
Sex Offenses, Forcible	11	7	0	0	2	1	0	0	0	0	13	8
Sex Offenses, Nonforcible	1	1	0	0	0	0	0	0	0	0	1	1
Stolen Property Offenses (Receiving, etc.)	15	14	3	1	3	2	0	0	2	2	23	19
Weapon Law Violations	4	4	4	4	9	9	0	0	0	0	17	17
Total	317	225	96	50	261	165	0	0	13	13	687	453

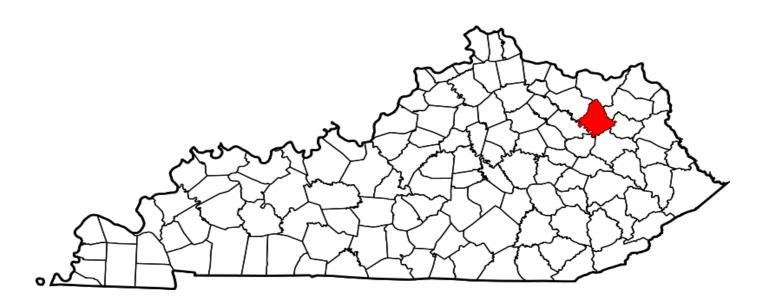
## **Rowan County**

### A CRIME IS COMMITTED IN ROWAN COUNTY APPROXIMATELY EVERY 9 HOURS

#### FULL TIME SWORN LAW ENFORCEMENT EMPLOYEES

Agency	Male	Female	Total
STATE POLICE	58	3	61
ROWAN COUNTY SHERIFF'S OFFICE	11	0	11
MOREHEAD POLICE DEPARTMENT	20	0	20
MOREHEAD STATE UNIVERSITY	15	1	16

\*\*Kentucky State Police Troopers may be assigned to multiple counties per post.



County Seat: Morehead Population: 24,451 Registered Sex Offenders: 53

# ROWAN COUNTY

Group A Offenses	State	Police	She	eriff	Moreh	ead PD	Morehead	University	All Other	Agencies	То	otal
By Category	Offe	nses	Offe	nses	Offe	nses	Offe	nses	Offe	nses	Offe	nses
by category	Reported	Cleared	Reported	Cleared	Reported	Cleared	Reported	Cleared	Reported	Cleared	Reported	Cleared
Animal Cruelty	1	1	0	0	1	1	0	0	0	0	2	2
Arson	0	0	1	1	3	0	0	0	0	0	4	1
Assault Offenses	39	34	48	30	78	33	14	6	0	0	179	103
Bribery	0	0	0	0	0	0	0	0	0	0	0	0
Burglary/Breaking and Entering	32	11	13	1	18	1	15	5	0	0	78	18
Counterfeiting/Forgery	16	14	3	0	17	0	0	0	0	0	36	14
Destruction/Damage/Vandalism Of Property	12	2	14	1	23	3	13	0	0	0	62	6
Drug/Narcotic Offenses	55	36	69	30	66	58	5	1	0	0	195	125
Extortion/Blackmail	0	0	0	0	0	0	0	0	0	0	0	0
Fraud Offenses	10	3	4	0	13	0	8	0	0	0	35	3
Gambling Offenses	0	0	0	0	0	0	0	0	0	0	0	0
Homicide Offenses	1	0	0	0	1	0	0	0	0	0	2	0
Human Trafficking	0	0	0	0	0	0	0	0	0	0	0	0
Kidnapping/Abduction	0	0	1	1	4	2	0	0	0	0	5	3
Larceny/Theft Offenses	56	14	49	7	134	44	41	3	2	0	282	68
Motor Vehicle Theft	6	2	6	3	4	0	0	0	0	0	16	5
Pornography/Obscene Material	2	0	0	0	1	0	0	0	0	0	3	0
Prostitution Offenses	0	0	0	0	0	0	0	0	0	0	0	0
Robbery	1	0	1	0	3	1	0	0	0	0	5	1
Sex Offenses, Forcible	10	7	1	0	9	1	2	1	0	0	22	9
Sex Offenses, Nonforcible	1	0	0	0	1	1	0	0	0	0	2	1
Stolen Property Offenses (Receiving, etc.)	10	5	7	2	5	1	1	0	2	0	25	8
Weapon Law Violations	0	0	2	2	2	2	0	0	0	0	4	4
Total	252	129	219	78	383	148	99	16	4	0	957	371

# **Russell County**

#### A CRIME IS COMMITTED IN RUSSELL COUNTY APPROXIMATELY EVERY 14 HOURS

#### FULL TIME SWORN LAW ENFORCEMENT EMPLOYEES

Agency	Male	Female	Total
STATE POLICE	30	0	30
RUSSELL COUNTY SHERIFF'S OFFICE	9	0	9
JAMESTOWN POLICE DEPARTMENT	4	0	4
RUSSELL SPRINGS POLICE DEPARTMENT	7	2	9

\*\*Kentucky State Police Troopers may be assigned to multiple counties per post.



County Seat: Jamestown Population: 17,722 Registered Sex Offenders: 55

# RUSSELL COUNTY

Group A Offenses	State	Police	She	eriff	Jame	stown	Russell	Springs	All Other	Agencies	То	otal
By Category	Offe	nses	Offe	nses	Offe	nses	Offe	nses	Offe	nses	Offe	nses
By Calegoly	Reported	Cleared	Reported	Cleared	Reported	Cleared	Reported	Cleared	Reported	Cleared	Reported	Cleared
Animal Cruelty	0	0	0	0	0	0	1	1	0	0	1	1
Arson	3	0	0	0	0	0	0	0	0	0	3	0
Assault Offenses	17	15	21	15	13	11	45	39	0	0	96	80
Bribery	0	0	0	0	0	0	0	0	0	0	0	0
Burglary/Breaking and Entering	9	2	10	3	1	0	16	2	0	0	36	7
Counterfeiting/Forgery	11	11	0	0	4	1	7	5	0	0	22	17
Destruction/Damage/Vandalism Of Property	2	0	0	0	1	0	11	5	0	0	14	5
Drug/Narcotic Offenses	49	31	28	22	11	11	45	42	0	0	133	106
Extortion/Blackmail	1	1	0	0	0	0	0	0	0	0	1	1
Fraud Offenses	0	0	1	0	1	0	3	1	0	0	5	1
Gambling Offenses	0	0	0	0	0	0	0	0	0	0	0	0
Homicide Offenses	1	1	1	1	0	0	0	0	0	0	2	2
Human Trafficking	0	0	0	0	0	0	0	0	0	0	0	0
Kidnapping/Abduction	0	0	0	0	0	0	0	0	0	0	0	0
Larceny/Theft Offenses	6	2	8	0	8	3	61	34	4	0	87	39
Motor Vehicle Theft	0	0	4	1	1	0	7	2	0	0	12	3
Pornography/Obscene Material	129	129	0	0	0	0	0	0	0	0	129	129
Prostitution Offenses	0	0	0	0	0	0	0	0	0	0	0	0
Robbery	0	0	0	0	0	0	0	0	0	0	0	0
Sex Offenses, Forcible	18	8	1	1	0	0	2	2	0	0	21	11
Sex Offenses, Nonforcible	4	2	1	1	0	0	1	0	0	0	6	3
Stolen Property Offenses (Receiving, etc.)	0	0	1	1	10	2	7	6	0	0	18	9
Weapon Law Violations	0	0	3	3	2	2	1	1	0	0	6	6
Total	250	202	79	48	52	30	207	140	4	0	592	420

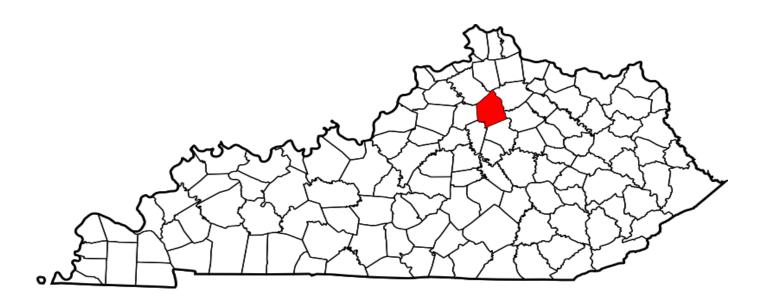
# Scott County

### A CRIME IS COMMITTED IN SCOTT COUNTY APPROXIMATELY EVERY 2 HOURS

#### FULL TIME SWORN LAW ENFORCEMENT EMPLOYEES

Agency	Male	Female	Total
STATE POLICE	247	14	261
SCOTT COUNTY SHERIFF'S OFFICE	32	2	34
GEORGETOWN POLICE DEPARTMENT	48	3	51
STAMPING GROUND POLICE DEPARTMENT	1	0	1
SADIEVILLE POLICE DEPARTMENT	2	0	2

\*\*Kentucky State Police Troopers may be assigned to multiple counties per post.



County Seat: Georgetown Population: 53,972 Registered Sex Offenders: 67

# SCOTT COUNTY

Group A Offenses	State	Police	She	eriff	Georget	town PD	Stampin	g Ground	Sadiev	ville PD	All Other	Agencies	То	otal
By Category	Offe	nses	Offe	nses	Offe	nses	Offe	nses	Offe	nses	Offe	nses	Offe	nses
by category	Reported	Cleared	Reported	Cleared	Reported	Cleared	Reported	Cleared	Reported	Cleared	Reported	Cleared	Reported	Cleared
Animal Cruelty	0	0	1	0	0	0	0	0	0	0	0	0	1	0
Arson	5	0	2	1	2	1	0	0	0	0	0	0	9	2
Assault Offenses	12	9	110	61	463	194	0	0	0	0	4	0	589	264
Bribery	0	0	0	0	0	0	0	0	0	0	0	0	0	0
Burglary/Breaking and Entering	9	0	64	13	147	28	1	0	0	0	0	0	221	41
Counterfeiting/Forgery	0	0	10	4	85	18	0	0	0	0	0	0	95	22
Destruction/Damage/Vandalism Of Property	1	1	60	11	279	41	3	0	0	0	0	0	343	53
Drug/Narcotic Offenses	21	8	241	150	232	144	0	0	0	0	5	5	499	307
Extortion/Blackmail	1	0	0	0	0	0	0	0	0	0	0	0	1	0
Fraud Offenses	1	0	28	1	109	6	0	0	0	0	2	0	140	7
Gambling Offenses	0	0	0	0	0	0	0	0	0	0	0	0	0	0
Homicide Offenses	1	1	0	0	0	0	0	0	0	0	0	0	1	1
Human Trafficking	0	0	0	0	0	0	0	0	0	0	0	0	0	0
Kidnapping/Abduction	1	0	4	3	10	4	0	0	0	0	0	0	15	7
Larceny/Theft Offenses	8	2	147	24	895	217	7	0	3	0	0	0	1060	243
Motor Vehicle Theft	3	2	19	3	55	8	0	0	0	0	0	0	77	13
Pornography/Obscene Material	4	4	0	0	11	0	0	0	0	0	0	0	15	4
Prostitution Offenses	0	0	0	0	0	0	0	0	0	0	0	0	0	0
Robbery	0	0	5	3	22	8	0	0	0	0	0	0	27	11
Sex Offenses, Forcible	2	0	7	1	38	2	0	0	0	0	0	0	47	3
Sex Offenses, Nonforcible	1	0	0	0	5	2	0	0	0	0	0	0	6	2
Stolen Property Offenses (Receiving, etc.)	1	0	21	16	24	11	0	0	0	0	1	1	47	28
Weapon Law Violations	0	0	11	9	26	17	0	0	0	0	0	0	37	26
Total	71	27	730	300	2403	701	11	0	3	0	12	6	3230	1034

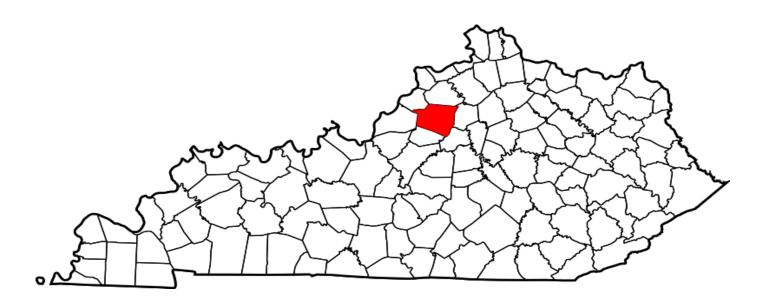
# Shelby County

### A CRIME IS COMMITTED IN SHELBY COUNTY APPROXIMATELY EVERY 4 HOURS

#### FULL TIME SWORN LAW ENFORCEMENT EMPLOYEES

Agency	Male	Female	Total
STATE POLICE	247	14	261
SHELBY COUNTY SHERIFF'S OFFICE	19	2	21
SHELBYVILLE POLICE DEPARTMENT	20	1	21
SIMPSONVILLE POLICE DEPARTMENT	6	0	6

\*\*Kentucky State Police Troopers may be assigned to multiple counties per post.



County Seat: Shelbyville Population: 46,408 Registered Sex Offenders: 122

# SHELBY COUNTY

Group A Offenses	State	Police	She	eriff	Shelb	oyville	Simps	onville	All Other	Agencies	То	otal
By Category	Offe	nses	Offe	nses	Offe	nses	Offe	nses	Offe	nses	Offe	nses
by category	Reported	Cleared	Reported	Cleared	Reported	Cleared	Reported	Cleared	Reported	Cleared	Reported	Cleared
Animal Cruelty	0	0	0	0	1	0	0	0	0	0	1	0
Arson	3	1	0	0	4	0	0	0	0	0	7	1
Assault Offenses	17	16	169	113	102	33	15	7	0	0	303	169
Bribery	0	0	0	0	0	0	0	0	0	0	0	0
Burglary/Breaking and Entering	4	0	91	15	52	10	7	1	0	0	154	26
Counterfeiting/Forgery	10	8	21	2	68	9	2	0	0	0	101	19
Destruction/Damage/Vandalism Of Property	4	2	73	9	89	8	10	4	0	0	176	23
Drug/Narcotic Offenses	54	41	152	131	111	101	17	8	2	2	336	283
Extortion/Blackmail	0	0	1	0	0	0	0	0	0	0	1	0
Fraud Offenses	3	1	52	9	37	8	2	0	0	0	94	18
Gambling Offenses	0	0	0	0	0	0	0	0	0	0	0	0
Homicide Offenses	1	0	2	0	0	0	0	0	0	0	3	0
Human Trafficking	0	0	0	0	0	0	0	0	0	0	0	0
Kidnapping/Abduction	1	1	9	3	1	1	0	0	0	0	11	5
Larceny/Theft Offenses	7	5	307	52	184	22	98	43	0	0	596	122
Motor Vehicle Theft	0	0	25	2	13	5	4	2	0	0	42	9
Pornography/Obscene Material	0	0	4	1	1	0	0	0	101	101	106	102
Prostitution Offenses	0	0	0	0	0	0	0	0	0	0	0	0
Robbery	0	0	5	2	5	2	2	0	0	0	12	4
Sex Offenses, Forcible	5	5	12	6	10	2	0	0	0	0	27	13
Sex Offenses, Nonforcible	1	1	0	0	0	0	0	0	0	0	1	1
Stolen Property Offenses (Receiving, etc.)	6	4	15	11	9	7	4	2	0	0	34	24
Weapon Law Violations	6	6	5	5	3	2	3	2	0	0	17	15
Total	122	91	943	361	690	210	164	69	103	103	2022	834

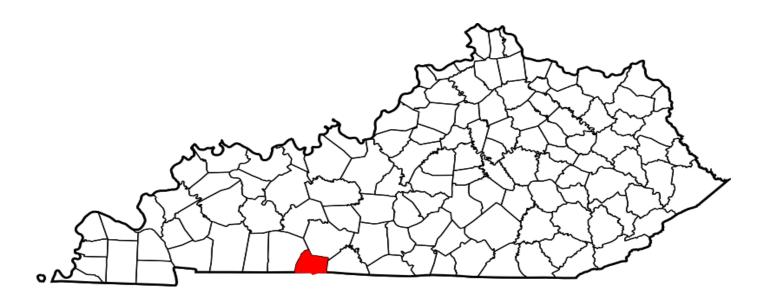
## Simpson County

### A CRIME IS COMMITTED IN SIMPSON COUNTY APPROXIMATELY EVERY 7 HOURS

#### FULL TIME SWORN LAW ENFORCEMENT EMPLOYEES

Agency	Male	Female	Total
STATE POLICE	67	4	71
SIMPSON COUNTY SHERIFF'S OFFICE	12	0	12
FRANKLIN POLICE DEPARTMENT	20	2	22

\*\*Kentucky State Police Troopers may be assigned to multiple counties per post.



County Seat: Franklin Population: 18,083 Registered Sex Offenders: 157

# SIMPSON COUNTY

Group A Offenses	State	Police	She	eriff	Fran	nklin	All Other	Agencies	То	tal
By Category	Offe	nses	Offe	nses	Offe	nses	Offe	nses	Offe	nses
By Calegoly	Reported	Cleared	Reported	Cleared	Reported	Cleared	Reported	Cleared	Reported	Cleared
Animal Cruelty	0	0	0	0	0	0	0	0	0	0
Arson	0	0	0	0	0	0	0	0	0	0
Assault Offenses	5	4	15	5	130	35	7	7	157	51
Bribery	0	0	0	0	1	0	0	0	1	0
Burglary/Breaking and Entering	4	2	33	3	47	7	0	0	84	12
Counterfeiting/Forgery	5	0	3	0	24	1	0	0	32	1
Destruction/Damage/Vandalism Of Property	3	3	14	0	68	9	1	1	86	13
Drug/Narcotic Offenses	49	11	57	36	228	168	2	2	336	217
Extortion/Blackmail	0	0	1	1	1	0	0	0	2	1
Fraud Offenses	0	0	10	1	17	3	0	0	27	4
Gambling Offenses	0	0	0	0	0	0	0	0	0	0
Homicide Offenses	1	1	2	0	0	0	0	0	3	1
Human Trafficking	0	0	0	0	0	0	0	0	0	0
Kidnapping/Abduction	0	0	2	2	2	1	0	0	4	3
Larceny/Theft Offenses	4	0	47	3	210	27	0	0	261	30
Motor Vehicle Theft	0	0	4	0	15	4	0	0	19	4
Pornography/Obscene Material	0	0	0	0	1	1	0	0	1	1
Prostitution Offenses	0	0	0	0	10	0	0	0	10	0
Robbery	1	0	2	0	8	2	0	0	11	2
Sex Offenses, Forcible	1	1	3	0	28	2	0	0	32	3
Sex Offenses, Nonforcible	0	0	0	0	8	0	0	0	8	0
Stolen Property Offenses (Receiving, etc.)	3	2	11	6	15	7	1	0	30	15
Weapon Law Violations	9	9	3	2	11	4	0	0	23	15
Total	85	33	207	59	824	271	11	10	1127	373

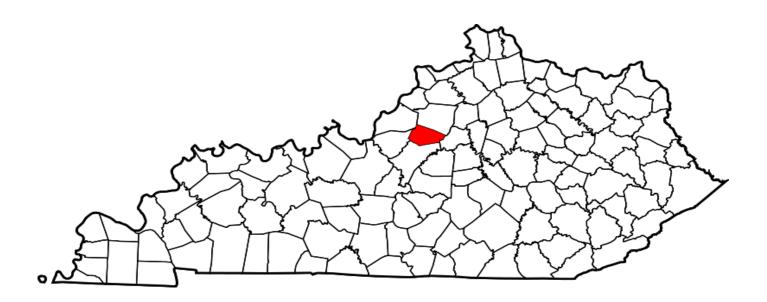
# Spencer County

#### A CRIME IS COMMITTED IN SPENCER COUNTY APPROXIMATELY EVERY 24 HOURS

#### FULL TIME SWORN LAW ENFORCEMENT EMPLOYEES

Agency	Male	Female	Total
STATE POLICE	247	14	261
SPENCER COUNTY SHERIFF'S OFFICE	11	0	11
TAYLORSVILLE POLICE DEPARTMENT	4	0	4

\*\*Kentucky State Police Troopers may be assigned to multiple counties per post.



County Seat: Taylorsville Population: 18,274 Registered Sex Offenders: 30

# SPENCER COUNTY

Group A Offenses	State	Police	She	eriff	Taylors	ville PD	All Other	Agencies		-	То	tal
By Category	Offe	nses	Offe	nses	Offe	nses	Offe	nses	Offe	nses	Offe	nses
By Calegory	Reported	Cleared	Reported	Cleared	Reported	Cleared	Reported	Cleared	Reported	Cleared	Reported	Cleared
Animal Cruelty	0	0	1	1	0	0	0	0			1	1
Arson	1	0	2	1	0	0	0	0			3	1
Assault Offenses	28	25	29	17	15	10	0	0			72	52
Bribery	0	0	0	0	0	0	0	0			0	0
Burglary/Breaking and Entering	7	1	26	6	5	1	0	0			38	8
Counterfeiting/Forgery	0	0	5	1	3	0	0	0			8	1
Destruction/Damage/Vandalism Of Property	6	3	15	1	9	1	0	0			30	5
Drug/Narcotic Offenses	34	28	29	27	9	5	0	0			72	60
Extortion/Blackmail	0	0	0	0	0	0	0	0			0	0
Fraud Offenses	4	1	10	1	3	0	0	0			17	2
Gambling Offenses	0	0	0	0	0	0	0	0			0	0
Homicide Offenses	0	0	2	2	0	0	0	0			2	2
Human Trafficking	0	0	0	0	0	0	0	0			0	0
Kidnapping/Abduction	1	1	1	1	1	1	0	0			3	3
Larceny/Theft Offenses	15	6	46	5	12	1	0	0			73	12
Motor Vehicle Theft	2	0	5	0	0	0	0	0			7	0
Pornography/Obscene Material	4	2	0	0	0	0	0	0			4	2
Prostitution Offenses	0	0	0	0	0	0	0	0			0	0
Robbery	0	0	0	0	0	0	0	0			0	0
Sex Offenses, Forcible	2	0	2	2	0	0	0	0			4	2
Sex Offenses, Nonforcible	0	0	0	0	0	0	0	0			0	0
Stolen Property Offenses (Receiving, etc.)	4	4	1	0	1	1	0	0			6	5
Weapon Law Violations	8	8	8	8	0	0	0	0			16	16
Total	116	79	182	73	58	20	0	0	0	0	356	172

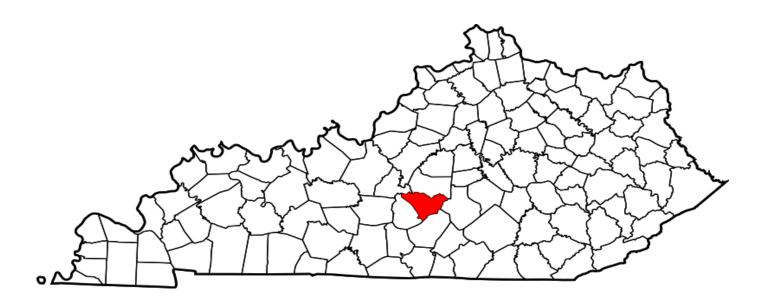
# **Taylor County**

### A CRIME IS COMMITTED IN TAYLOR COUNTY APPROXIMATELY EVERY 5 HOURS

#### FULL TIME SWORN LAW ENFORCEMENT EMPLOYEES

Agency	Male	Female	Total
STATE POLICE	30	0	30
TAYLOR COUNTY SHERIFF'S OFFICE	10	0	10
CAMPBELLSVILLE POLICE DEPARTMENT	19	1	20

\*\*Kentucky State Police Troopers may be assigned to multiple counties per post.



County Seat: Campbellsville Population: 25,397 Registered Sex Offenders: 103

# TAYLOR COUNTY

Group A Offenses	State	Police	She	eriff	Campb	ellsville	All Other	Agencies	То	tal
By Category	Offe	nses	Offe	nses	Offe	nses	Offe	enses	Offe	nses
by category	Reported	Cleared	Reported	Cleared	Reported	Cleared	Reported	Cleared	Reported	Cleared
Animal Cruelty	0	0	1	0	1	0	0	0	2	0
Arson	0	0	0	0	0	0	0	0	0	0
Assault Offenses	9	6	43	22	206	176	0	0	258	204
Bribery	0	0	0	0	0	0	0	0	0	0
Burglary/Breaking and Entering	4	0	65	6	102	36	0	0	171	42
Counterfeiting/Forgery	1	0	2	0	40	23	0	0	43	23
Destruction/Damage/Vandalism Of Property	1	1	30	5	107	30	0	0	138	36
Drug/Narcotic Offenses	90	45	18	13	225	208	2	0	335	266
Extortion/Blackmail	0	0	0	0	0	0	0	0	0	0
Fraud Offenses	3	0	33	8	20	8	0	0	56	16
Gambling Offenses	0	0	0	0	0	0	0	0	0	0
Homicide Offenses	0	0	0	0	4	4	0	0	4	4
Human Trafficking	0	0	0	0	0	0	0	0	0	0
Kidnapping/Abduction	0	0	2	0	7	5	0	0	9	5
Larceny/Theft Offenses	7	4	85	7	307	147	0	0	399	158
Motor Vehicle Theft	2	2	10	2	24	6	0	0	36	10
Pornography/Obscene Material	0	0	3	0	0	0	0	0	3	0
Prostitution Offenses	0	0	0	0	0	0	0	0	0	0
Robbery	0	0	1	0	9	3	0	0	10	3
Sex Offenses, Forcible	8	1	14	7	12	5	0	0	34	13
Sex Offenses, Nonforcible	2	0	7	6	0	0	0	0	9	6
Stolen Property Offenses (Receiving, etc.)	2	0	2	0	11	6	1	1	16	7
Weapon Law Violations	0	0	1	0	20	18	0	0	21	18
Total	129	59	317	76	1095	675	3	1	1544	811

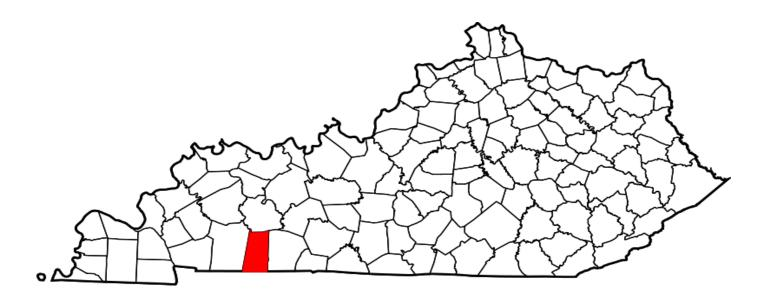
# Todd County

### A CRIME IS COMMITTED IN TODD COUNTY APPROXIMATELY EVERY 20 HOURS

#### FULL TIME SWORN LAW ENFORCEMENT EMPLOYEES

Agency	Male	Female	Total
STATE POLICE	40	0	40
TODD COUNTY SHERIFF'S OFFICE	4	0	4
ELKTON POLICE DEPARTMENT	7	0	7
GUTHRIE POLICE DEPARTMENT	4	0	4
TRENTON POLICE DEPARTMENT	1	0	1

\*\*Kentucky State Police Troopers may be assigned to multiple counties per post.



County Seat: Elkton Population: 12,295 Registered Sex Offenders: 59

# TODD COUNTY

Group A Offenses	State	Police	She	eriff	Elk	ton	Gut	hrie	Trer	nton	All Other	Agencies	То	tal
By Category	Offe	nses	Offe	nses	Offe	nses								
by category	Reported	Cleared	Reported	Cleared	Reported	Cleared								
Animal Cruelty	0	0	0	0	1	0	0	0	0	0	0	0	1	0
Arson	0	0	0	0	0	0	0	0	0	0	0	0	0	0
Assault Offenses	9	7	43	24	13	9	4	3	1	0	0	0	70	43
Bribery	0	0	0	0	0	0	0	0	0	0	0	0	0	0
Burglary/Breaking and Entering	6	2	22	3	21	5	6	3	0	0	0	0	55	13
Counterfeiting/Forgery	1	1	0	0	1	0	4	4	0	0	0	0	6	5
Destruction/Damage/Vandalism Of Property	1	1	10	5	8	3	2	0	2	0	0	0	23	9
Drug/Narcotic Offenses	25	20	61	57	17	15	12	12	0	0	3	2	118	106
Extortion/Blackmail	0	0	0	0	0	0	0	0	0	0	0	0	0	0
Fraud Offenses	0	0	9	1	2	0	0	0	0	0	0	0	11	1
Gambling Offenses	0	0	0	0	0	0	0	0	0	0	0	0	0	0
Homicide Offenses	0	0	0	0	0	0	0	0	0	0	0	0	0	0
Human Trafficking	0	0	0	0	0	0	0	0	0	0	0	0	0	0
Kidnapping/Abduction	0	0	1	0	0	0	0	0	0	0	0	0	1	0
Larceny/Theft Offenses	6	2	38	5	13	5	9	5	2	0	0	0	68	17
Motor Vehicle Theft	2	2	10	0	2	0	0	0	0	0	0	0	14	2
Pornography/Obscene Material	1	0	2	0	0	0	0	0	0	0	0	0	3	0
Prostitution Offenses	0	0	0	0	0	0	0	0	0	0	0	0	0	0
Robbery	1	0	1	1	2	0	1	0	0	0	0	0	5	1
Sex Offenses, Forcible	26	9	0	0	0	0	0	0	0	0	0	0	26	9
Sex Offenses, Nonforcible	6	6	0	0	0	0	0	0	0	0	0	0	6	6
Stolen Property Offenses (Receiving, etc.)	1	0	9	2	2	1	5	5	0	0	0	0	17	8
Weapon Law Violations	1	1	2	2	0	0	1	1	0	0	0	0	4	4
Total	86	51	208	100	82	38	44	33	5	0	3	2	428	224

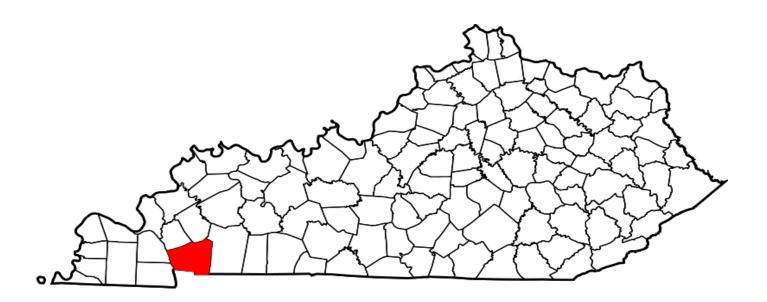
# Trigg County

### A CRIME IS COMMITTED IN TRIGG COUNTY APPROXIMATELY EVERY 12 HOURS

#### FULL TIME SWORN LAW ENFORCEMENT EMPLOYEES

Agency	Male	Female	Total
STATE POLICE	41	1	42
TRIGG COUNTY SHERIFF'S OFFICE	7	0	7
CADIZ POLICE DEPARTMENT	8	1	9

\*\*Kentucky State Police Troopers may be assigned to multiple counties per post.



County Seat: Cadiz Population: 14,264 Registered Sex Offenders: 25

# TRIGG COUNTY

Group A Offenses	State	Police	She	eriff	Ca	diz	All Other	Agencies	То	otal
By Category	Offe	nses	Offe	nses	Offe	nses	Offe	enses	Offe	nses
by category	Reported	Cleared	Reported	Cleared	Reported	Cleared	Reported	Cleared	Reported	Cleared
Animal Cruelty	0	0	0	0	0	0	0	0	0	0
Arson	0	0	0	0	0	0	0	0	0	0
Assault Offenses	23	8	38	15	58	52	0	0	119	75
Bribery	0	0	0	0	0	0	0	0	0	0
Burglary/Breaking and Entering	3	1	27	0	13	8	1	0	44	9
Counterfeiting/Forgery	0	0	4	1	20	1	0	0	24	2
Destruction/Damage/Vandalism Of Property	6	0	21	6	36	14	0	0	63	20
Drug/Narcotic Offenses	3	3	68	37	96	88	0	0	167	128
Extortion/Blackmail	0	0	0	0	0	0	0	0	0	0
Fraud Offenses	1	0	8	2	16	9	1	0	26	11
Gambling Offenses	0	0	0	0	0	0	0	0	0	0
Homicide Offenses	0	0	0	0	1	1	0	0	1	1
Human Trafficking	0	0	0	0	0	0	0	0	0	0
Kidnapping/Abduction	0	0	1	0	0	0	0	0	1	0
Larceny/Theft Offenses	9	0	61	5	93	27	0	0	163	32
Motor Vehicle Theft	1	0	8	2	6	4	0	0	15	6
Pornography/Obscene Material	1	0	0	0	15	15	0	0	16	15
Prostitution Offenses	0	0	0	0	3	3	0	0	3	3
Robbery	0	0	0	0	3	1	0	0	3	1
Sex Offenses, Forcible	5	1	7	1	4	2	0	0	16	4
Sex Offenses, Nonforcible	0	0	0	0	0	0	0	0	0	0
Stolen Property Offenses (Receiving, etc.)	0	0	2	1	9	7	0	0	11	8
Weapon Law Violations	1	0	3	3	5	3	0	0	9	6
Total	53	13	248	73	378	235	2	0	681	321

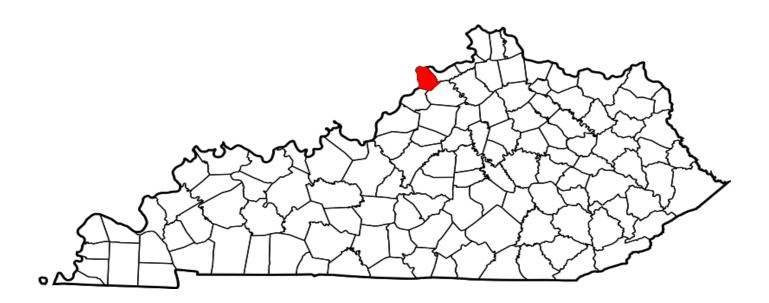
# Trimble County

#### A CRIME IS COMMITTED IN TRIMBLE COUNTY APPROXIMATELY EVERY 28 HOURS

#### FULL TIME SWORN LAW ENFORCEMENT EMPLOYEES

Agency	Male	Female	Total
STATE POLICE	35	1	36
TRIMBLE COUNTY SHERIFF'S OFFICE	2	0	2

\*\*Kentucky State Police Troopers may be assigned to multiple counties per post.



County Seat: Bedford Population: 8,620 Registered Sex Offenders: 56

# TRIMBLE COUNTY

Group A Offenses	State	Police	She	eriff	All Other	Agencies		-	То	tal
By Category	Offe	nses	Offe	nses	Offe	nses	Offe	enses	Offe	nses
by category	Reported	Cleared	Reported	Cleared	Reported	Cleared	Reported	Cleared	Reported	Cleared
Animal Cruelty	0	0	0	0	0	0			0	0
Arson	1	1	0	0	0	0			1	1
Assault Offenses	51	38	2	1	0	0			53	39
Bribery	0	0	0	0	0	0			0	0
Burglary/Breaking and Entering	21	6	5	0	0	0			26	6
Counterfeiting/Forgery	3	0	0	0	0	0			3	0
Destruction/Damage/Vandalism Of Property	12	6	0	0	0	0			12	6
Drug/Narcotic Offenses	129	105	8	8	0	0			137	113
Extortion/Blackmail	0	0	0	0	0	0			0	0
Fraud Offenses	3	1	0	0	0	0			3	1
Gambling Offenses	0	0	0	0	0	0			0	0
Homicide Offenses	0	0	0	0	0	0			0	0
Human Trafficking	0	0	0	0	0	0			0	0
Kidnapping/Abduction	2	2	0	0	0	0			2	2
Larceny/Theft Offenses	18	5	6	2	0	0			24	7
Motor Vehicle Theft	6	3	0	0	0	0			6	3
Pornography/Obscene Material	1	1	0	0	0	0			1	1
Prostitution Offenses	0	0	0	0	0	0			0	0
Robbery	0	0	0	0	0	0			0	0
Sex Offenses, Forcible	28	23	0	0	0	0			28	23
Sex Offenses, Nonforcible	1	0	0	0	0	0			1	0
Stolen Property Offenses (Receiving, etc.)	4	3	1	0	0	0			5	3
Weapon Law Violations	6	5	0	0	0	0			6	5
Total	286	199	22	11	0	0	0	0	308	210

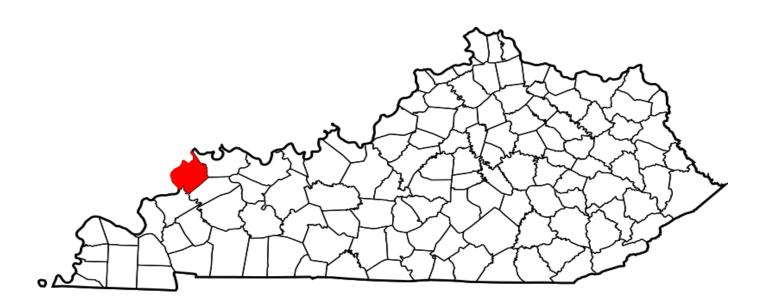
# **Union County**

### A CRIME IS COMMITTED IN UNION COUNTY APPROXIMATELY EVERY 15 HOURS

#### FULL TIME SWORN LAW ENFORCEMENT EMPLOYEES

Agency	Male	Female	Total
STATE POLICE	51	0	51
UNION COUNTY SHERIFF'S OFFICE	8	0	8
MORGANFIELD POLICE DEPARTMENT	7	0	7
STURGIS POLICE DEPARTMENT	2	0	2
UNIONTOWN POLICE DEPARTMENT	2	0	2

\*\*Kentucky State Police Troopers may be assigned to multiple counties per post.



County Seat: Morganfield Population: 14,880 Registered Sex Offenders: 37

# UNION COUNTY

Group A Offenses	State	Police	She	eriff	Morga	anfield	Stu	rgis	Unior	ntown	All Other	Agencies	То	tal
By Category	Offe	nses	Offe	nses	Offe	nses								
By category	Reported	Cleared	Reported	Cleared	Reported	Cleared								
Animal Cruelty	0	0	6	5	0	0	0	0	0	0	0	0	6	5
Arson	0	0	1	1	1	0	0	0	0	0	0	0	2	1
Assault Offenses	78	76	61	41	24	23	9	8	16	9	0	0	188	157
Bribery	0	0	0	0	0	0	0	0	0	0	0	0	0	0
Burglary/Breaking and Entering	2	0	9	2	11	8	6	1	3	1	0	0	31	12
Counterfeiting/Forgery	0	0	3	0	4	3	0	0	8	0	0	0	15	3
Destruction/Damage/Vandalism Of Property	3	1	20	8	4	4	3	1	6	2	0	0	36	16
Drug/Narcotic Offenses	26	18	56	48	47	47	3	3	10	8	0	0	142	124
Extortion/Blackmail	0	0	0	0	0	0	0	0	0	0	0	0	0	0
Fraud Offenses	0	0	11	3	0	0	0	0	0	0	0	0	11	3
Gambling Offenses	0	0	0	0	0	0	0	0	0	0	0	0	0	0
Homicide Offenses	2	2	1	0	0	0	0	0	0	0	0	0	3	2
Human Trafficking	0	0	0	0	0	0	0	0	0	0	0	0	0	0
Kidnapping/Abduction	0	0	2	2	0	0	1	1	0	0	0	0	3	3
Larceny/Theft Offenses	8	0	37	15	34	23	10	2	15	3	0	0	104	43
Motor Vehicle Theft	0	0	5	2	0	0	1	1	0	0	0	0	6	3
Pornography/Obscene Material	2	2	0	0	0	0	0	0	0	0	0	0	2	2
Prostitution Offenses	0	0	0	0	0	0	0	0	0	0	0	0	0	0
Robbery	0	0	1	1	0	0	0	0	0	0	0	0	1	1
Sex Offenses, Forcible	9	2	1	0	0	0	0	0	0	0	0	0	10	2
Sex Offenses, Nonforcible	1	0	1	1	0	0	0	0	0	0	0	0	2	1
Stolen Property Offenses (Receiving, etc.)	1	1	6	2	0	0	0	0	1	1	0	0	8	4
Weapon Law Violations	3	3	6	3	2	2	1	1	1	0	0	0	13	9
Total	135	105	227	134	127	110	34	18	60	24	0	0	583	391

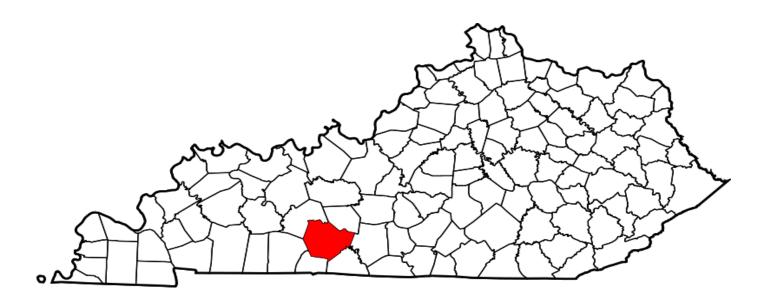
### Warren County

#### A CRIME IS COMMITTED IN WARREN COUNTY APPROXIMATELY EVERY 60 MINUTES

#### FULL TIME SWORN LAW ENFORCEMENT EMPLOYEES

Agency	Male	Female	Total
STATE POLICE	67	4	71
WARREN COUNTY SHERIFF'S OFFICE	38	0	38
BOWLING GREEN POLICE DEPARTMENT	103	12	115
SMITHS GROVE POLICE DEPARTMENT	1	0	1
WESTERN KENTUCKY UNIVERSITY	20	1	21
WOODBURN POLICE DEPARTMENT	2	0	2

\*\*Kentucky State Police Troopers may be assigned to multiple counties per post.



County Seat: Bowling Green Population: 125,532 Registered Sex Offenders: 232

### WARREN COUNTY

Group A Offenses	State	Police	She	eriff	Bowling	g Green	Smiths	Grove	Western	KY Univ.
By Category	Offe	nses								
By Calegory	Reported	Cleared								
Animal Cruelty	0	0	5	0	9	0	0	0	0	0
Arson	0	0	1	0	6	0	0	0	1	0
Assault Offenses	79	68	251	62	899	44	5	3	16	4
Bribery	0	0	0	0	3	0	0	0	0	0
Burglary/Breaking and Entering	18	4	165	5	408	19	4	0	28	5
Counterfeiting/Forgery	2	1	120	9	204	4	0	0	6	2
Destruction/Damage/Vandalism Of Property	13	7	195	9	901	21	2	0	48	9
Drug/Narcotic Offenses	180	121	239	68	914	163	7	7	36	31
Extortion/Blackmail	0	0	0	0	0	0	0	0	2	0
Fraud Offenses	19	1	61	3	490	6	1	0	3	0
Gambling Offenses	0	0	0	0	1	0	0	0	0	0
Homicide Offenses	1	1	1	0	5	0	0	0	0	0
Human Trafficking	0	0	0	0	2	0	0	0	0	0
Kidnapping/Abduction	0	0	3	2	21	4	0	0	0	0
Larceny/Theft Offenses	33	10	389	13	2703	272	2	0	97	4
Motor Vehicle Theft	2	1	32	1	179	7	0	0	2	0
Pornography/Obscene Material	3	3	15	7	24	0	0	0	0	0
Prostitution Offenses	0	0	0	0	2	0	0	0	0	0
Robbery	0	0	3	0	90	2	0	0	1	0
Sex Offenses, Forcible	17	7	39	5	120	13	0	0	2	0
Sex Offenses, Nonforcible	2	0	15	0	2	0	0	0	0	0
Stolen Property Offenses (Receiving, etc.)	13	6	15	2	74	12	1	1	0	0
Weapon Law Violations	16	16	27	7	62	16	0	0	1	1
Total	398	246	1576	193	7119	583	22	11	243	56

# WARREN COUNTY

Group A Offenses	Wood	dburn	All Other	Agencies		-		-	То	tal
By Category	Offe	nses	Offe	nses	Offe	nses	Offe	nses	Offe	nses
by category	Reported	Cleared	Reported	Cleared	Reported	Cleared	Reported	Cleared	Reported	Cleared
Animal Cruelty	0	0	0	0					14	0
Arson	0	0	0	0					8	0
Assault Offenses	3	3	3	3					1256	187
Bribery	0	0	0	0					3	0
Burglary/Breaking and Entering	0	0	0	0					623	33
Counterfeiting/Forgery	0	0	0	0					332	16
Destruction/Damage/Vandalism Of Property	0	0	0	0					1159	46
Drug/Narcotic Offenses	4	0	11	11					1391	401
Extortion/Blackmail	0	0	0	0					2	0
Fraud Offenses	0	0	2	1					576	11
Gambling Offenses	0	0	0	0					1	0
Homicide Offenses	0	0	0	0					7	1
Human Trafficking	0	0	0	0					2	0
Kidnapping/Abduction	0	0	0	0					24	6
Larceny/Theft Offenses	1	0	0	0					3225	299
Motor Vehicle Theft	0	0	0	0					215	9
Pornography/Obscene Material	0	0	0	0					42	10
Prostitution Offenses	0	0	0	0					2	0
Robbery	0	0	0	0					94	2
Sex Offenses, Forcible	0	0	0	0					178	25
Sex Offenses, Nonforcible	0	0	0	0					19	0
Stolen Property Offenses (Receiving, etc.)	0	0	1	1					104	22
Weapon Law Violations	0	0	2	2					108	42
Total	8	3	19	18	0	0	0	0	9385	1110

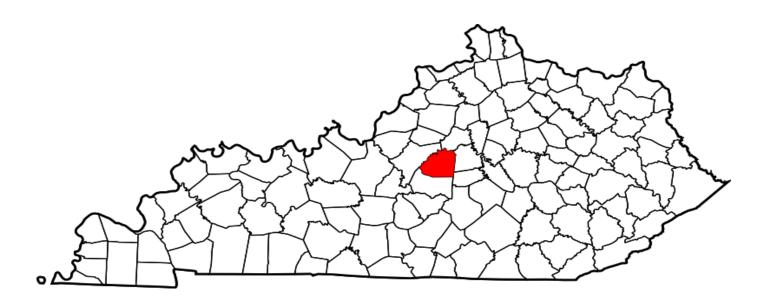
### Washington County

#### A CRIME IS COMMITTED IN WASHINGTON COUNTY APPROXIMATELY EVERY 28 HOURS

#### FULL TIME SWORN LAW ENFORCEMENT EMPLOYEES

Agency	Male	Female	Total
STATE POLICE	30	0	30
WASHINGTON COUNTY SHERIFF'S OFFICE	3	2	5
SPRINGFIELD POLICE DEPARTMENT	6	2	8

\*\*Kentucky State Police Troopers may be assigned to multiple counties per post.



County Seat: Springfield Population: 12,189 Registered Sex Offenders: 43

### WASHINGTON COUNTY

Group A Offenses	State	Police	She	eriff	Sprin	gfield	All Other	Agencies	То	otal
By Category	Offe	nses	Offe	nses	Offe	nses	Offe	nses	Offe	nses
By Calegoly	Reported	Cleared	Reported	Cleared	Reported	Cleared	Reported	Cleared	Reported	Cleared
Animal Cruelty	0	0	0	0	0	0	0	0	0	0
Arson	0	0	0	0	0	0	0	0	0	0
Assault Offenses	18	18	16	1	11	7	1	0	46	26
Bribery	1	1	0	0	0	0	0	0	1	1
Burglary/Breaking and Entering	6	3	17	0	4	1	0	0	27	4
Counterfeiting/Forgery	3	2	13	0	0	0	0	0	16	2
Destruction/Damage/Vandalism Of Property	4	2	6	0	2	1	0	0	12	3
Drug/Narcotic Offenses	26	9	5	1	16	11	16	0	63	21
Extortion/Blackmail	0	0	0	0	0	0	0	0	0	0
Fraud Offenses	1	0	2	0	1	0	0	0	4	0
Gambling Offenses	0	0	0	0	0	0	0	0	0	0
Homicide Offenses	4	4	0	0	0	0	0	0	4	4
Human Trafficking	1	1	0	0	0	0	0	0	1	1
Kidnapping/Abduction	1	1	0	0	0	0	0	0	1	1
Larceny/Theft Offenses	3	0	65	0	13	4	0	0	81	4
Motor Vehicle Theft	3	2	0	0	8	2	0	0	11	4
Pornography/Obscene Material	0	0	0	0	0	0	0	0	0	0
Prostitution Offenses	0	0	0	0	0	0	0	0	0	0
Robbery	1	1	1	0	1	0	0	0	3	1
Sex Offenses, Forcible	14	8	0	0	1	0	0	0	15	8
Sex Offenses, Nonforcible	2	0	0	0	0	0	0	0	2	0
Stolen Property Offenses (Receiving, etc.)	2	0	0	0	3	2	1	0	6	2
Weapon Law Violations	1	1	5	0	8	8	0	0	14	9
Total	91	53	130	2	68	36	18	0	307	91

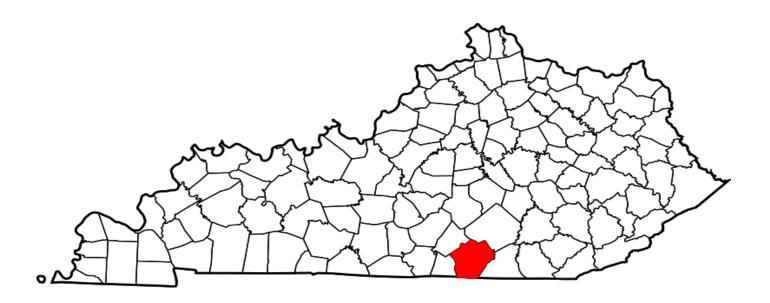
# Wayne County

#### A CRIME IS COMMITTED IN WAYNE COUNTY APPROXIMATELY EVERY 20 HOURS

#### FULL TIME SWORN LAW ENFORCEMENT EMPLOYEES

Agency	Male	Female	Total
STATE POLICE	52	3	55
WAYNE COUNTY SHERIFF'S OFFICE	11	1	12
MONTICELLO POLICE DEPARTMENT	11	0	11

\*\*Kentucky State Police Troopers may be assigned to multiple counties per post.



County Seat: Monticello Population: 20,453 Registered Sex Offenders: 88

# WAYNE COUNTY

Group A Offenses	State	Police	She	eriff	Mont	icello	All Other	Agencies	То	otal
By Category	Offe	nses	Offe	nses	Offe	nses	Offe	nses	Offe	nses
by category	Reported	Cleared	Reported	Cleared	Reported	Cleared	Reported	Cleared	Reported	Cleared
Animal Cruelty	0	0	1	0	0	0	0	0	1	0
Arson	0	0	1	1	0	0	0	0	1	1
Assault Offenses	9	5	16	7	24	14	0	0	49	26
Bribery	0	0	0	0	0	0	0	0	0	0
Burglary/Breaking and Entering	0	0	21	1	25	5	0	0	46	6
Counterfeiting/Forgery	0	0	0	0	6	1	0	0	6	1
Destruction/Damage/Vandalism Of Property	1	1	10	1	14	1	0	0	25	3
Drug/Narcotic Offenses	25	11	62	14	30	30	16	0	133	55
Extortion/Blackmail	0	0	0	0	0	0	0	0	0	0
Fraud Offenses	1	0	6	1	7	0	0	0	14	1
Gambling Offenses	0	0	0	0	0	0	0	0	0	0
Homicide Offenses	1	1	0	0	0	0	0	0	1	1
Human Trafficking	0	0	0	0	0	0	0	0	0	0
Kidnapping/Abduction	0	0	1	0	0	0	0	0	1	0
Larceny/Theft Offenses	14	13	27	1	53	11	1	1	95	26
Motor Vehicle Theft	1	0	9	1	4	1	0	0	14	2
Pornography/Obscene Material	0	0	0	0	0	0	0	0	0	0
Prostitution Offenses	0	0	0	0	0	0	0	0	0	0
Robbery	0	0	2	0	1	0	0	0	3	0
Sex Offenses, Forcible	14	2	1	0	1	1	0	0	16	3
Sex Offenses, Nonforcible	1	1	0	0	1	1	0	0	2	2
Stolen Property Offenses (Receiving, etc.)	0	0	3	2	5	5	1	0	9	7
Weapon Law Violations	0	0	6	4	4	1	0	0	10	5
Total	67	34	166	33	175	71	18	1	426	139

## Webster County

#### A CRIME IS COMMITTED IN WEBSTER COUNTY APPROXIMATELY EVERY 24 HOURS

#### FULL TIME SWORN LAW ENFORCEMENT EMPLOYEES

Agency	Male	Female	Total
STATE POLICE	40	0	40
WEBSTER COUNTY SHERIFF'S OFFICE	7	0	7
CLAY POLICE DEPARTMENT	2	0	2
PROVIDENCE POLICE DEPARTMENT	6	0	6
SEBREE POLICE DEPARTMENT	1	0	1

\*\*Kentucky State Police Troopers may be assigned to multiple counties per post.



County Seat: Dixon Population: 13,316 Registered Sex Offenders: 119

### WEBSTER COUNTY

Group A Offenses	State	Police	She	eriff	Provi	dence	Cl	ay	Seb	oree	All Other	Agencies	То	tal
By Category	Offe	nses	Offe	nses	Offe	nses								
by category	Reported	Cleared	Reported	Cleared	Reported	Cleared								
Animal Cruelty	0	0	0	0	1	0	0	0	0	0	0	0	1	0
Arson	1	0	0	0	0	0	0	0	0	0	0	0	1	0
Assault Offenses	10	9	16	6	48	37	0	0	0	0	0	0	74	52
Bribery	0	0	1	0	0	0	0	0	0	0	0	0	1	0
Burglary/Breaking and Entering	6	0	7	2	13	7	0	0	0	0	0	0	26	9
Counterfeiting/Forgery	10	10	1	0	2	1	0	0	0	0	0	0	13	11
Destruction/Damage/Vandalism Of Property	0	0	3	2	6	4	0	0	0	0	0	0	9	6
Drug/Narcotic Offenses	42	36	12	5	50	45	0	0	0	0	23	15	127	101
Extortion/Blackmail	0	0	0	0	0	0	0	0	0	0	0	0	0	0
Fraud Offenses	3	0	0	0	2	0	0	0	0	0	0	0	5	0
Gambling Offenses	0	0	0	0	0	0	0	0	0	0	0	0	0	0
Homicide Offenses	0	0	0	0	0	0	0	0	0	0	0	0	0	0
Human Trafficking	0	0	0	0	0	0	0	0	0	0	0	0	0	0
Kidnapping/Abduction	0	0	1	1	2	0	0	0	0	0	0	0	3	1
Larceny/Theft Offenses	2	0	13	1	38	14	0	0	0	0	0	0	53	15
Motor Vehicle Theft	0	0	5	1	4	0	0	0	0	0	0	0	9	1
Pornography/Obscene Material	1	0	0	0	0	0	0	0	0	0	0	0	1	0
Prostitution Offenses	0	0	0	0	0	0	0	0	0	0	0	0	0	0
Robbery	0	0	0	0	1	0	0	0	0	0	0	0	1	0
Sex Offenses, Forcible	29	7	2	0	3	0	0	0	0	0	0	0	34	7
Sex Offenses, Nonforcible	0	0	0	0	0	0	0	0	0	0	0	0	0	0
Stolen Property Offenses (Receiving, etc.)	1	0	4	2	3	3	0	0	0	0	0	0	8	5
Weapon Law Violations	2	1	4	1	4	4	0	0	0	0	0	0	10	6
Total	107	63	69	21	177	115	0	0	0	0	23	15	376	214

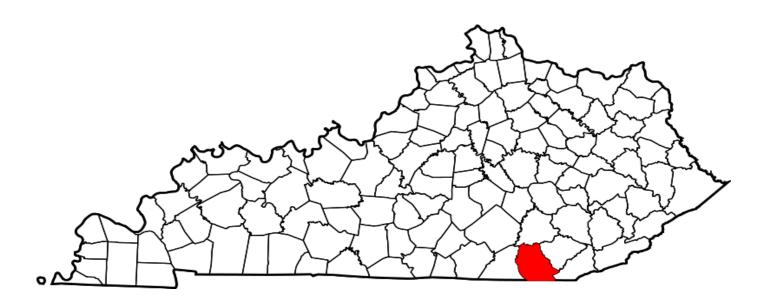
# Whitley County

### A CRIME IS COMMITTED IN WHITLEY COUNTY APPROXIMATELY EVERY 5 HOURS

#### FULL TIME SWORN LAW ENFORCEMENT EMPLOYEES

Agency	Male	Female	Total
STATE POLICE	52	3	55
WHITLEY COUNTY SHERIFF'S OFFICE	13	0	13
CORBIN POLICE DEPARTMENT	15	1	16
WILLIAMSBURG POLICE DEPARTMENT	13	0	13

\*\*Kentucky State Police Troopers may be assigned to multiple counties per post.



County Seat: Williamsburg Population: 36,096 Registered Sex Offenders: 118

## WHITLEY COUNTY

Group A Offenses	State	Police	She	eriff	Cor	bin	William	nsburg	All Other	Agencies	То	tal
By Category	Offe	nses	Offe	nses	Offe	nses	Offe	nses	Offe	nses	Offe	nses
by category	Reported	Cleared	Reported	Cleared	Reported	Cleared	Reported	Cleared	Reported	Cleared	Reported	Cleared
Animal Cruelty	0	0	0	0	0	0	0	0	0	0	0	0
Arson	1	1	2	0	3	0	1	0	0	0	7	1
Assault Offenses	22	12	21	17	19	17	8	0	0	0	70	46
Bribery	0	0	0	0	0	0	0	0	0	0	0	0
Burglary/Breaking and Entering	16	2	49	0	49	15	18	1	0	0	132	18
Counterfeiting/Forgery	6	0	3	0	22	8	12	1	1	1	44	10
Destruction/Damage/Vandalism Of Property	5	2	29	5	59	11	18	0	0	0	111	18
Drug/Narcotic Offenses	59	42	114	102	274	251	52	15	11	10	510	420
Extortion/Blackmail	0	0	0	0	0	0	1	0	0	0	1	0
Fraud Offenses	9	0	10	1	34	4	8	1	0	0	61	6
Gambling Offenses	0	0	0	0	0	0	0	0	0	0	0	0
Homicide Offenses	2	1	1	1	3	0	4	0	0	0	10	2
Human Trafficking	1	0	0	0	0	0	0	0	0	0	1	0
Kidnapping/Abduction	0	0	6	1	3	3	2	0	0	0	11	4
Larceny/Theft Offenses	30	6	109	6	144	42	43	1	2	1	328	56
Motor Vehicle Theft	7	2	34	5	30	13	12	1	0	0	83	21
Pornography/Obscene Material	1	0	0	0	0	0	0	0	0	0	1	0
Prostitution Offenses	0	0	0	0	0	0	0	0	0	0	0	0
Robbery	0	0	3	2	2	1	0	0	0	0	5	3
Sex Offenses, Forcible	25	13	0	0	4	0	3	0	0	0	32	13
Sex Offenses, Nonforcible	2	1	0	0	0	0	0	0	0	0	2	1
Stolen Property Offenses (Receiving, etc.)	6	3	9	3	7	4	7	2	1	1	30	13
Weapon Law Violations	11	10	9	7	9	8	7	3	0	0	36	28
Total	203	95	399	150	662	377	196	25	15	13	1475	660

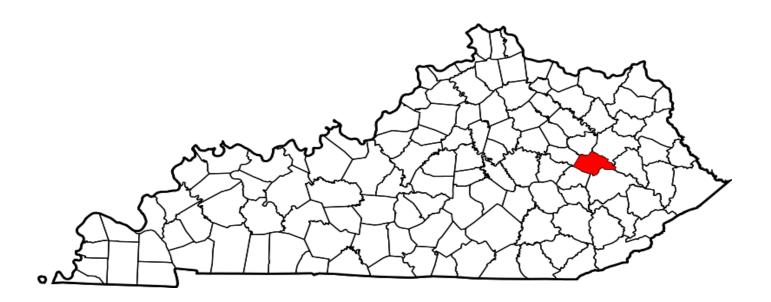
# Wolfe County

### A CRIME IS COMMITTED IN WOLFE COUNTY APPROXIMATELY EVERY 3 DAYS

### FULL TIME SWORN LAW ENFORCEMENT EMPLOYEES

Agency	Male	Female	Total
STATE POLICE	58	3	61
WOLFE COUNTY SHERIFF'S OFFICE	2	0	2

\*\*Kentucky State Police Troopers may be assigned to multiple counties per post.



County Seat: Campton Population: 7,159 Registered Sex Offenders: 38

## WOLFE COUNTY

Group A Offenses	State	Police	She	eriff	All Other	Agenceis		-	То	otal
By Category	Offe	nses	Offe	nses	Offe	nses	Offe	nses	Offe	nses
By Gategory	Reported	Cleared	Reported	Cleared	Reported	Cleared	Reported	Cleared	Reported	Cleared
Animal Cruelty	0	0	0	0	0	0			0	0
Arson	1	0	0	0	0	0			1	0
Assault Offenses	21	15	3	0	0	0			24	15
Bribery	0	0	0	0	0	0			0	0
Burglary/Breaking and Entering	5	0	6	0	0	0			11	0
Counterfeiting/Forgery	0	0	1	0	0	0			1	0
Destruction/Damage/Vandalism Of Property	3	1	1	0	0	0			4	1
Drug/Narcotic Offenses	13	6	12	5	6	6			31	17
Extortion/Blackmail	0	0	0	0	0	0			0	0
Fraud Offenses	0	0	0	0	0	0			0	0
Gambling Offenses	0	0	0	0	0	0			0	0
Homicide Offenses	2	2	0	0	0	0			2	2
Human Trafficking	0	0	0	0	0	0			0	0
Kidnapping/Abduction	1	0	0	0	0	0			1	0
Larceny/Theft Offenses	11	5	2	0	0	0			13	5
Motor Vehicle Theft	2	1	5	0	0	0			7	1
Pornography/Obscene Material	0	0	0	0	0	0			0	0
Prostitution Offenses	0	0	0	0	0	0			0	0
Robbery	0	0	1	1	0	0			1	1
Sex Offenses, Forcible	7	1	1	0	0	0			8	1
Sex Offenses, Nonforcible	0	0	0	0	0	0			0	0
Stolen Property Offenses (Receiving, etc.)	2	2	1	0	0	0			3	2
Weapon Law Violations	1	0	2	2	0	0			3	2
Total	69	33	35	8	6	6	0	0	110	47

# Woodford County

### A CRIME IS COMMITTED IN WOODFORD COUNTY APPROXIMATELY EVERY 5 HOURS

### FULL TIME SWORN LAW ENFORCEMENT EMPLOYEES

Agency	Male	Female	Total
STATE POLICE	247	14	261
WOODFORD COUNTY SHERIFF'S OFFICE	6	2	8
VERSAILLES POLICE DEPARTMENT	32	2	34

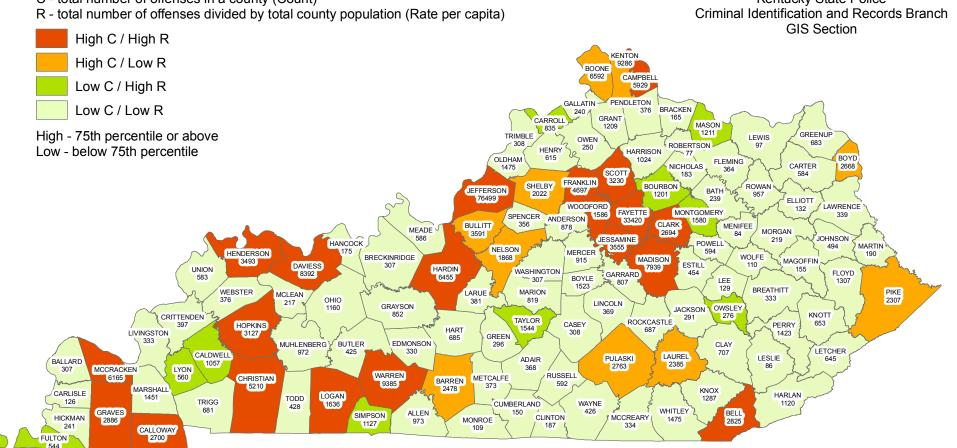
\*\*Kentucky State Police Troopers may be assigned to multiple counties per post.



County Seat: Versailles Population: 26,124 Registered Sex Offenders: 56

## WOODFORD COUNTY

Group A Offenses	State	Police	She	eriff	Vers	ailles	All Other	Agencies	То	tal
By Category	Offe	nses	Offe	nses	Offe	nses	Offe	nses	Offe	nses
by category	Reported	Cleared	Reported	Cleared	Reported	Cleared	Reported	Cleared	Reported	Cleared
Animal Cruelty	0	0	0	0	2	0	0	0	2	0
Arson	1	1	0	0	0	0	0	0	1	1
Assault Offenses	7	6	3	1	271	136	3	3	284	146
Bribery	0	0	0	0	0	0	0	0	0	0
Burglary/Breaking and Entering	1	1	5	0	119	4	0	0	125	5
Counterfeiting/Forgery	1	0	5	0	85	20	0	0	91	20
Destruction/Damage/Vandalism Of Property	4	1	5	0	181	21	0	0	190	22
Drug/Narcotic Offenses	7	5	6	6	329	280	0	0	342	291
Extortion/Blackmail	0	0	0	0	2	0	0	0	2	0
Fraud Offenses	1	1	7	0	73	5	0	0	81	6
Gambling Offenses	0	0	0	0	0	0	0	0	0	0
Homicide Offenses	1	0	0	0	0	0	0	0	1	0
Human Trafficking	0	0	0	0	0	0	0	0	0	0
Kidnapping/Abduction	0	0	0	0	5	0	0	0	5	0
Larceny/Theft Offenses	3	0	29	0	339	50	1	0	372	50
Motor Vehicle Theft	0	0	1	0	17	1	0	0	18	1
Pornography/Obscene Material	0	0	0	0	4	0	0	0	4	0
Prostitution Offenses	1	0	0	0	0	0	0	0	1	0
Robbery	0	0	0	0	4	0	0	0	4	0
Sex Offenses, Forcible	11	5	0	0	16	5	0	0	27	10
Sex Offenses, Nonforcible	0	0	0	0	7	1	0	0	7	1
Stolen Property Offenses (Receiving, etc.)	0	0	1	0	19	12	0	0	20	12
Weapon Law Violations	1	0	0	0	8	6	0	0	9	6
Total	39	20	62	7	1481	541	4	3	1586	571



# C - total number of offenses in a county (Count)

Kentucky State Police

# Year 2016 **Group-A Offenses by County**



PROGRAMS OF INTEREST

# **DOMESTIC VIOLENCE**

**DOMESTIC VIOLENCE** is a problem that has been of major news focus both nationally and in Kentucky. The number of reported cases and victims assisted in protective shelters is proof that this is a serious public safety issue worthy of priority response. Domestic violence includes any of the following crimes when committed by one family member/partner against another: Homicide, kidnapping, sex offenses, stalking, assault, and terroristic threatening.

### **ADMINISTRATIVE OFFICE OF THE COURTS (AOC)**

Domestic Violence Civil Cases Filed - Calendar Year:

19,700

#### \*RESEARCH AND STATISTICS DISCLAIMER

Information received from COURTNET is subject to change, reprogramming, modifications of format, and availability at the direction of the Administrative Office of the Courts (AOC). Further, information received may not at any particular moment reflect the true status of court cases due to ordinary limitations, delay or errors in processing data, or delay or errors in the system's operation. The AOC disclaims and makes no warranty, express or implied, nor assumes any legal liability or responsibility, for the validity, accuracy, correctness, or completeness of any information that is available and/or obtained through COURTNET. The recipient is solely responsible for verifying the accuracy of information received from COURTNET through the cross-referencing of official court records held in the Office(s) of the Kentucky Circuit Court Clerk(s). Furthermore, the AOC shall not be liable to the recipient, the recipient's heirs and assigns, next of kin or to any third party, for any and all claims, demands, losses or damages arising from the usage of COURTNET and/or information contained therein.

Statistical Source: AOC

### LAW INFORMATION NETWORK OF KY (LINK) DOMESTIC VIOLENCE FILE (ACTIVE & HISTORY)

	<u>CY 2015</u>	<u>CY 2016</u>
<b>Emergency Temporary Orders:</b>	12,098	12,227
<b>Emergency Temporary Orders - Caution:</b>	4,170	4,930
<b>Emergency Protective Orders:</b>	4,141	5,469
<b>Emergency Protective Orders - Caution:</b>	3,276	4,326
Total:	23,685	26,952

# "LINK" Domestic Violence File records (active and history) reflect a 14% increase from CY15 to CY16.

Kentucky law mandates Domestic Violence Protective Orders be entered into the LINK Domestic Violence File. LINK provides notice to officers of existence and status of protective orders including "Caution Indicators." The caution indicators are: weapon involved and believed to be armed/dangerous.

Statistical Source: Kentucky State Police

# DOMESTIC VIOLENCE

### REPORTS TO THE DEPARTMENT FOR COMMUNITY BASED SERVICES (DCBS)

The 1976 Kentucky General Assembly enacted KRS 209, the Adult Protection Act, which mandates reporting any known or suspected cases of adult abuse, neglect, or exploitation to the Cabinet for Health and Family Services, Division of Protection and Permanency, Department for Community Based Services (DCBS). DCBS protective and support services are provided to adult victims upon request. In 1978 the statute was expanded to include the mandatory reporting and delivery of voluntary protective services to victims of spouse abuse. Law enforcement agencies continue to serve as the primary reporting source to DCBS and often work together in responding to violent families.

### DCBS Adult and Child Abuse 24-Hour Toll-free Reporting Hotline 1-800-752-6200

	<u>CY2015</u>	<u>CY2016</u>
Total number of Kentucky Adult Protection Service calls	102,294	104,429
(Adult Abuse, Spouse Abuse, Self Neglect, Caretaker Neglect and Exploitation)		
Total Number of Investigated or Assessed Reports	43,685	41,435
Domestic Violence-Individuals in Investigated or Assessed calls (reports)	20,388	19,266
Adult Abuse-Individuals in Investigated or Assessed APS calls (reports)	15,661	14,930
Percent Adult Protection Investigations due to Domestic Violence	46.67%	46.50%
Percent decrease of Domestic Violence Investigations from 2015	e of Domestic Violence Investigations from 2015 0.179	
	0117	/0

Kentucky has a regionalized network of 15 state-funded spouse abuse centers with shelter capacity for

460 people. Spouse abuse centers also provide crisis line services, advocacy, follow-up counseling, information and referral, community education programs and professional training.

Kentucky Domestic Violence Association:	(502) 209-5382		
	<u>CY2015</u>	<u>CY2016</u>	
# Domestic Violence Related Calls Received	24,497	25,764	
# Information and Referral Calls Received	24,628	27,878	
Shelter Statistics (Unduplicated reflects first time use of services)			
* Women	1,968	2,511	
* Men	28	44	
* Children	1,313	1,590	
* TOTAL SHELTERED	3,309	4,145	
TOTAL UNABLE TO SHELTER	(1,195)	(1,272)	
<b>** TOTAL NON-RESIDENTIAL CLIENTS</b>	18,803	20,560	

Note: KCADV collects and reports statistical information on services on a fiscal year basis. Statistical information is finalized 90 days after the close of a fiscal year and therefore the numbers provided are not final. For most current statistical information provided by KCADV, please visit: <u>http://kcadv.org/resources/statistics/</u>

\*These figures are unduplicated. A woman and her children may come to a domestic violence program facility several times over the course of a year, but these figures only reflect the first time they enter a facility, or receive non-residential services. In addition, outreach services are continually being increased across the state which has increased the availability of services in outlying counties.

**\*\***These clients did not receive emergency shelter, but did receive services from the shelter programs. Some of these services include individual and/or group counseling, legal and/or agency and/or hospital advocacy, as well as, follow-up assistance.

Statistical Source: Cabinet for Health and Family Services, Division of Protection and Permanency, Department for Community Based Services

### HATE BIAS CRIME Offenses and Motivation

### **DEFINITION:**

A criminal offense committed against a person or property which is motivated, in whole or in part, by the offender's bias against a race, gender, religion, disability, ethnicity/national origin, or sexual orientation. These criminal offenses are also known as "Hate Crimes."

The chart on the lower left shows how Hate Crime offenses are broken down within Group-A crimes for 2016. The most common offenses involving hate-bias were "Assault" and

"Destruction/Damage/Vandalism of Property."

HATE BIAS CRIME OFFENSES						
Offense	No.	% of Total				
Animal Cruelty	1	0.3%				
Arson	3	1.0%				
Assault Offenses	126	42.9%				
Bribery	0	0.0%				
Burglary / Breaking and Entering	14	4.8%				
Counterfeiting / Forgery	4	1.4%				
Destruction / Damage / Vandalism	83	28.2%				
of Property		- 1.1				
Drug / Narcotic Offenses	21	7.1%				
Extortion / Blackmail	0	0.0%				
Fraud Offenses	1	0.3%				
Gambling Offenses	0	0.0%				
Homicide Offenses	0	0.0%				
Human Trafficking	0	0.0%				
Kidnapping / Abduction	0	0.0%				
Larceny / Theft Offenses	26	8.8%				
Motor Vehicle Theft	4	1.4%				
Pornography/Obscene Material	0	0.0%				
Prostitution Offenses	0	0.0%				
Robbery	4	1.4%				
Sex Offenses (Forcible)	0	0.0%				
Sex Offenses (Nonforcible)	0	0.0%				
Stolen Property Offenses	3	1.0%				
(Receiving, etc.) Weapon Law Violations	4	1.4%				
TOTAL	294	100.0%				

In 2016, the most commonly reported bias motivation was Racial. The second largest percentage fell under Religious, followed by Ethnicity National Origin, then Sexual Orientation. The least common bias motivations were Gender and Disability.

	HATE BIAS CRIME MOTIVATION						
Bias	Group			% of			
Nature	%	Bias Type	Incidents	Total			
Racial		Anti-White	69	23.5%			
		Anti-Black	60	20.4%			
	53.7%	Anti-American Indian/ Alaskan Native	23	7.8%			
	55.170	Anti-Asian/Pacific Islander	2	0.7%			
		Anti-Multi-Racial Group	4	1.4%			
Sexual		Anti-Male Homosexual	9	3.1%			
Orientation		Anti-Female Homosexual	7	2.4%			
	8.8%	Anti-Homosexual Male & Female	7	2.4%			
		Anti-Heterosexual	2	0.7%			
		Anti-Bisexual	1	0.3%			
Gender		Anti-Female	1	0.3%			
	1.4%	Anti-Non-Conforming	1	0.3%			
		Anti-Transgender	2	0.7%			
Ethnicity		Anti-Arab	2	0.7%			
National	11.2%	Anti-Hispanic	27	9.2%			
Origin	11.2%	Anti-Other Ethnic/ National Origin	4	1.4%			
Religious		Anti-Catholic	1	0.3%			
0		Anti-Eastern Orthodox	29	9.9%			
		Anti-Hindu	1	0.3%			
		Ant-Islamic (Moslem)	12	4.1%			
	23.8%	Anti-Jehovah's Witness	1	0.3%			
		Anti-Jewish	7	2.4%			
		Anti-Multi-Religious	11	3.7%			
		Anti-Other Christian	3	1.0%			
		Anti-Other Religion	5	1.7%			
Disability	1.0%	Anti-Physical Disability	2	0.7%			
	1.070	Anti-Mental Disability	1	0.3%			

### HATE BIAS CRIME Victims, Offenders, Locations

Victim types in the hate crime data collection program are listed as: Individual, Business, Law Enforcement, Financial Institution, Government, Religious Organization, School, Society/Public, and Other. Of these victim types, "Individuals" were reported to be the main hate crime target.

### HATE BIAS CRIMES BY VICTIM TYPES

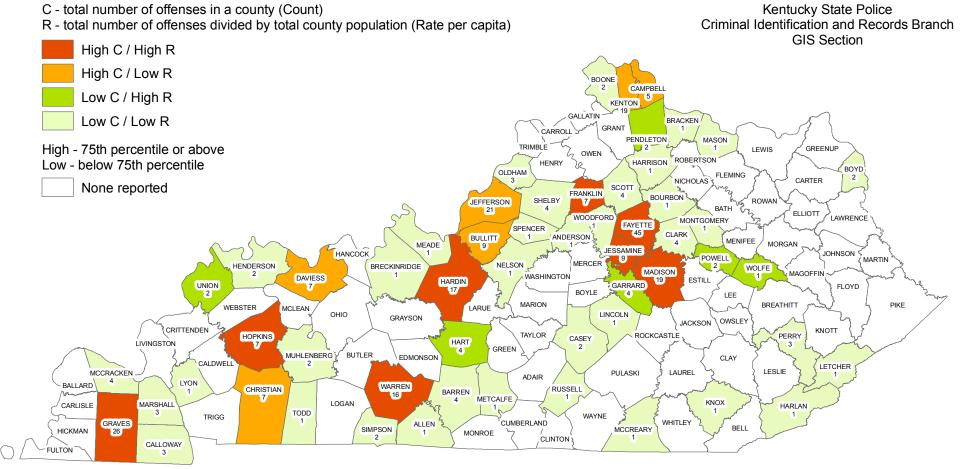
Victim Type	No.	% of Total
Business	2	0.7%
Government	10	3.5%
Individual	228	80.6%
Law Enforcement Officer	1	0.4%
Other	0	0.0%
Religious Organization	9	3.2%
School (Staff/Student/Parent)	9	3.2%
Society/Public	24	8.5%
TOTAL	283	100%

The most common race of a suspected offender of hate crime was white.

HATE BIAS CRIME OFFENDERS BY RACE							
Suspected Offenders Race	No.	% of Total					
American Indian/ Alaskan	0	0.0%					
Native	0	0.070					
Asian/Pacific Islander	1	0.4%					
Black	84	29.9%					
Multi-Racial Group	0	0.0%					
Unknown	14	5.0%					
White	182	64.8%					
TOTAL	281	100%					

The most frequently reported locations of hate bias crimes in 2016 were at Residential locations, followed by Highways/Roadways/Alleys (Including Streets), and Parking Lots/Garages.

HATE BIAS CRIME LOCATIONS								
Locations	Incidents	%						
Arena/Stadium/Fairgrounds/Coliseum	2	0.7%						
Auto Dealership New/Used	1	0.3%						
Bank/Savings and Loan	1	0.3%						
Bar/Nightclub	4	1.4%						
Church/Synagogue/Temple	10	3.4%						
Commercial/Office Building	3	1.0%						
Construction Site	2	0.7%						
Convenience Store	5	1.7%						
Department/Discount Store	12	4.1%						
Drug Store/Doctor's Office/Hospital	3	1.0%						
Field/Woods	1	0.3%						
Government/Public Building	12	4.1%						
Grocery/Supermarket	5	1.7%						
Highway/Road/Alley (Includes Street)	65	22.1%						
Hotel/Motel/etc.	5	1.7%						
Industrial Site	3	1.0%						
Jail/Prison (Includes Penitentiary)	2	0.7%						
Other/Unknown	15	5.1%						
Park/Playground	2	0.7%						
Parking Lot/Garage	20	6.8%						
Residence/Home	96	32.7%						
Restaurant (Includes Cafeteria)	2	0.7%						
School-College/University	8	2.7%						
School-Elementary/Secondary	13	4.4%						
Specialty Store	2	0.7%						



# Year 2016 Hate / Bias Crimes by County

# DRIVING UNDER THE INFLUENCE



# DUI ARRESTS BY AGE, SEX, AND RACE

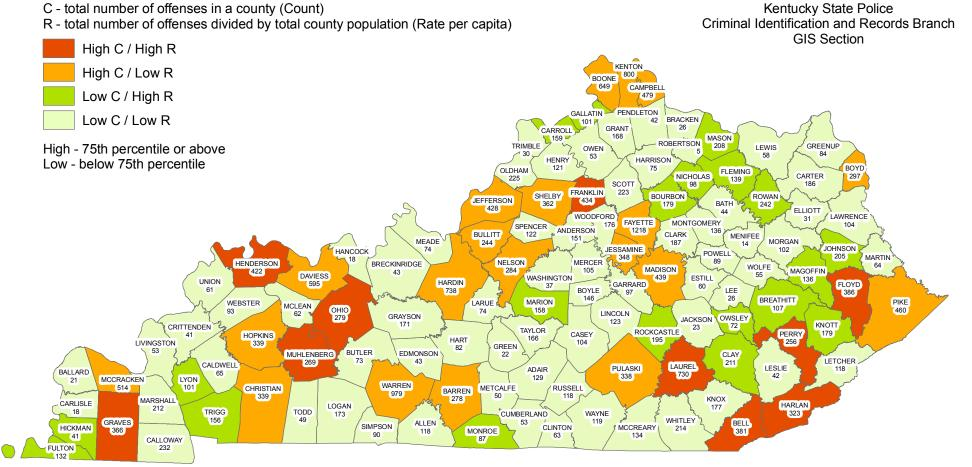
COUNTY		AGE			SEX			RA	CE		TOTAL
COUNTY	ADULT	JUV	UNK	MALE	FEMALE	UNK	WHITE	BLACK	OTHER	UNK	TOTAL
ADAIR	127	0	2	93	36	0	125	3	1	0	129
ALLEN	116	2	0	90	28	0	115	2	1	0	118
ANDERSON	148	3	0	109	42	0	142	9	0	0	151
BALLARD	21	0	0	16	5	0	18	3	0	0	21
BARREN	274	4	0	215	63	0	243	28	4	3	278
BATH	43	0	1	29	15	0	42	2	0	0	44
BELL	378	1	2	261	120	0	373	7	0	1	381
BOONE	642	7	0	488	161	0	605	35	9	0	649
BOURBON	178	1	0	136	43	0	161	18	0	0	179
BOYD	297	0	0	214	83	0	289	7	1	0	297
BOYLE	146	0	0	116	30	0	135	9	2	0	146
BRACKEN	26	0	0	19	7	0	26	0	0	0	26
BREATHITT	106	0	1	76	31	0	107	0	0	0	107
BRECKINRIDGE	43	0	0	37	6	0	43	0	0	0	43
BULLITT	242	2	0	190	54	0	230	14	0	0	244
BUTLER	72	1	0	57	16	0	72	1	0	0	73
CALDWELL	64	1	0	51	14	0	60	5	0	0	65
CALLOWAY	229	3	0	194	38	0	221	10	1	0	232
CAMPBELL	478	1	0	343	136	0	445	33	1	0	479
CARLISLE	17	0	1	15	3	0	18	0	0	0	18
CARROLL	159	0	0	120	39	0	153	4	1	1	159
CARTER	183	3	0	146	40	0	181	4	1	0	186
CASEY	104	0	0	69	35	0	103	1	0	0	104
CHRISTIAN	337	2	0	252	87	0	218	116	3	2	339
CLARK	187	0	0	136	51	0	173	14	0	0	187
CLAY	211	0	0	160	51	0	209	2	0	0	211
CLINTON	63	0	0	44	19	0	63	0	0	0	63
CRITTENDEN	41	0	0	27	14	0	39	2	0	0	41
CUMBERLAND	53	0	0	39	14	0	50	2	0	1	53
DAVIESS	591	4	0	466	129	0	545	45	4	1	595
EDMONSON	43	0	0	34	9	0	43	0	0	0	43
ELLIOTT	31	0	0	25	6	0	31	0	0	0	31
ESTILL	59	1	0	45	15	0	60	0	0	0	60
FAYETTE	1,216	1	1	922	296	0	946	262	9	1	1,218
FLEMING	136	3	0	102	37	0	134	5	0	0	139
FLOYD	386	0	0	265	121	0	380	4	1	1	386
FRANKLIN	432	1	1	326	108	0	361	69	2	2	434
FULTON	129	3	0	101	31	0	83	48	0	1	132
GALLATIN	100	1	0	70	31	0	93	7	1	0	101
GARRARD	97	0	0	76	21	0	89	8	0	0	97
GRANT	167	1	0	133	35	0	160	8	0	0	168
GRAVES	364	2	0	278	88	0	312	53	1	0	366
GRAYSON	168	2	1	131	40	0	168	2	1	0	171
GREEN	21	1	0	17	5	0	22	0	0	0	22
GREENUP	84	0	0	62	22	0	84	0	0	0	84
HANCOCK	17	1	0	16	2	0	17	1	0	0	18

# DUI ARRESTS BY AGE, SEX, AND RACE

COUNTRY		AGE			SEX			RA	CE		TOTAL
COUNTY	ADULT	JUV	UNK	MALE	FEMALE	UNK	WHITE	BLACK	OTHER	UNK	TOTAL
HARDIN	736	2	0	532	206	0	592	145	1	0	738
HARLAN	320	2	1	226	97	0	313	10	0	0	323
HARRISON	75	0	0	50	25	0	74	1	0	0	75
HART	82	0	0	67	15	0	73	9	0	0	82
HENDERSON	417	5	0	286	136	0	355	60	7	0	422
HENRY	120	1	0	99	22	0	111	9	1	0	121
HICKMAN	37	0	4	27	14	0	28	13	0	0	41
HOPKINS	336	3	0	248	91	0	307	32	0	0	339
JACKSON	22	1	0	14	9	0	23	0	0	0	23
JEFFERSON	426	2	0	338	90	0	316	110	1	1	428
JESSAMINE	346	2	0	250	98	0	314	31	3	0	348
JOHNSON	205	0	0	149	56	0	205	0	0	0	205
KENTON	794	5	1	581	219	0	712	82	5	1	800
KNOTT	179	0	0	137	42	0	179	0	0	0	179
KNOX	176	1	0	122	55	0	176	1	0	0	177
LARUE	74	0	0	54	20	0	69	5	0	0	74
LAUREL	726	4	0	561	169	0	712	16	2	0	730
LAWRENCE	104	0	0	76	28	0	104	0	0	0	104
LEE	26	0	0	21	5	0	26	0	0	0	26
LESLIE	41	0	1	37	5	0	42	0	0	0	42
LETCHER	118	0	0	86	32	0	117	1	0	0	118
LEWIS	58	0	0	47	11	0	57	1	0	0	58
LINCOLN	123	0	0	100	23	0	119	4	0	0	123
LIVINGSTON	52	1	0	36	17	0	51	2	0	0	53
LOGAN	169	3	1	130	43	0	147	26	0	0	173
LYON	101	0	0	78	23	0	92	8	1	0	101
MCCRACKEN	512	2	0	392	122	0	443	69	2	0	514
MCCREARY	132	2	0	111	23	0	134	0	0	0	134
MCLEAN	61	1	0	44	18	0	60	2	0	0	62
MADISON	439	0	0	340	99	0	411	27	1	0	439
MAGOFFIN	136	0	0	107	29	0	136	0	0	0	136
MARION	156	2	0	122	35	1	146	9	3	0	158
MARSHALL	209	3	0	161	51	0	207	5	0	0	212
MARTIN	64	0	0	48	16	0	64	0	0	0	64
MASON	207	1	0	164	44	0	185	23	0	0	208
MEADE	73	1	0	60	14	0	69	5	0	0	74
MENIFEE	14	0	0	11	3	0	13	0	0	1	14
MERCER	103	2	0	83	22	0	97	8	0	0	105
METCALFE	50	0	0	33	17	0	49	1	0	0	50
MONROE	87	0	0	61	26	0	84	3	0	0	87
MONTGOMERY	135	1	0	100	36	0	132	4	0	0	136
MORGAN	102	0	0	75	27	0	102	0	0	0	102
MUHLENBERG	268	1	0	203	66	0	251	18	0	0	269
NELSON	282	2	0	222	62	0	259	24	1	0	284
NICHOLAS	97	1	0	75	23	0	95	2	1	0	98
OHIO	276	3	0	212	67	0	272	5	2	0	279

# DUI ARRESTS BY AGE, SEX, AND RACE

COUNTY		AGE			SEX			RA	CE		TOTAL
COUNTY	ADULT	JUV	UNK	MALE	FEMALE	UNK	WHITE	BLACK	OTHER	UNK	IOIAL
OLDHAM	215	1	9	173	51	1	211	13	1	0	225
OWEN	53	0	0	41	12	0	50	3	0	0	53
OWSLEY	72	0	0	52	20	0	72	0	0	0	72
PENDLETON	42	0	0	40	2	0	42	0	0	0	42
PERRY	255	1	0	174	82	0	253	3	0	0	256
PIKE	456	1	3	340	120	0	456	4	0	0	460
POWELL	89	0	0	69	20	0	87	1	1	0	89
PULASKI	337	1	0	238	100	0	324	13	1	0	338
ROBERTSON	5	0	0	5	0	0	4	1	0	0	5
ROCKCASTLE	192	3	0	137	58	0	193	2	0	0	195
ROWAN	241	1	0	193	49	0	235	6	1	0	242
RUSSELL	118	0	0	98	20	0	117	1	0	0	118
SCOTT	221	2	0	173	50	0	197	25	1	0	223
SHELBY	360	1	1	269	93	0	302	55	5	0	362
SIMPSON	89	1	0	69	21	0	81	9	0	0	90
SPENCER	122	0	0	93	29	0	115	7	0	0	122
TAYLOR	164	2	0	141	25	0	148	18	0	0	166
TODD	49	0	0	39	10	0	42	7	0	0	49
TRIGG	156	0	0	120	36	0	138	18	0	0	156
TRIMBLE	30	0	0	25	5	0	29	1	0	0	30
UNION	60	1	0	46	15	0	56	5	0	0	61
WARREN	969	6	4	760	219	0	813	136	29	1	979
WASHINGTON	36	1	0	31	6	0	34	3	0	0	37
WAYNE	119	0	0	93	26	0	118	1	0	0	119
WEBSTER	93	0	0	60	33	0	82	11	0	0	93
WHITLEY	213	1	0	168	46	0	212	2	0	0	214
WOLFE	55	0	0	42	13	0	55	0	0	0	55
WOODFORD	175	1	0	136	40	0	162	14	0	0	176
STATE TOTALS	23,278	130	35	17,612	5,829	2	21,338	1,973	114	18	23,443



# Year 2016 DUI Arrests by County

327

## **DUI CONVICTIONS BY COUNTY**

Please use caution in attempting to compare number of DUI arrests with number of DUI convictions due to the fact that the actual arrest and court conviction could appear in different years. Figures are compiled according to the date of the violation and the date the conviction was entered into the automated data system.

COUNTY	2012	2013	2014	2015	2016
ADAIR	66	81	68	61	101
ALLEN	74	89	81	68	82
ANDERSON	146	131	112	98	133
BALLARD	71	60	49	34	31
BARREN	260	239	242	227	218
BATH	38	60	52	30	37
BELL	184	229	279	229	222
BOONE	711	578	558	578	546
BOURBON	154	226	123	103	118
BOYD	354	266	252	224	212
BOYLE	209	229	207	189	128
BRACKEN	18	21	14	16	25
BREATHITT	109	105	88	87	94
BRECKINRIDGE	51	65	43	49	35
BULLITT	422	537	335	368	209
BUTLER	78	73	69	82	66
CALDWELL	54	57	44	42	55
CALLOWAY	242	278	267	192	166
CAMPBELL	399	478	463	458	447
CARLISLE	13	20	11	18	17
CARROLL	108	146	89	101	104
CARTER	128	171	129	127	124
CASEY	98	93	92	59	72
CHRISTIAN	410	388	313	295	270
CLARK	164	126	218	220	192
CLAY	165	168	106	95	115
CLINTON	47	76	65	64	54
CRITTENDEN	47	37	27	26	38
CUMBERLAND	35	48	34	47	52
DAVIESS	729	717	614	563	475
EDMONSON	29	24	28	49	40
ELLIOTT	27	30	10	9	15
ESTILL	44	56	100	81	51
FAYETTE	1,453	1,382	1,421	1,156	1,021
FLEMING	67	79	70	100	94
FLOYD	372	343	271	306	298
FRANKLIN	315	394	398	281	349
FULTON	67	44	52	97	96
GALLATIN	94	83	49	65	66
GARRARD	44	47	44	97	75

Statistical Source: KY Transportation Cabinet, Division of Driver Licensing

## **DUI CONVICTIONS BY COUNTY**

COUNTY	2012	2013	2014	2015	2016
GRANT	56	71	114	110	128
GRAVES	279	312	205	279	281
GRAYSON	116	117	121	166	139
GREEN	33	44	33	35	20
GREENUP	315	236	173	167	140
HANCOCK	69	34	19	24	19
HARDIN	922	756	583	623	631
HARLAN	276	267	251	224	236
HARRISON	68	103	89	80	71
HART	105	104	97	102	82
HENDERSON	322	339	294	316	352
HENRY	104	143	142	105	98
HICKMAN	13	16	16	26	19
HOPKINS	316	309	257	341	292
JACKSON	40	29	26	29	33
JEFFERSON	3,057	3,029	2,331	1,907	1,588
JESSAMINE	244	262	204	226	254
JOHNSON	179	223	190	144	139
KENTON	709	706	646	562	677
KNOTT	80	87	89	135	122
KNOX	224	269	326	240	245
LARUE	71	97	43	53	48
LAUREL	760	681	672	662	635
LAWRENCE	62	83	76	74	70
LEE	36	43	34	28	23
LESLIE	28	27	20	24	29
LETCHER	99	113	102	76	114
LEWIS	76	52	41	39	45
LINCOLN	98	82	66	97	86
LIVINGSTON	55	52	28	37	41
LOGAN	204	148	145	145	152
LYON	78	79	104	74	89
MCCRACKEN	696	607	395	391	420
MCCREARY	115	103	171	128	104
MCLEAN	62	42	31	27	44
MADISON	439	457	481	514	355
MAGOFFIN	78	97	122	129	116
MARION	177	200	130	164	114
MARSHALL	169	181	117	136	147
MARTIN	97	79	77	70	60
MASON	109	124	136	124	144
MEADE	138	181	107	100	74
MENIFEE	24	25	18	11	12
MERCER	73	80	71	77	82

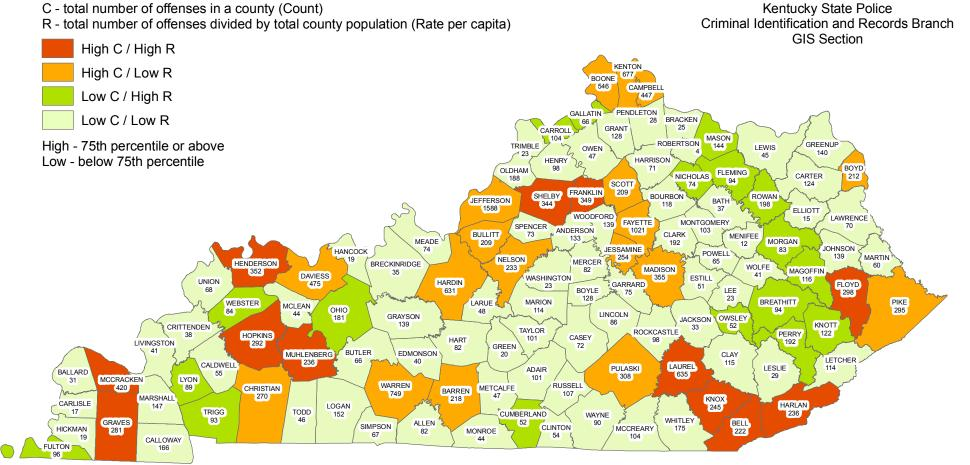
Statistical Source: KY Transportation Cabinet, Division of Driver Licensing

# **DUI CONVICTIONS BY COUNTY**

COUNTY	2012	2013	2014	2015	2016
METCALFE	46	29	33	34	47
MONROE	42	42	40	51	44
MONTGOMERY	101	113	138	113	103
MORGAN	76	59	37	38	83
MUHLENBERG	231	274	255	216	236
NELSON	197	194	187	233	233
NICHOLAS	49	91	50	58	74
OHIO	121	100	91	116	181
OLDHAM	220	201	282	266	188
OWEN	44	28	32	32	47
OWSLEY	36	21	23	14	52
PENDLETON	64	53	35	33	28
PERRY	265	203	158	193	192
PIKE	380	378	331	291	295
POWELL	95	101	86	59	65
PULASKI	299	372	287	356	308
ROBERTSON	4	3	6	5	4
ROCKCASTLE	104	84	94	104	98
ROWAN	260	186	167	155	198
RUSSELL	87	79	99	92	107
SCOTT	171	190	219	232	209
SHELBY	293	317	285	307	344
SIMPSON	102	95	83	68	67
SPENCER	132	115	79	57	73
TAYLOR	131	138	121	127	101
TODD	60	61	65	65	46
TRIGG	119	110	99	109	93
TRIMBLE	59	63	41	42	23
UNION	124	91	116	94	68
WARREN	891	940	751	756	749
WASHINGTON	33	38	29	38	23
WAYNE	49	31	47	64	90
WEBSTER	76	61	29	37	84
WHITLEY	288	261	265	187	175
WOLFE	30	26	35	38	41
WOODFORD	159	253	210	183	139
TOTALS	24,805	24,764	21,785	20,875	20,021

Statistical Source: KY Transportation Cabinet, Division of Driver Licensing





# Year 2016 DUI Convictions by County

THIS PAGE INTENTIONALLY LEFT BLANK





STATE .	ARREST DATA
---------	-------------

	2015	% OF	2016	% OF
GROUP-A	ARRESTS	TOTAL	ARRESTS	TOTAL
Animal Cruelty	-	-	495	0.1%
Arson	178	0.0%	155	0.0%
Assault Offenses	26,970	7.1%	29,627	7.5%
Bribery	111	0.0%	114	0.0%
Burglary/Breaking and Entering	4,290	1.1%	4,658	1.2%
Counterfeiting/Forgery	5,566	1.5%	5,223	1.3%
Destruction/Damage/Vandalism Of Property	4,926	1.3%	5,073	1.3%
Drug/Narcotic Offenses	65,335	17.3%	75,721	19.1%
Extortion/Blackmail	12	0.0%	12	0.0%
Fraud Offenses	3,666	1.0%	4,124	1.0%
Gambling Offenses	47	0.0%	23	0.0%
Homicide Offenses	431	0.1%	533	0.1%
Human Trafficking	-	-	24	0.01%
Kidnapping/Abduction	718	0.2%	784	0.2%
Larceny/Theft Offenses	33,969	9.0%	31,528	8.0%
Motor Vehicle Theft	980	0.3%	1,280	0.3%
Pornography/Obscene Material	2,700	0.7%	2,367	0.6%
Prostitution Offenses	296	0.1%	212	0.1%
Robbery	1,303	0.3%	1,622	0.4%
Sex Offenses, Forcible	1,851	0.5%	1,972	0.5%
Sex Offenses, Nonforcible	645	0.2%	355	0.1%
Stolen Property Offenses (Receiving, etc.)	4,684	1.2%	5,184	1.3%
Weapon Law Violations	3,190	0.8%	4,358	1.1%
TOTAL GROUP-A ARRESTS	161,868	42.9%	175,444	44.3%

GROUP-B	2015	% OF	2016	% OF
GROUI-D	ARRESTS	TOTAL	ARRESTS	TOTAL
Curfew/Loitering/Vagrancy	156	0.0%	100	0.03%
Disorderly Conduct	7,192	1.9%	7,364	1.9%
Driving Under the Influence	23,025	6.1%	23,449	5.9%
Drunkenness	22,126	5.9%	22,418	5.7%
Family Offenses (Non-Violent)	4,304	1.1%	5,087	1.3%
Liquor Law Violations	1,524	0.4%	1,875	0.5%
Peeping Tom	40	0.0%	31	0.01%
Runaway	139	0.0%	201	0.1%
Trespass of Real Property	5,251	1.4%	5,456	1.4%
All Other Offenses	151,841	40.2%	154,270	39.0%
TOTAL GROUP-B ARRESTS	215,598	57.1%	220,251	55.7%

TOTAL ARRESTS	377,466	100%	395,695	100%

# TOTAL ARRESTS BY AGE

GROUP-A	17 & Under	18-20	21-29	30-39	40-49	50 & Above	UNK	TOTAL
Animal Cruelty	6	10 20	58	108	66	240	3	495
Arson	20	16	53	29	15	21	1	155
Assault Offenses	2,734	2,029	8,281	8,122	4,850	3,510	101	29,627
Bribery	4	4	35	36	17	18	0	114
Burglary/Breaking and Entering	389	529	1,485	1,384	602	263	6	4,658
Counterfeiting/Forgery	24	242	1,566	1,905	847	629	10	5,223
Destruction/Damage/Vandalism Of Property	555	603	1,486	1,305	653	452	19	5,073
Drug/Narcotic Offenses	1,515	7,008	23,881	24,227	12,232	6,774	84	75,721
Extortion/Blackmail	0	0	3	6	2	1	0	12
Fraud Offenses	29	198	1,437	1,313	711	422	14	4,124
Gambling Offenses	0	0	5	3	7	8	0	23
Homicide Offenses	14	62	212	127	65	52	1	533
Human Trafficking	0	1	11	10	1	1	0	24
Kidnapping/Abduction	20	71	274	224	116	78	1	784
Larceny/Theft Offenses	1,155	2,022	8,096	10,002	6,100	4,007	146	31,528
Motor Vehicle Theft	204	114	345	377	169	67	4	1,280
Pornography/Obscene Material	92	97	516	606	393	661	2	2,367
Prostitution Offenses	0	6	84	59	30	32	1	212
Robbery	147	296	558	397	155	68	1	1,622
Sex Offenses, Forcible	175	85	385	429	341	554	3	1,972
Sex Offenses, Nonforcible	14	23	107	107	64	40	0	355
Stolen Property Offenses (Receiving, etc.)	405	575	1,643	1,544	713	293	11	5,184
Weapon Law Violations	228	360	1,226	1,360	724	457	3	4,358
TOTAL GROUP-A ARRESTS	7,730	14,355	51,747	53,680	28,873	18,648	411	175,444

	17 &					50 &		
GROUP-B	Under	18-20	21-29	30-39	40-49	Above	UNK	TOTAL
Curfew/Loitering/Vagrancy	3	11	32	19	18	17	0	100
Disorderly Conduct	980	600	1,972	1,813	1,102	874	23	7,364
Driving Under the Influence	130	1,385	6,393	6,529	4,646	4,351	15	23,449
Drunkenness	347	1,335	5,854	6,560	4,553	3,737	32	22,418
Family Offenses (Non-Violent)	4	102	1,304	2,048	1,063	562	4	5,087
Liquor Law Violations	171	1,124	370	82	56	67	5	1,875
Peeping Tom	4	3	9	11	2	2	0	31
Runaway	160	29	3	2	2	2	3	201
Trespass of Real Property	333	418	1,360	1,540	974	812	19	5,456
All Other Offenses	2,246	7,984	47,426	53,687	27,303	15,239	385	154,270
TOTAL GROUP-B ARRESTS	4,378	12,991	64,723	72,291	39,719	25,663	362	220,251
TOTAL ARRESTS	12,108	27,346	116,470	125,971	68,592	44,311	773	395,695

CDOUDA			PERSONS A	ARRESTED	)	
GROUP-A	MALE	%	FEMALE	%	UNK	%
Animal Cruelty	325	0.1%	170	0.1%	0	0.0%
Arson	120	0.0%	35	0.0%	0	0.0%
Assault Offenses	23,131	8.3%	6,481	5.6%	15	23.1%
Bribery	85	0.0%	29	0.0%	0	0.0%
Burglary/Breaking and Entering	3,804	1.4%	853	0.7%	1	1.5%
Counterfeiting/Forgery	2,969	1.1%	2,253	1.9%	1	1.5%
Destruction/Damage/Vandalism Of Property	4,158	1.5%	915	0.8%	0	0.0%
Drug/Narcotic Offenses	52,833	18.9%	22,880	19.8%	8	12.3%
Extortion/Blackmail	8	0.0%	4	0.0%	0	0.0%
Fraud Offenses	2,476	0.9%	1,648	1.4%	0	0.0%
Gambling Offenses	12	0.0%	11	0.0%	0	0.0%
Homicide Offenses	457	0.2%	76	0.1%	0	0.0%
Human Trafficking	16	0.0%	8	0.0%	0	0.0%
Kidnapping/Abduction	674	0.2%	110	0.1%	0	0.0%
Larceny/Theft Offenses	16,910	6.0%	14,613	12.6%	5	7.7%
Motor Vehicle Theft	995	0.4%	284	0.2%	1	1.5%
Pornography/Obscene Material	2,205	0.8%	162	0.1%	0	0.0%
Prostitution Offenses	66	0.0%	146	0.1%	0	0.0%
Robbery	1,340	0.5%	282	0.2%	0	0.0%
Sex Offenses, Forcible	1,891	0.7%	79	0.1%	2	3.1%
Sex Offenses, Nonforcible	323	0.1%	32	0.0%	0	0.0%
Stolen Property Offenses (Receiving, etc.)	4,084	1.5%	1,099	0.9%	1	1.5%
Weapon Law Violations	3,913	1.4%	443	0.4%	2	3.1%
TOTAL GROUP-A ARRESTS	122,795	43.9%	52,613	45.5%	36	55.4%

GROUP-B			PERSONS A	ARRESTED	1	
GROUP-D	MALE	%	FEMALE	%	UNK	%
Curfew/Loitering/Vagrancy	68	0.0%	32	0.0%	0	0.0%
Disorderly Conduct	5,073	1.8%	2,290	2.0%	1	1.5%
Driving Under the Influence	17,618	6.3%	5,829	5.0%	2	3.1%
Drunkenness	16,699	6.0%	5,716	4.9%	3	4.6%
Family Offenses (Non-Violent)	4,219	1.5%	868	0.7%	0	0.0%
Liquor Law Violations	1,122	0.4%	752	0.6%	1	1.5%
Peeping Tom	31	0.0%	0	0.0%	0	0.0%
Runaway	98	0.0%	103	0.1%	0	0.0%
Trespass of Real Property	3,990	1.4%	1,465	1.3%	1	1.5%
All Other Offenses	108,175	38.6%	46,074	39.8%	21	32.3%
TOTAL GROUP-B ARRESTS	157,093	56.1%	63,129	54.5%	29	44.6%
TOTAL ARRESTS	279,888	100%	115,742	100%	65	100%

Percentages shown in total categories are <u>not</u> intended to reflect column totals.

GROUP-A	WHITE	BLACK	AMERICAN INDIAN OR ALASKAN NATIVE	ASIAN OR PACIFIC	UNKNOWN
Animal Cruelty	446	43	3	0	3
Arson	138	17	0	0	0
Assault Offenses	24,321	5,128	19	70	89
Bribery	96	17	0	1	0
Burglary/Breaking and Entering	3,865	762	3	11	17
Counterfeiting/Forgery	4,217	994	0	5	7
Destruction/Damage/Vandalism Of Property	4,223	821	3	15	11
Drug/Narcotic Offenses	65,594	9,881	33	125	88
Extortion/Blackmail	11	1	0	0	0
Fraud Offenses	2,951	1,155	0	10	8
Gambling Offenses	20	3	0	0	0
Homicide Offenses	338	194	0	1	0
Human Trafficking	14	9	0	1	0
Kidnapping/Abduction	612	167	0	3	2
Larceny/Theft Offenses	27,228	4,144	5	63	88
Motor Vehicle Theft	1,030	247	0	1	2
Pornography/Obscene Material	2,260	107	0	0	0
Prostitution Offenses	182	25	0	5	0
Robbery	902	705	0	4	11
Sex Offenses, Forcible	1,767	193	1	1	10
Sex Offenses, Nonforcible	303	52	0	0	0
Stolen Property Offenses (Receiving, etc.)	4,091	1,067	0	13	13
Weapon Law Violations	3,168	1,171	0	9	10
TOTAL GROUP-A ARRESTS	147,777	26,903	67	338	359

### TOTAL ARRESTS BY RACE

GROUP-B	WHITE	BLACK	AMERICAN INDIAN OR ALASKAN NATIVE	ASIAN OR PACIFIC	UNKNOWN
Curfew/Loitering/Vagrancy	72	28	0	0	0
Disorderly Conduct	5,837	1,480	3	21	23
Driving Under the Influence	21,344	1,973	19	95	18
Drunkenness	20,288	1,970	36	88	36
Family Offenses (Non-Violent)	4,184	889	1	10	3
Liquor Law Violations	1,720	112	2	24	17
Peeping Tom	27	4	0	0	0
Runaway	132	63	0	2	4
Trespass of Real Property	4,538	880	6	20	12
All Other Offenses	132,152	21,416	91	342	269
TOTAL GROUP-B ARRESTS	190,294	28,815	158	602	382
TOTAL ARRESTS	338,071	55,718	225	940	741

		AD	AIR			AL	LEN			ANDE	RSON	I
GROUP-A	ADULT	JUV	UNK	TOTAL	ADULT	JUV	UNK	TOTAL	ADULT	JUV	UNK	TOTAL
Animal Cruelty	0	0	0	0	3	0	0	3	2	0	0	2
Arson	0	0	0	0	1	0	0	1	0	0	0	0
Assault Offenses	100	2	0	102	244	6	0	250	129	27	0	156
Bribery	0	0	0	0	0	0	0	0	0	0	0	0
Burglary/Breaking and Entering	5	0	0	5	24	0	0	24	16	2	1	19
Counterfeiting/Forgery	1	0	0	1	16	0	0	16	10	0	0	10
Destruction/Damage/Vandalism Of	12	0	0	10	22	~	0	24	16	2	0	10
Property	13	0	0	13	22	2	0	24	16	3	0	19
Drug/Narcotic Offenses	302	3	0	305	264	6	0	270	452	12	0	464
Extortion/Blackmail	0	0	0	0	0	0	0	0	0	0	0	0
Fraud Offenses	4	0	0	4	4	0	0	4	14	0	0	14
Gambling Offenses	0	0	0	0	0	0	0	0	0	0	0	0
Homicide Offenses	0	0	0	0	6	0	0	6	6	0	0	6
Human Trafficking	1	0	0	1	0	0	0	0	1	0	0	1
Kidnapping/Abduction	1	0	0	1	8	0	0	8	4	1	0	5
Larceny/Theft Offenses	144	2	1	147	53	1	0	54	146	5	0	151
Motor Vehicle Theft	8	0	0	8	10	1	0	11	3	1	0	4
Pornography/Obscene Material	0	0	0	0	0	0	0	0	23	0	0	23
Prostitution Offenses	4	0	1	5	0	0	0	0	0	0	0	0
Robbery	0	0	0	0	1	0	0	1	9	6	0	15
Sex Offenses, Forcible	3	0	0	3	7	0	0	7	2	0	0	2
Sex Offenses, Nonforcible	0	0	0	0	0	0	0	0	2	0	0	2
Stolen Property Offenses		-	0								0	
(Receiving, etc.)	9	0	0	9	37	0	0	37	10	0	0	10
Weapon Law Violations	24	0	0	24	19	1	0	20	11	7	0	18
TOTAL GROUP-A ARRESTS	619	7	2	628	719	17	0	736	856	64	1	921
GROUP-B												
Curfew/Loitering/Vagrancy	0	0	0	0	0	0	0	0	0	0	0	0
Disorderly Conduct	26	1	0	27	37	1	0	38	42	7	0	49
Driving Under the Influence	129	0	0	129	116	2	0	118	148	3	0	151
Drunkenness	110	2	0	112	63	0	0	63	67	5	0	72
Family Offenses (Non-Violent)	10	0	0	10	34	0	0	34	30	0	0	30
Liquor Law Violations	10	2	0	10	0	0	0	0	2	1	0	3
Peeping Tom	0	0	0	0	0	0	0	0	0	0	0	0
Runaway	0	0	0	0	0	0	0	0	0	0	0	0
Trespass of Real Property	25	0	0	25	24	0	0	24	15	0	0	15
All Other Offenses	777	15	32	824	843	13	1	857	637	20	1	658
TOTAL GROUP-B ARRESTS	1,087	<b>20</b>	32 32	1,139	1,117	15 16	1	1,134	941	36	1	978
101AL GROUP-D AKKEDIS	1,007	20	34	1,139	1,117	10	I	1,134	741	- 30	1	910
TOTAL ARRESTS	1,706	27	34	1,767	1,836	33	1	1,870	1,797	100	2	1,899

CROUP A		BAL	LARD			BAF	REN			BA	TH	
GROUP-A	ADULT	JUV	UNK	TOTAL	ADULT	JUV	UNK	TOTAL	ADULT	JUV	UNK	TOTAL
Animal Cruelty	0	0	0	0	2	0	0	2	0	0	0	0
Arson	1	0	0	1	4	0	0	4	0	0	0	0
Assault Offenses	52	3	0	55	499	20	1	520	51	6	0	57
Bribery	0	0	0	0	0	0	0	0	0	0	0	0
Burglary/Breaking and Entering	7	0	0	7	49	1	0	50	1	0	0	1
Counterfeiting/Forgery	1	0	0	1	23	1	0	24	26	0	0	26
Destruction/Damage/Vandalism Of	7	0	0	7	51	4	0	==	(	0	0	(
Property	7	0	0	7	51	4	0	55	6	0	0	6
Drug/Narcotic Offenses	75	2	0	77	1,180	10	2	1,192	111	6	0	117
Extortion/Blackmail	0	0	0	0	1	0	0	1	0	0	0	0
Fraud Offenses	0	0	0	0	69	0	0	69	3	0	0	3
Gambling Offenses	0	0	0	0	0	0	0	0	0	0	0	0
Homicide Offenses	3	0	0	3	13	0	0	13	2	0	0	2
Human Trafficking	0	0	0	0	0	0	0	0	0	0	0	0
Kidnapping/Abduction	5	0	0	5	2	0	0	2	1	0	0	1
Larceny/Theft Offenses	43	2	0	45	505	6	0	511	31	1	0	32
Motor Vehicle Theft	3	1	0	4	17	1	0	18	2	0	0	2
Pornography/Obscene Material	0	0	0	0	111	0	0	111	0	1	0	1
Prostitution Offenses	0	0	0	0	0	0	0	0	0	0	0	0
Robbery	2	0	0	2	7	3	0	10	1	0	0	1
Sex Offenses, Forcible	1	0	0	1	14	0	0	14	2	0	0	2
Sex Offenses, Nonforcible	0	0	0	0	4	0	0	4	1	0	0	1
Stolen Property Offenses		1	0	-		0	0			0	0	
(Receiving, etc.)	2	1	0	3	47	0	0	47	3	0	0	3
Weapon Law Violations	19	0	0	19	63	0	0	63	7	2	0	9
TOTAL GROUP-A ARRESTS	221	9	0	230	2,661	46	3	2,710	248	16	0	264
GROUP-B												
Curfew/Loitering/Vagrancy	0	0	0	0	0	0	0	0	0	0	0	0
Disorderly Conduct	4	0	0	4	93	1	0	94	6	1	0	7
Driving Under the Influence	21	0	0	21	274	4	0	278	43	0	1	44
Drunkenness	13	1	0	14	294	0	2	276 296	46	1	0	47
Family Offenses (Non-Violent)	2	0	0	2	62	0	0	62	40	0	0	4/
Liquor Law Violations	8	0	0	8	9	1	0	10	2	1	0	3
	0	-	0	0	0	0	0	0	0	0		0
Peeping Tom		0									0	
Runaway	0	0	0	0	0	0	0	0	0	1	0	1
Trespass of Real Property	6	1	0	7	46	0	0	46	7	0	0	7
All Other Offenses	191	4	0	195	1,912	31	5	1,948	325	2	0	327
TOTAL GROUP-B ARRESTS	245	6	0	251	2,690	37	7	2,734	433	6	1	440
	r –											
TOTAL ARRESTS	466	15	0	481	5,351	83	10	5,444	681	22	1	704

CDOUD A		BE	LL			BO	ONE			BOU	RBON	
GROUP-A	ADULT	JUV	UNK	TOTAL	ADULT	JUV	UNK	TOTAL	ADULT	JUV	UNK	TOTAL
Animal Cruelty	5	1	0	6	2	0	0	2	1	0	0	1
Arson	1	0	0	1	2	0	0	2	0	0	0	0
Assault Offenses	294	32	0	326	379	98	4	481	205	13	0	218
Bribery	0	0	0	0	0	0	0	0	5	1	0	6
Burglary/Breaking and Entering	22	4	0	26	93	17	0	110	21	0	0	21
Counterfeiting/Forgery	39	1	0	40	297	2	0	299	54	0	0	54
Destruction/Damage/Vandalism Of	39	1	0	40	00	25	0	124	41	2	1	45
Property				40	99	35	0	134	41	3	1	45
Drug/Narcotic Offenses	1,324	13	2	1,339	1,702	109	3	1,814	413	17	0	430
Extortion/Blackmail	0	0	0	0	0	0	0	0	0	0	0	0
Fraud Offenses	41	1	2	44	169	0	0	169	22	1	0	23
Gambling Offenses	0	0	0	0	0	0	0	0	0	0	0	0
Homicide Offenses	1	0	0	1	3	0	0	3	0	0	0	0
Human Trafficking	0	0	0	0	2	0	0	2	0	0	0	0
Kidnapping/Abduction	5	0	0	5	7	0	0	7	1	0	0	1
Larceny/Theft Offenses	622	34	2	658	873	55	4	932	134	3	1	138
Motor Vehicle Theft	4	0	0	4	13	11	0	24	12	3	0	15
Pornography/Obscene Material	12	1	0	13	31	0	0	31	0	0	0	0
Prostitution Offenses	2	0	0	2	8	0	0	8	0	0	0	0
Robbery	12	0	0	12	23	12	0	35	8	0	0	8
Sex Offenses, Forcible	4	1	0	5	32	3	0	35	4	0	0	4
Sex Offenses, Nonforcible	0	0	0	0	4	0	0	4	1	0	0	1
Stolen Property Offenses	19	0	0			-	-	-		-	-	
(Receiving, etc.)		-	•	19	118	18	0	136	31	12	0	43
Weapon Law Violations	53	3	0	56	50	8	0	58	10	0	0	10
TOTAL GROUP-A ARRESTS	2,499	92	6	2,597	3,907	368	11	4,286	963	53	2	1,018
GROUP-B												
Curfew/Loitering/Vagrancy	0	0	0	0	0	0	0	0	0	0	0	0
Disorderly Conduct	110	12	1	123	130	96	2	228	66	23	0	89
Driving Under the Influence	378	1	2	381	642	7	0	649	178	1	0	179
Drunkenness	236	4	0	240	665	26	0	691	176	1	0	177
Family Offenses (Non-Violent)	230	0	0	240	201	0	0	201	59	0	0	59
Liquor Law Violations	21	0	1	3	37	16	0	53	1	0	0	1
Peeping Tom	0	0	0	0	1	0	0	1	0	0	0	0
Runaway	0	2	0	2	1	3	0	4	0	0	0	0
Trespass of Real Property	142	5	0	<u> </u>	50	8	0	58	36	1	0	37
All Other Offenses	3,144	23	6	3,173	3,881	0 109	8	3,998	792	33	0	825
		23 47	0 10	,		<b>265</b>				55 59	0	
TOTAL GROUP-B ARRESTS	4,033	4/	10	4,090	5,608	205	10	5,883	1,308	39	U	1,367
TOTAL ARRESTS	6,532	139	16	6,687	9,515	633	21	10,169	2,271	112	2	2,385

CROUP A		BC	YD			BO	YLE			BRA	CKEN	
GROUP-A	ADULT	JUV	UNK	TOTAL	ADULT	JUV	UNK	TOTAL	ADULT	JUV	UNK	TOTAL
Animal Cruelty	2	0	0	2	0	0	0	0	0	0	0	0
Arson	1	0	0	1	0	0	0	0	0	0	0	0
Assault Offenses	198	1	1	200	274	5	0	279	36	8	0	44
Bribery	4	0	0	4	0	0	0	0	0	0	0	0
Burglary/Breaking and Entering	33	0	0	33	57	3	0	60	3	0	0	3
Counterfeiting/Forgery	13	0	0	13	24	0	0	24	1	0	0	1
Destruction/Damage/Vandalism Of	10	0	0	10	22	1	0	24	4	0	0	4
Property	18	0	0	18	33	1	0	34	4	0	0	4
Drug/Narcotic Offenses	552	9	2	563	874	6	0	880	29	4	0	33
Extortion/Blackmail	0	0	0	0	0	0	0	0	0	0	0	0
Fraud Offenses	21	0	0	21	54	0	0	54	2	0	0	2
Gambling Offenses	0	0	0	0	0	0	0	0	0	0	0	0
Homicide Offenses	9	0	0	9	1	1	0	2	0	0	0	0
Human Trafficking	1	0	0	1	0	0	0	0	0	0	0	0
Kidnapping/Abduction	10	0	0	10	32	0	0	32	1	0	0	1
Larceny/Theft Offenses	437	18	0	455	213	9	0	222	29	0	0	29
Motor Vehicle Theft	6	0	0	6	7	1	0	8	1	0	0	1
Pornography/Obscene Material	9	0	0	9	12	0	0	12	0	0	0	0
Prostitution Offenses	2	0	0	2	3	0	0	3	0	0	0	0
Robbery	12	0	0	12	27	0	0	27	2	0	0	2
Sex Offenses, Forcible	16	0	0	16	24	0	0	24	0	0	0	0
Sex Offenses, Nonforcible	3	0	0	3	8	0	0	8	1	0	0	1
Stolen Property Offenses		-	0					10			0	
(Receiving, etc.)	39	3	0	42	47	0	1	48	1	0	0	1
Weapon Law Violations	14	4	0	18	40	2	0	42	2	0	0	2
TOTAL GROUP-A ARRESTS	1,400	35	3	1,438	1,730	28	1	1,759	112	12	0	124
GROUP-B	•					•				•		
	0	0	0	0	0	0	0	0	0	0	0	0
Curfew/Loitering/Vagrancy	0	0	0	0	0	0	0	0	0	0	0	0
Disorderly Conduct	28	1	0	29	61	5	0	66	1	0	0	1
Driving Under the Influence	297	0	0	297	146	0	0	146	26	0	0	26
Drunkenness	340	3	0	343	221	2	0	223	9	0	0	9
Family Offenses (Non-Violent)	39	0	0	39	61	1	0	62	58	0	0	58
Liquor Law Violations	11	1	0	12	9	2	0	11	3	0	0	3
Peeping Tom	0	0	0	0	0	0	0	0	0	0	0	0
Runaway	0	1	0	1	0	0	0	0	0	0	0	0
Trespass of Real Property	34	0	0	34	35	1	0	36	4	0	0	4
All Other Offenses	1,879	22	4	1,905	1,616	2	2	1,620	114	0	0	114
TOTAL GROUP-B ARRESTS	2,628	28	4	2,660	2,149	13	2	2,164	215	0	0	215
				_								
TOTAL ARRESTS	4,028	63	7	4,098	3,879	41	3	3,923	327	12	0	339

		BREA	THIT	[	BI	RECK	INRID	GE		BUL	LITT	
GROUP-A	ADULT	JUV	UNK	TOTAL	ADULT	JUV	UNK	TOTAL	ADULT	JUV	UNK	TOTAL
Animal Cruelty	0	0	0	0	0	0	0	0	2	0	0	2
Arson	0	0	0	0	0	0	0	0	2	0	0	2
Assault Offenses	77	749	2	828	104	1	0	105	374	44	1	419
Bribery	1	0	0	1	1	0	0	1	1	0	0	1
Burglary/Breaking and Entering	8	2	0	10	8	2	0	10	38	16	0	54
Counterfeiting/Forgery	3	0	0	3	5	0	0	5	26	0	0	26
Destruction/Damage/Vandalism Of	17	0	0	15	24		0	24	70	10	0	07
Property	17	0	0	17	24	2	0	26	73	12	0	85
Drug/Narcotic Offenses	419	3	2	424	128	1	0	129	1,229	46	0	1,275
Extortion/Blackmail	0	0	0	0	0	0	0	0	0	0	0	0
Fraud Offenses	6	1	0	7	19	0	0	19	48	0	0	48
Gambling Offenses	0	0	0	0	1	0	0	1	0	0	0	0
Homicide Offenses	6	1	0	7	1	0	0	1	5	0	0	5
Human Trafficking	0	0	0	0	0	0	0	0	0	0	0	0
Kidnapping/Abduction	0	1	0	1	3	0	0	3	15	0	0	15
Larceny/Theft Offenses	88	0	0	88	103	5	1	109	535	9	9	553
Motor Vehicle Theft	3	0	0	3	5	0	0	5	16	2	0	18
Pornography/Obscene Material	0	1	0	1	0	0	0	0	107	0	0	107
Prostitution Offenses	0	0	0	0	0	0	0	0	0	0	0	0
Robbery	0	0	0	0	0	0	0	0	9	3	0	12
Sex Offenses, Forcible	13	1	0	14	2	0	0	2	17	0	0	17
Sex Offenses, Nonforcible	2	0	0	2	2	2	0	4	3	0	0	3
Stolen Property Offenses	18	0	0	10	7		1	0	105	2	0	107
(Receiving, etc.)	18	0	0	18	/	1	1	9	105	2	0	107
Weapon Law Violations	10	1	0	11	15	0	0	15	62	2	0	64
TOTAL GROUP-A ARRESTS	671	760	4	1,435	428	14	2	444	2,667	136	10	2,813
GROUP-B												
Curfew/Loitering/Vagrancy	0	0	0	0	0	0	0	0	4	0	0	4
Disorderly Conduct	13	1	0	14	22	1	0	23	47	7	0	54
Driving Under the Influence	106	0	1	107	43	0	0	43	242	2	0	244
Drunkenness	127	5	0	132	45	0	0	45	174	3	0	177
Family Offenses (Non-Violent)	127	0	0	132	43	0	0	43	58	0	0	58
Liquor Law Violations	0	0	0	0	0	0	0	-45 0	4	0	0	4
Peeping Tom	0	0	0	0	0	0	0	0	0	0	0	0
Runaway	2	1	0	3	0	0	0	0	0	0	0	0
Trespass of Real Property	14	0	0		12	1	0	13	45	4	1	50
All Other Offenses	631	29	2	662	423	1	2	426	1,405	4 34	1	1,440
												,
TOTAL GROUP-B ARRESTS	907	36	3	946	588	3	2	593	1,979	50	2	2,031
TOTAL ARRESTS	1,578	796	7	2,381	1,016	17	4	1,037	4,646	186	12	4,844

		BUT	LER			CALD	WELI			CALL	OWAY	7
GROUP-A	ADULT	JUV	UNK	TOTAL	ADULT	JUV	UNK	TOTAL	ADULT	JUV	UNK	TOTAL
Animal Cruelty	0	0	0	0	8	0	0	8	25	0	0	25
Arson	7	0	0	7	2	0	0	2	4	0	0	4
Assault Offenses	84	1	2	87	138	6	0	144	248	6	0	254
Bribery	1	0	0	1	0	0	0	0	1	0	0	1
Burglary/Breaking and Entering	5	7	0	12	22	4	0	26	26	0	0	26
Counterfeiting/Forgery	33	0	0	33	19	0	0	19	54	0	0	54
Destruction/Damage/Vandalism Of	10	0	0	10	14	1	0	15	50	0	0	50
Property	12	0	0	12	14	1	0	15	50	0	0	50
Drug/Narcotic Offenses	316	3	0	319	329	3	0	332	661	2	0	663
Extortion/Blackmail	0	0	0	0	0	0	0	0	0	0	0	0
Fraud Offenses	5	0	0	5	5	0	0	5	41	0	0	41
Gambling Offenses	0	0	0	0	0	0	0	0	0	0	0	0
Homicide Offenses	17	0	0	17	2	0	0	2	14	1	0	15
Human Trafficking	0	0	0	0	0	0	0	0	0	0	0	0
Kidnapping/Abduction	3	0	0	3	2	0	0	2	10	0	0	10
Larceny/Theft Offenses	87	2	0	89	166	3	1	170	300	10	1	311
Motor Vehicle Theft	5	1	0	6	5	2	0	7	8	3	0	11
Pornography/Obscene Material	4	0	0	4	0	0	0	0	22	0	0	22
Prostitution Offenses	0	0	0	0	0	0	0	0	0	0	0	0
Robbery	0	0	0	0	1	0	0	1	9	0	0	9
Sex Offenses, Forcible	3	0	0	3	2	1	0	3	13	1	0	14
Sex Offenses, Nonforcible	0	0	0	0	2	1	0	3	5	0	0	5
Stolen Property Offenses	22	-	0	20	24	0	0	•	<b>51</b>	0	0	
(Receiving, etc.)	32	7	0	39	24	0	0	24	51	0	0	51
Weapon Law Violations	32	0	0	32	27	1	0	28	112	1	0	113
TOTAL GROUP-A ARRESTS	646	21	2	669	768	22	1	791	1,654	24	1	1,679
GROUP-B												
Curfew/Loitering/Vagrancy	0	0	0	0	0	0	0	0	0	0	0	0
Disorderly Conduct	27	0	0	27	28	3	0	31	29	1	0	30
Driving Under the Influence	72	1	0	73	64	1	0	65	229	3	0	232
Drunkenness	46	0	0	46	47	0	0	47	131	0	0	131
Family Offenses (Non-Violent)	21	0	0	21	12	0	0	12	44	0	0	44
Liquor Law Violations	0	0	0	0	2	0	0	2	19	0	0	19
		-										
Peeping Tom	0	0	0	0	0	0	0	0	0	0	0	0
Runaway	0	1	0	1	0	0	0	0	0	0	0	0
Trespass of Real Property	10	0	0	10	18	1	0	19	21	1	0	22
All Other Offenses	292	2	0	294	451	3	3	457	754	10	0	764
TOTAL GROUP-B ARRESTS	468	4	0	472	622	8	3	633	1,227	15	0	1,242
TOTAL ARRESTS	1,114	25	2	1,141	1,390	30	4	1,424	2,881	39	1	2,921
IOTAL ARRED IS	1,114	23	4	1,141	1,390	30	+	1,424	2,001	39	1	2,921

		1		CAR	LISLE		CARROLL					
GROUP-A	ADULT	JUV	UNK	TOTAL	ADULT	JUV	UNK	TOTAL	ADULT	JUV	UNK	TOTAL
Animal Cruelty	7	0	0	7	0	0	0	0	0	0	0	0
Arson	0	3	0	3	0	0	0	0	0	0	0	0
Assault Offenses	313	58	2	373	40	1	0	41	96	7	0	103
Bribery	3	0	0	3	0	0	0	0	0	0	0	0
Burglary/Breaking and Entering	48	13	0	61	9	8	0	17	12	2	0	14
Counterfeiting/Forgery	130	1	0	131	6	0	0	6	11	0	0	11
Destruction/Damage/Vandalism Of	45	25	0	70	4	2	0	-	24	_	0	26
Property	45	25	0	70	4	3	0	7	24	2	0	26
Drug/Narcotic Offenses	2,553	67	2	2,622	53	0	0	53	543	9	0	552
Extortion/Blackmail	0	0	0	0	0	0	0	0	0	0	0	0
Fraud Offenses	41	0	0	41	0	0	0	0	2	0	0	2
Gambling Offenses	1	0	0	1	0	0	0	0	0	0	0	0
Homicide Offenses	1	0	0	1	0	0	0	0	0	0	0	0
Human Trafficking	0	0	0	0	0	0	0	0	0	0	0	0
Kidnapping/Abduction	3	1	0	4	0	0	0	0	1	0	0	1
Larceny/Theft Offenses	445	34	1	480	23	1	0	24	73	6	0	79
Motor Vehicle Theft	12	2	0	14	1	0	0	1	7	1	0	8
Pornography/Obscene Material	0	0	0	0	0	0	0	0	3	0	0	3
Prostitution Offenses	1	0	0	1	0	0	0	0	0	0	0	0
Robbery	20	13	0	33	1	0	0	1	3	0	0	3
Sex Offenses, Forcible	11	13	1	25	1	0	0	1	8	1	1	10
Sex Offenses, Nonforcible	1	0	0	1	0	0	0	0	1	0	0	1
Stolen Property Offenses	0.4	11	1	100	1	0	0		10	1	0	
(Receiving, etc.)	94	11	1	106	1	0	0	1	10	1	0	11
Weapon Law Violations	53	10	0	63	3	0	0	3	12	0	0	12
TOTAL GROUP-A ARRESTS	3,782	251	7	4,040	142	13	0	155	806	29	1	836
GROUP-B												
Curfew/Loitering/Vagrancy	10	2	0	12	0	0	0	0	0	0	0	0
Disorderly Conduct	319	32	0	351	5	0	0	5	23	0	0	23
Driving Under the Influence	478	1	0	479	17	0	1	18	159	0	0	159
Drunkenness	983	17	1	1,001	7	0	0	7	81	1	0	82
Family Offenses (Non-Violent)	36	0	0	36	5	0	0	5	13	0	0	13
Liquor Law Violations	60	8	0	68	0	0	0	0	2	2	0	4
Peeping Tom	0	0	0	0	0	0	0	0	0	0	0	0
	3	11	0	14		0	0		0	0	0	0
Runaway					1	3		1			-	
Trespass of Real Property	118	44	1	163	4		0	7	10	0	0	10
All Other Offenses	4,050	62	11	4,123	109	3	0	112	869	7	2	878
TOTAL GROUP-B ARRESTS	6,057	177	13	6,247	148	6	1	155	1,157	10	2	1,169
TOTAL ADDRETS	0.020	120	20	10.007	200	10	1	210	1.0(2	20	2	2.005
TOTAL ARRESTS	9,839	428	20	10,287	290	19	1	310	1,963	39	3	2,005

CROUP A				CA	SEY		CHRISTIAN					
GROUP-A	ADULT	JUV	UNK	TOTAL	ADULT	JUV	UNK	TOTAL	ADULT	JUV	UNK	TOTAL
Animal Cruelty	0	0	0	0	2	0	0	2	60	0	0	60
Arson	1	0	0	1	1	0	0	1	2	1	0	3
Assault Offenses	101	5	0	106	109	2	0	111	627	70	0	697
Bribery	1	0	0	1	0	0	0	0	5	0	0	5
Burglary/Breaking and Entering	13	0	0	13	38	4	0	42	101	8	0	109
Counterfeiting/Forgery	5	0	0	5	20	0	0	20	176	0	0	176
Destruction/Damage/Vandalism Of	9	1	0	10	52	0	0	52	85	22	0	107
Property		1	0		_	Ť	Ť			22	0	107
Drug/Narcotic Offenses	159	10	0	169	358	4	0	362	1,192	33	0	1,225
Extortion/Blackmail	0	0	0	0	0	0	0	0	1	0	0	1
Fraud Offenses	6	0	0	6	5	0	0	5	406	0	0	406
Gambling Offenses	0	0	0	0	0	0	0	0	4	0	0	4
Homicide Offenses	1	0	0	1	1	0	0	1	7	0	0	7
Human Trafficking	0	0	0	0	0	0	0	0	6	0	0	6
Kidnapping/Abduction	4	0	0	4	2	0	0	2	38	0	0	38
Larceny/Theft Offenses	150	5	0	155	155	1	14	170	601	34	0	635
Motor Vehicle Theft	3	0	0	3	11	1	0	12	25	5	0	30
Pornography/Obscene Material	1	0	0	1	0	0	0	0	15	7	0	22
Prostitution Offenses	0	0	0	0	0	0	0	0	8	0	0	8
Robbery	6	0	0	6	1	0	0	1	45	9	0	54
Sex Offenses, Forcible	6	5	0	11	0	0	0	0	28	3	0	31
Sex Offenses, Nonforcible	0	0	0	0	0	0	0	0	6	1	0	7
Stolen Property Offenses	-	-	-		-	-	-				-	
(Receiving, etc.)	11	1	0	12	26	0	0	26	79	4	0	83
Weapon Law Violations	6	0	0	6	24	0	0	24	99	8	0	107
TOTAL GROUP-A ARRESTS	483	27	0	510	805	12	14	831	3,616	205	0	3,821
GROUP-B												
Curfew/Loitering/Vagrancy	0	0	0	0	0	0	0	0	1	0	0	1
Disorderly Conduct	12	0	0	12	17	1	0	18	108	50	0	158
Driving Under the Influence	183	3	0	186	104	0	0	10	337	2	0	339
Drunkenness	70	3	0	73	82	1	0	83	310	11	0	321
Family Offenses (Non-Violent)	11	0	0	11	13	0	0	13	115	0	0	115
Liquor Law Violations	5	0	0	5	0	2	0	2	16	0	0	115
Peeping Tom	0	0	0	0	0	0	0	0	4	0	0	4
	0	0	0		0	0	0		0	0	0	
Runaway	9	0	-	0 9		2		0 21		3	-	0
Trespass of Real Property			0		19		0		75	-	0	78
All Other Offenses	709	2	0	711	475	0	4	479	3,611	61	7	3,679
TOTAL GROUP-B ARRESTS	999	8	0	1,007	710	6	4	720	4,577	127	7	4,711
TOTAL ARRESTS	1,482	35	0	1,517	1,515	18	18	1,551	8,193	332	7	8,532

CROUP 4				CL	AY		CLINTON					
GROUP-A	ADULT	JUV	UNK	TOTAL	ADULT	JUV	UNK	TOTAL	ADULT	JUV	UNK	TOTAL
Animal Cruelty	2	0	0	2	0	0	0	0	2	0	0	2
Arson	1	0	0	1	4	0	0	4	2	0	0	2
Assault Offenses	205	6	0	211	222	34	0	256	117	1	0	118
Bribery	1	0	0	1	2	0	0	2	0	0	0	0
Burglary/Breaking and Entering	47	7	0	54	47	0	0	47	11	3	0	14
Counterfeiting/Forgery	56	0	0	56	27	0	0	27	10	0	0	10
Destruction/Damage/Vandalism Of	22	0	1	34	16	7	0	53	17	2	0	20
Property	33	0	1		46	,	0	53	17	3	0	20
Drug/Narcotic Offenses	554	1	0	555	316	5	0	321	192	2	0	194
Extortion/Blackmail	0	0	0	0	0	0	0	0	0	0	0	0
Fraud Offenses	45	0	0	45	24	0	0	24	11	0	0	11
Gambling Offenses	0	0	0	0	0	0	0	0	0	0	0	0
Homicide Offenses	5	0	0	5	11	0	0	11	5	0	0	5
Human Trafficking	0	0	0	0	0	0	0	0	0	0	0	0
Kidnapping/Abduction	11	0	0	11	8	0	0	8	0	0	0	0
Larceny/Theft Offenses	568	5	0	573	272	1	1	274	113	0	3	116
Motor Vehicle Theft	9	0	0	9	15	0	1	16	12	3	0	15
Pornography/Obscene Material	2	3	0	5	3	1	0	4	0	0	0	0
Prostitution Offenses	1	0	0	1	0	0	0	0	0	0	0	0
Robbery	13	2	0	15	2	0	0	2	2	0	0	2
Sex Offenses, Forcible	35	1	0	36	15	0	0	15	1	0	0	1
Sex Offenses, Nonforcible	5	0	0	5	2	0	0	2	1	0	0	1
Stolen Property Offenses (Receiving, etc.)	66	11	0	77	34	0	0	34	16	0	0	16
Weapon Law Violations	24	1	0	25	44	0	0	44	21	0	0	21
TOTAL GROUP-A ARRESTS	1,683	37	1	1,721	1,094	48	2	1,144	533	12	3	548
	,			,	,			,			_	
GROUP-B												
Curfew/Loitering/Vagrancy	0	0	0	0	0	0	0	0	0	0	0	0
Disorderly Conduct	58	4	0	62	88	5	0	93	15	0	0	15
Driving Under the Influence	187	0	0	187	211	0	0	211	63	0	0	63
Drunkenness	435	1	0	436	340	5	0	345	27	1	0	28
Family Offenses (Non-Violent)	42	0	0	42	39	0	0	39	27	0	0	27
Liquor Law Violations	7	0	0	7	1	5	0	6	0	1	0	1
Peeping Tom	0	0	0	0	0	0	0	0	0	0	0	0
Runaway	1	1	0	2	0	0	0	0	0	0	0	0
Trespass of Real Property	84	1	0	85	47	0	0	47	24	0	0	24
All Other Offenses	1,273	7	1	1,281	1,138	6	2	1,146	575	0	1	576
TOTAL GROUP-B ARRESTS	2,087	14	1	2,102	1,150	21	2	1,140	731	2	1	734
1 OTHE OROOT-D ARRESTS	<i>,</i> 007	14		2,102	1,007	<u> </u>	-	1,007	/51		-	104
TOTAL ARRESTS	3,770	51	2	3,823	2,958	69	4	3,031	1,264	14	4	1,282

CROUP A	(	CRITT	ENDE	N	C	UMBI	ERLAN	ND.		DAV	IESS	
GROUP-A	ADULT	JUV	UNK	TOTAL	ADULT	JUV	UNK	TOTAL	ADULT	JUV	UNK	TOTAL
Animal Cruelty	4	0	0	4	0	0	0	0	5	0	0	5
Arson	0	0	0	0	0	0	0	0	3	4	0	7
Assault Offenses	63	0	0	63	71	4	0	75	716	238	0	954
Bribery	0	0	0	0	0	0	0	0	6	2	0	8
Burglary/Breaking and Entering	4	0	0	4	9	0	0	9	223	34	0	257
Counterfeiting/Forgery	2	0	0	2	0	0	0	0	99	1	0	100
Destruction/Damage/Vandalism Of	10	0	0	10	10		0	- 21	117		-	011
Property	13	0	0	13	18	3	0	21	117	92	2	211
Drug/Narcotic Offenses	156	2	0	158	164	0	0	164	2,606	121	1	2,728
Extortion/Blackmail	0	0	0	0	0	0	0	0	0	0	0	0
Fraud Offenses	6	0	0	6	14	0	0	14	125	0	0	125
Gambling Offenses	0	0	0	0	0	0	0	0	0	0	0	0
Homicide Offenses	0	0	0	0	1	0	0	1	3	0	0	3
Human Trafficking	0	0	0	0	0	0	0	0	0	0	0	0
Kidnapping/Abduction	1	0	0	1	2	0	0	2	15	1	0	16
Larceny/Theft Offenses	119	0	3	122	28	0	0	28	1,403	136	10	1,549
Motor Vehicle Theft	3	0	0	3	3	0	0	3	60	30	0	90
Pornography/Obscene Material	6	0	0	6	0	0	0	0	60	2	0	62
Prostitution Offenses	0	0	0	0	2	0	0	2	2	0	0	2
Robbery	0	0	0	0	0	0	0	0	41	18	0	59
Sex Offenses, Forcible	5	0	0	5	1	0	0	1	42	16	0	58
Sex Offenses, Nonforcible	0	0	0	0	0	0	0	0	4	0	0	4
Stolen Property Offenses	-	-	-	-	-	-	-			-	-	-
(Receiving, etc.)	1	0	0	1	16	2	0	18	164	64	0	228
Weapon Law Violations	4	0	0	4	14	0	0	14	133	19	0	152
TOTAL GROUP-A ARRESTS	387	2	3	392	343	9	0	352	5,827	778	13	6,618
GROUP-B	-			0				0			0	0
Curfew/Loitering/Vagrancy	0	0	0	0	0	0	0	0	0	0	0	0
Disorderly Conduct	5	0	0	5	10	0	0	10	171	182	1	354
Driving Under the Influence	41	0	0	41	53	0	0	53	591	4	0	595
Drunkenness	10	0	0	10	14	1	0	15	396	31	0	427
Family Offenses (Non-Violent)	21	0	1	22	9	0	0	9	128	1	0	129
Liquor Law Violations	3	0	0	3	0	1	0	1	38	9	0	47
Peeping Tom	0	0	0	0	0	0	0	0	0	0	0	0
Runaway	0	0	0	0	0	0	0	0	6	23	0	29
Trespass of Real Property	3	0	0	3	14	1	0	15	228	32	1	261
All Other Offenses	403	1	1	405	205	8	1	214	5,615	205	6	5,826
TOTAL GROUP-B ARRESTS	486	1	2	489	305	11	1	317	7,173	487	8	7,668
TOTAL ARRESTS	873	3	5	881	648	20	1	669	13,000	1,265	21	14,286

		EDM(	ONSON	1		ELL	IOTT			EST	TILL	
GROUP-A	ADULT	JUV	UNK	TOTAL	ADULT	JUV	UNK	TOTAL	ADULT	JUV	UNK	TOTAL
Animal Cruelty	2	0	0	2	30	0	0	30	3	2	0	5
Arson	5	0	0	5	1	0	0	1	0	0	0	0
Assault Offenses	74	0	0	74	34	1	0	35	163	4	0	167
Bribery	2	0	0	2	0	0	0	0	0	0	0	0
Burglary/Breaking and Entering	14	0	0	14	5	0	0	5	18	0	0	18
Counterfeiting/Forgery	0	0	0	0	0	0	0	0	1	0	0	1
Destruction/Damage/Vandalism Of	0	0	0	0	2	0	0	2	15	2	0	10
Property	9	0	0	9	3	0	0	3	15	3	0	18
Drug/Narcotic Offenses	178	3	0	181	105	0	0	105	340	4	0	344
Extortion/Blackmail	0	0	0	0	0	0	0	0	0	0	0	0
Fraud Offenses	6	0	0	6	2	0	0	2	5	0	0	5
Gambling Offenses	0	0	0	0	0	0	0	0	0	0	0	0
Homicide Offenses	1	0	0	1	1	0	0	1	0	0	0	0
Human Trafficking	0	0	0	0	0	0	0	0	0	0	0	0
Kidnapping/Abduction	2	0	0	2	0	0	0	0	4	0	0	4
Larceny/Theft Offenses	42	0	0	42	9	0	0	9	38	0	0	38
Motor Vehicle Theft	0	0	0	0	1	0	0	1	4	0	0	4
Pornography/Obscene Material	0	0	0	0	0	0	0	0	0	0	0	0
Prostitution Offenses	0	0	0	0	0	0	0	0	2	0	0	2
Robbery	1	0	0	1	1	0	0	1	0	0	0	0
Sex Offenses, Forcible	10	0	0	10	0	0	0	0	0	4	0	4
Sex Offenses, Nonforcible	0	0	0	0	1	0	0	1	0	0	0	0
Stolen Property Offenses		-	-			-			-		-	-
(Receiving, etc.)	3	0	0	3	0	0	0	0	20	1	0	21
Weapon Law Violations	18	0	0	18	4	0	0	4	15	0	0	15
TOTAL GROUP-A ARRESTS	367	3	0	370	197	1	0	198	628	18	0	646
GROUP-B					-							
Curfew/Loitering/Vagrancy	0	0	0	0	0	0	0	0	0	0	0	0
Disorderly Conduct	3	0	0	3	5	0	0	5	35	0	0	35
Driving Under the Influence	43	0	0	43	31	0	0	31	59	1	0	60
Drunkenness	20	0	0	20	17	0	0	17	100	0	0	100
Family Offenses (Non-Violent)	8	0	0	8	3	0	0	3	3	0	0	3
Liquor Law Violations	2	0	0	2	0	0	0	0	2	0	0	2
Peeping Tom	0	0	0	0	0	0	0	0	0	0	0	0
Runaway	0	0	0	0	0	0	0	0	0	0	0	0
Trespass of Real Property	3	0	0	3	2	0	0	2	13	3	0	16
All Other Offenses	243	0	1	244	172	0	0	172	683	0	1	684
		-				-						
TOTAL GROUP-B ARRESTS	322	0	1	323	230	0	0	230	895	4	1	900
TOTAL ARRESTS	689	3	1	693	427	1	0	428	1,523	22	1	1,546

		FAY	ETTE			FLE	MING			FL	OYD	
GROUP-A	ADULT	JUV	UNK	TOTAL	ADULT	JUV	UNK	TOTAL	ADULT	JUV	UNK	TOTAL
Animal Cruelty	18	0	0	18	0	0	0	0	5	0	0	5
Arson	9	1	1	11	0	0	0	0	0	0	0	0
Assault Offenses	1,394	69	7	1,470	70	12	0	82	403	2	2	407
Bribery	4	0	0	4	0	0	0	0	3	0	0	3
Burglary/Breaking and Entering	487	53	1	541	15	4	0	19	24	0	0	24
Counterfeiting/Forgery	585	0	3	588	41	0	0	41	4	0	0	4
Destruction/Damage/Vandalism Of	244	24	-	202	_	0	0	_	<b>7</b> 1	0	0	-1
Property	266	24	2	292	5	0	0	5	51	0	0	51
Drug/Narcotic Offenses	3,887	36	7	3,930	202	18	0	220	1,244	3	2	1,249
Extortion/Blackmail	2	0	0	2	0	0	0	0	0	0	0	0
Fraud Offenses	387	1	1	389	0	0	0	0	55	1	1	57
Gambling Offenses	1	0	0	1	0	0	0	0	0	0	0	0
Homicide Offenses	36	1	1	38	0	0	0	0	2	0	0	2
Human Trafficking	5	0	0	5	0	0	0	0	0	0	0	0
Kidnapping/Abduction	40	0	0	40	3	0	0	3	9	0	0	9
Larceny/Theft Offenses	2,844	111	3	2,958	47	1	1	49	229	0	0	229
Motor Vehicle Theft	110	19	0	129	3	1	0	4	14	4	0	18
Pornography/Obscene Material	60	0	0	60	0	0	0	0	0	0	0	0
Prostitution Offenses	95	0	0	95	0	0	0	0	0	0	0	0
Robbery	255	21	0	276	0	0	0	0	6	0	0	6
Sex Offenses, Forcible	101	11	0	112	2	1	0	3	29	3	0	32
Sex Offenses, Nonforcible	20	0	0	20	2	0	0	2	0	0	0	0
Stolen Property Offenses	779	131	2			0	0	2	19	0	0	10
(Receiving, etc.)	//9	151	Z	912	2	0	0	2	19	0	0	19
Weapon Law Violations	405	27	1	433	12	0	0	12	22	0	0	22
TOTAL GROUP-A ARRESTS	11,790	505	29	12,324	404	37	1	442	2,119	13	5	2,137
GROUP-B												
Curfew/Loitering/Vagrancy	29	0	0	29	1	0	0	1	6	0	0	6
Disorderly Conduct	401	28	1	430	17	1	0	18	101	1	0	102
Driving Under the Influence	1,216	1	1	1,218	136	3	0	139	386	0	0	386
Drunkenness	2,161	11	5	2,177	65	2	0	67	447	0	1	448
Family Offenses (Non-Violent)	430	0	0	430	7	0	0	7	75	0	0	75
Liquor Law Violations	467	7	0	474	12	5	0	17	10	0	0	10
Peeping Tom	1	0	0	1	0	0	0	0	0	0	0	0
Runaway	8	62	1	71	0	0	0	0	0	0	0	0
Trespass of Real Property	892	32	3	927	9	4	0	13	91	0	0	91
All Other Offenses		201	3 29			4	4	389		13	4	
	9,592			9,822	368				2,051			2,068
TOTAL GROUP-B ARRESTS	15,197	342	40	15,579	615	32	4	651	3,167	14	5	3,186
		o :-					_			•-		
TOTAL ARRESTS	26,987	847	69	27,903	1,019	69	5	1,093	5,286	27	10	5,323

CROUP 4		FRAN	KLIN			FUL	TON			GAL	LATIN	
GROUP-A	ADULT	JUV	UNK	TOTAL	ADULT	JUV	UNK	TOTAL	ADULT	JUV	UNK	TOTAL
Animal Cruelty	3	0	0	3	2	0	0	2	0	0	0	0
Arson	3	0	0	3	0	0	0	0	1	0	0	1
Assault Offenses	586	53	0	639	149	2	0	151	72	3	0	75
Bribery	0	0	0	0	1	0	0	1	0	0	0	0
Burglary/Breaking and Entering	65	1	0	66	8	1	0	9	7	3	0	10
Counterfeiting/Forgery	182	0	0	182	19	0	0	19	6	0	0	6
Destruction/Damage/Vandalism Of	02	2	0	05	17	7	0	24	16	-	0	- 21
Property	92	3	0	95	17	7	0	24	16	5	0	21
Drug/Narcotic Offenses	1,299	24	0	1,323	261	8	0	269	175	2	0	177
Extortion/Blackmail	0	0	0	0	0	0	0	0	0	0	0	0
Fraud Offenses	84	1	0	85	47	0	0	47	4	0	0	4
Gambling Offenses	0	0	0	0	0	0	0	0	0	0	0	0
Homicide Offenses	3	0	0	3	1	0	0	1	1	0	0	1
Human Trafficking	0	0	0	0	0	0	0	0	0	0	0	0
Kidnapping/Abduction	19	0	0	19	2	0	0	2	0	0	0	0
Larceny/Theft Offenses	341	19	1	361	124	3	1	128	29	3	0	32
Motor Vehicle Theft	15	8	0	23	3	1	0	4	2	0	0	2
Pornography/Obscene Material	6	0	0	6	1	0	0	1	0	0	0	0
Prostitution Offenses	3	0	0	3	0	0	0	0	0	0	0	0
Robbery	27	4	0	31	0	0	0	0	0	0	0	0
Sex Offenses, Forcible	4	0	0	4	1	0	0	1	1	0	0	1
Sex Offenses, Nonforcible	0	0	0	0	0	0	0	0	0	0	0	0
Stolen Property Offenses	77	~	0			0	0	_		~	0	0
(Receiving, etc.)	77	5	0	82	5	0	0	5	3	5	0	8
Weapon Law Violations	76	5	0	81	24	0	0	24	2	0	0	2
TOTAL GROUP-A ARRESTS	2,885	123	1	3,009	665	22	1	688	319	21	0	340
GROUP-B												
Curfew/Loitering/Vagrancy	1	0	0	1	0	0	0	0	0	0	0	0
Disorderly Conduct	162	19	0	181	11	2	0	13	14	0	0	14
Driving Under the Influence	433	1	0	434	129	3	0	132	100	1	0	101
Drunkenness	338	15	0	353	30	3	0	33	59	2	0	61
Family Offenses (Non-Violent)	66	0	0	66	16	0	0	16	10	0	0	10
Liquor Law Violations	11	0	0	11	10	2	0	10	10	0	0	10
Peeping Tom	2	0	0	2	2	0	0	2	0	0	0	0
	4	4	0		0	0	0	<u>2</u> 0	0	0	0	0
Runaway				8							-	-
Trespass of Real Property	56	5	0	61	18	6	0	24	16	13	0	29
All Other Offenses	3,422	48	3	3,473	632	3	0	635	319	16	2	337
TOTAL GROUP-B ARRESTS	4,495	92	3	4,590	849	19	0	868	519	32	2	553
TOTAL ARRESTS	7,380	215	4	7,599	1,514	41	1	1,556	838	53	2	893

		GAR	RARD			GR	ANT			GRA	AVES	
GROUP-A	ADULT	JUV	UNK	TOTAL	ADULT	JUV	UNK	TOTAL	ADULT	JUV	UNK	TOTAL
Animal Cruelty	2	0	1	3	0	0	0	0	7	0	0	7
Arson	0	0	0	0	2	0	0	2	1	0	0	1
Assault Offenses	139	7	0	146	94	13	1	108	544	9	0	553
Bribery	0	0	0	0	0	0	0	0	5	0	0	5
Burglary/Breaking and Entering	15	0	0	15	8	2	0	10	79	6	0	85
Counterfeiting/Forgery	11	0	0	11	5	0	0	5	75	0	0	75
Destruction/Damage/Vandalism Of	34	2	0	36	15	5	0	20	98	1	0	99
Property	34	2	0		15	-	0		98	1	0	
Drug/Narcotic Offenses	414	15	0	429	605	27	0	632	1,530	30	2	1,562
Extortion/Blackmail	0	0	0	0	0	0	0	0	0	0	0	0
Fraud Offenses	32	0	0	32	8	0	0	8	73	0	0	73
Gambling Offenses	0	0	0	0	0	0	0	0	0	0	0	0
Homicide Offenses	0	0	0	0	0	0	0	0	4	0	0	4
Human Trafficking	0	0	0	0	0	0	0	0	0	0	0	0
Kidnapping/Abduction	4	0	0	4	1	1	0	2	24	0	0	24
Larceny/Theft Offenses	142	1	1	144	85	3	1	89	407	13	1	421
Motor Vehicle Theft	10	0	0	10	0	6	0	6	21	0	0	21
Pornography/Obscene Material	101	0	0	101	0	2	0	2	82	0	0	82
Prostitution Offenses	0	0	0	0	0	0	0	0	0	0	0	0
Robbery	2	0	0	2	1	0	0	1	17	2	0	19
Sex Offenses, Forcible	2	11	0	13	3	2	0	5	60	0	0	60
Sex Offenses, Nonforcible	1	0	0	1	0	0	0	0	3	0	0	3
Stolen Property Offenses	21	0	0	- 21	15	(	0	1	93	1	0	94
(Receiving, etc.)	21	0	0	21	15	6	0	21	95	1	0	94
Weapon Law Violations	23	0	0	23	7	0	0	7	119	1	0	120
TOTAL GROUP-A ARRESTS	953	36	2	991	849	67	2	918	3,242	63	3	3,308
GROUP-B												
Curfew/Loitering/Vagrancy	0	0	0	0	0	0	0	0	0	0	0	0
Disorderly Conduct	23	1	1	25	29	4	0	33	114	3	0	117
Driving Under the Influence	97	0	0	<u>97</u>	167	1	0	168	364	2	0	366
Drunkenness	56	3	1	60	63	4	0	67	202	1	0	203
Family Offenses (Non-Violent)	14	0	0	14	57	0	0	57	75	0	1	76
Liquor Law Violations	8	1	0	9	4	2	0	6	8	1	0	9
Peeping Tom	0	0	0	0	0	0	0	0	0	0	0	0
Runaway	0	0	0	0	0	0	0	0	0	0	0	0
Trespass of Real Property	19	1	0	20	9	1	0	10	68	0	0	68
All Other Offenses	679	0	2	681		1 19				17		
		-			814		1	834	1,601		1	1,619
TOTAL GROUP-B ARRESTS	896	6	4	906	1,143	31	1	1,175	2,432	24	2	2,458
TOTAL ARRESTS	1,849	42	6	1,897	1,992	98	3	2,093	5,674	87	5	5,766

CROUP 4		GRA	YSON			GR	EEN			GRE	ENUP	
GROUP-A	ADULT	JUV	UNK	TOTAL	ADULT	JUV	UNK	TOTAL	ADULT	JUV	UNK	TOTAL
Animal Cruelty	1	0	0	1	1	0	0	1	0	0	0	0
Arson	0	0	0	0	0	0	0	0	0	0	0	0
Assault Offenses	210	3	0	213	57	19	0	76	97	0	0	97
Bribery	0	0	0	0	0	0	0	0	2	0	0	2
Burglary/Breaking and Entering	17	0	0	17	6	0	0	6	12	0	0	12
Counterfeiting/Forgery	6	0	0	6	5	0	0	5	1	0	0	1
Destruction/Damage/Vandalism Of	22	6	0	20	11	0	0	10	~	1	0	(
Property	32	6	0	38	11	8	0	19	5	1	0	6
Drug/Narcotic Offenses	363	3	0	366	86	9	0	95	166	0	0	166
Extortion/Blackmail	1	0	0	1	0	0	0	0	0	0	0	0
Fraud Offenses	5	0	0	5	0	0	0	0	8	1	0	9
Gambling Offenses	0	0	0	0	0	0	0	0	0	0	0	0
Homicide Offenses	1	0	0	1	1	0	0	1	4	0	0	4
Human Trafficking	0	0	0	0	0	0	0	0	0	0	0	0
Kidnapping/Abduction	5	0	0	5	1	3	0	4	0	0	0	0
Larceny/Theft Offenses	183	2	1	186	30	2	0	32	26	0	0	26
Motor Vehicle Theft	16	0	0	16	1	0	0	1	0	0	0	0
Pornography/Obscene Material	1	1	0	2	4	0	0	4	2	0	0	2
Prostitution Offenses	0	0	0	0	0	0	0	0	0	0	0	0
Robbery	0	0	0	0	0	0	0	0	0	0	0	0
Sex Offenses, Forcible	3	0	0	3	103	8	0	111	26	1	0	27
Sex Offenses, Nonforcible	11	0	0	11	4	0	0	4	12	0	0	12
Stolen Property Offenses		-	0				0					
(Receiving, etc.)	22	0	0	22	4	1	0	5	11	0	0	11
Weapon Law Violations	19	3	0	22	4	5	0	9	5	0	0	5
TOTAL GROUP-A ARRESTS	896	18	1	915	318	55	0	373	377	3	0	380
CDOUD D				_	_			_	_			
GROUP-B	0	0	0	0	0		0	0	0	0	0	0
Curfew/Loitering/Vagrancy	0	0	0	0	0	0	0	0	0	0	0	0
Disorderly Conduct	46	1	0	47	13	11	0	24	8	0	0	8
Driving Under the Influence	169	2	0	171	21	1	0	22	84	0	0	84
Drunkenness	123	3	1	127	13	1	0	14	23	0	0	23
Family Offenses (Non-Violent)	60	0	0	60	9	0	0	9	4	0	0	4
Liquor Law Violations	3	0	0	3	3	1	0	4	2	0	0	2
Peeping Tom	0	0	0	0	0	0	0	0	0	0	0	0
Runaway	0	0	0	0	0	0	0	0	0	0	0	0
Trespass of Real Property	32	2	0	34	13	4	0	17	1	0	0	1
All Other Offenses	685	2	0	687	255	18	0	273	328	2	1	331
TOTAL GROUP-B ARRESTS	1,118	10	1	1,129	327	36	0	363	450	2	1	453
										r –		
TOTAL ARRESTS	2,014	28	2	2,044	645	91	0	736	827	5	1	833

		HAN	СОСК			HAI	RDIN			HAF	RLAN	
GROUP-A	ADULT	JUV	UNK	TOTAL	ADULT	JUV	UNK	TOTAL	ADULT	JUV	UNK	TOTAL
Animal Cruelty	0	0	0	0	0	0	0	0	5	0	0	5
Arson	0	0	0	0	1	3	0	4	0	0	0	0
Assault Offenses	36	0	0	36	814	93	5	912	297	21	0	318
Bribery	0	0	0	0	2	0	0	2	2	0	0	2
Burglary/Breaking and Entering	1	0	0	1	93	14	0	107	35	1	0	36
Counterfeiting/Forgery	1	0	0	1	100	0	0	100	49	0	0	49
Destruction/Damage/Vandalism Of		0	0		0.0	07	1	105	10	0	0	40
Property	4	0	0	4	99	37	1	137	40	9	0	49
Drug/Narcotic Offenses	78	0	0	78	2,406	75	6	2,487	779	2	0	781
Extortion/Blackmail	0	0	0	0	0	0	0	0	0	0	0	0
Fraud Offenses	3	0	0	3	84	0	0	84	17	0	0	17
Gambling Offenses	0	0	0	0	0	0	0	0	0	0	0	0
Homicide Offenses	0	0	0	0	20	2	0	22	11	0	0	11
Human Trafficking	0	0	0	0	0	0	0	0	0	0	0	0
Kidnapping/Abduction	0	0	0	0	30	2	0	32	10	0	0	10
Larceny/Theft Offenses	22	0	0	22	909	58	1	968	173	12	0	185
Motor Vehicle Theft	1	0	0	1	31	7	0	38	5	1	0	6
Pornography/Obscene Material	0	0	0	0	165	12	0	177	19	0	0	19
Prostitution Offenses	0	0	0	0	2	0	0	2	0	0	0	0
Robbery	0	0	0	0	51	4	0	55	18	0	0	18
Sex Offenses, Forcible	60	0	0	60	25	10	0	35	22	2	0	24
Sex Offenses, Nonforcible	5	0	0	5	2	1	0	3	0	0	0	0
Stolen Property Offenses		-	-								-	-
(Receiving, etc.)	1	0	0	1	129	3	0	132	40	3	0	43
Weapon Law Violations	5	0	0	5	155	8	0	163	24	1	0	25
TOTAL GROUP-A ARRESTS	217	0	0	217	5,118	329	13	5,460	1,546	52	0	1,598
GROUP-B												
	0	0	0	0	0	0	0	0	1	0	0	1
Curfew/Loitering/Vagrancy	-	-	-		-	-	_	-		-	-	
Disorderly Conduct	4	0	0	4	160	47	2	209	56	15	0	71
Driving Under the Influence	17	1	0	18	736	2	0	738	320	2	1	323
Drunkenness	5	0	0	5	384	4	1	389	147	7	0	154
Family Offenses (Non-Violent)	13	0	0	13	98	1	0	<b>99</b>	29	0	0	29
Liquor Law Violations	0	0	0	0	15	3	0	18	4	0	0	4
Peeping Tom	0	0	0	0	1	1	0	2	2	0	0	2
Runaway	0	0	0	0	0	3	0	3	0	0	0	0
Trespass of Real Property	4	0	0	4	78	4	0	82	39	12	0	51
All Other Offenses	92	1	0	93	4,298	108	11	4,417	1,699	19	0	1,718
TOTAL GROUP-B ARRESTS	135	2	0	137	5,770	173	14	5,957	2,297	55	1	2,353
	1	1				1		_				
TOTAL ARRESTS	352	2	0	354	10,888	502	27	11,417	3,843	107	1	3,951

CROUP 4		HAR	RISON			HA	ART		]	HEND	ERSO	N
GROUP-A	ADULT	JUV	UNK	TOTAL	ADULT	JUV	UNK	TOTAL	ADULT	JUV	UNK	TOTAL
Animal Cruelty	4	0	0	4	2	0	0	2	0	0	0	0
Arson	0	0	0	0	0	0	0	0	0	0	0	0
Assault Offenses	159	16	0	175	282	3	0	285	437	111	0	548
Bribery	0	0	0	0	3	0	0	3	1	0	0	1
Burglary/Breaking and Entering	4	1	0	5	20	0	0	20	50	5	0	55
Counterfeiting/Forgery	36	0	0	36	72	0	0	72	32	1	0	33
Destruction/Damage/Vandalism Of	16	2	0	10	22	0	0	22	01	27	0	110
Property	16	2	0	18	23	0	0	23	91	27	0	118
Drug/Narcotic Offenses	240	5	0	245	339	10	0	349	1,042	35	1	1,078
Extortion/Blackmail	0	0	0	0	1	0	0	1	0	0	0	0
Fraud Offenses	15	0	0	15	4	0	0	4	36	0	0	36
Gambling Offenses	0	0	0	0	0	0	0	0	0	0	0	0
Homicide Offenses	0	0	0	0	6	0	0	6	1	0	0	1
Human Trafficking	0	0	0	0	0	0	0	0	0	0	0	0
Kidnapping/Abduction	8	0	0	8	4	0	0	4	11	3	0	14
Larceny/Theft Offenses	146	3	19	168	277	0	0	277	975	43	0	1,018
Motor Vehicle Theft	2	6	0	8	5	1	0	6	16	9	0	25
Pornography/Obscene Material	0	0	0	0	0	0	0	0	2	16	2	20
Prostitution Offenses	6	0	0	6	0	0	0	0	0	0	0	0
Robbery	3	0	0	3	2	0	0	2	9	2	0	11
Sex Offenses, Forcible	5	0	0	5	6	0	0	6	14	3	0	17
Sex Offenses, Nonforcible	6	0	0	6	0	0	0	0	0	0	0	0
Stolen Property Offenses	12		0						10		0	<i>co</i>
(Receiving, etc.)	13	1	0	14	32	0	0	32	49	11	0	60
Weapon Law Violations	7	0	0	7	21	5	0	26	60	14	0	74
TOTAL GROUP-A ARRESTS	670	34	19	723	1,099	19	0	1,118	2,826	280	3	3,109
GROUP-B												
	0	0	0	0	1	0	0	1	0	0	0	0
Curfew/Loitering/Vagrancy	0	0	0	0	1	0	0	1	0	0	0	0
Disorderly Conduct	48	7	0	55	24	0	0	24	143	41	0	184
Driving Under the Influence	75	0	0	75	82	0	0	82	417	5	0	422
Drunkenness	126	4	0	130	31	2	0	33	308	8	0	316
Family Offenses (Non-Violent)	31	0	0	31	34	0	0	34	116	0	0	116
Liquor Law Violations	5	0	0	5	4	1	0	5	18	12	2	32
Peeping Tom	0	0	0	0	0	0	0	0	0	0	0	0
Runaway	0	0	0	0	0	0	0	0	0	1	0	1
Trespass of Real Property	21	0	0	21	13	0	0	13	54	13	0	67
All Other Offenses	607	16	2	625	709	10	0	719	3,201	99	5	3,305
TOTAL GROUP-B ARRESTS	913	27	2	942	898	13	0	911	4,257	179	7	4,443
				_						1		
TOTAL ARRESTS	1,583	61	21	1,665	1,997	32	0	2,029	7,083	459	10	7,552

		HE	NRY			HICH	KMAN			HOP	KINS	
GROUP-A	ADULT	JUV	UNK	TOTAL	ADULT	JUV	UNK	TOTAL	ADULT	JUV	UNK	TOTAL
Animal Cruelty	0	0	0	0	2	0	0	2	12	0	0	12
Arson	0	0	0	0	0	0	0	0	2	0	0	2
Assault Offenses	112	26	1	139	62	1	0	63	417	58	1	476
Bribery	0	0	0	0	0	0	0	0	2	0	0	2
Burglary/Breaking and Entering	14	0	0	14	3	0	0	3	55	4	0	59
Counterfeiting/Forgery	14	0	0	14	4	0	0	4	224	12	0	236
Destruction/Damage/Vandalism Of	10	7	0	25	0	0	0	0	50	11	0	70
Property	18	/	0		9	0	0	9	59	11	0	70
Drug/Narcotic Offenses	466	5	0	471	124	10	0	134	1,451	21	4	1,476
Extortion/Blackmail	1	0	0	1	0	0	0	0	0	0	0	0
Fraud Offenses	9	0	0	9	10	0	0	10	69	1	0	70
Gambling Offenses	0	0	0	0	0	0	0	0	0	0	0	0
Homicide Offenses	1	0	0	1	0	0	0	0	2	0	0	2
Human Trafficking	0	0	0	0	0	0	0	0	0	0	0	0
Kidnapping/Abduction	2	0	0	2	1	0	0	1	16	0	0	16
Larceny/Theft Offenses	103	2	1	106	19	2	0	21	442	10	0	452
Motor Vehicle Theft	1	1	0	2	0	0	0	0	21	4	0	25
Pornography/Obscene Material	1	1	0	2	0	0	0	0	7	0	0	7
Prostitution Offenses	0	0	0	0	0	0	0	0	0	0	0	0
Robbery	0	0	0	0	0	0	0	0	4	1	0	5
Sex Offenses, Forcible	11	3	0	14	0	0	0	0	12	2	0	14
Sex Offenses, Nonforcible	1	0	0	1	0	0	0	0	4	0	0	4
Stolen Property Offenses			0								0	
(Receiving, etc.)	23	0	0	23	0	0	0	0	56	2	0	58
Weapon Law Violations	51	5	0	56	23	0	0	23	89	9	1	99
TOTAL GROUP-A ARRESTS	828	50	2	880	257	13	0	270	2,944	135	6	3,085
GROUP-B												
Curfew/Loitering/Vagrancy	0	0	0	0	0	0	0	0	0	0	0	0
Disorderly Conduct	9	10	0	19	9	0	0	9	212	19	0	231
Driving Under the Influence	120	1	0	121	41	0	0	41	336	3	0	339
Drunkenness	33	3	0	36	5	0	0	5	372	8	0	380
Family Offenses (Non-Violent)	37	0	0	37	3	0	0	3	42	0	0	42
Liquor Law Violations	4	3	0	7	0	0	0	0	5	1	0	6
Peeping Tom	0	0	0	0	0	0	0	0	0	0	0	0
Runaway	0	1	1	2	0	0	0	0	0	0	0	0
Trespass of Real Property	12	5	0	17	1	0	0	1	97	13	0	110
All Other Offenses	436	19	0	455	156	0	0	156	2,153	41	2	2,196
TOTAL GROUP-B ARRESTS	651	42	1	<u> </u>	215	0	0	215	3,217	85	2	3,304
			-			Ľ		-10	.,			0,004
TOTAL ARRESTS	1,479	92	3	1,574	472	13	0	485	6,161	220	8	6,389

CROUP 4		JAC	KSON			JEFFI	ERSON	1		JESSA	MINE	C
GROUP-A	ADULT	JUV	UNK	TOTAL	ADULT	JUV	UNK	TOTAL	ADULT	JUV	UNK	TOTAL
Animal Cruelty	0	0	0	0	4	0	0	4	1	0	0	1
Arson	0	0	0	0	11	0	0	11	5	0	0	5
Assault Offenses	24	0	0	24	1,599	91	7	1,697	317	15	1	333
Bribery	0	0	0	0	12	0	0	12	2	0	0	2
Burglary/Breaking and Entering	2	0	0	2	275	26	1	302	53	2	0	55
Counterfeiting/Forgery	0	0	0	0	202	3	0	205	85	0	0	85
Destruction/Damage/Vandalism Of	1	0	0	1	343	20	1	364	28	1	0	29
Property	1	0	, , , , , , , , , , , , , , , , , , ,	1		_	1		28	1	0	
Drug/Narcotic Offenses	17	2	0	19	2,485	44	0	2,529	635	17	1	653
Extortion/Blackmail	0	0	0	0	1	0	0	1	0	0	0	0
Fraud Offenses	0	0	0	0	519	2	2	523	56	0	0	56
Gambling Offenses	0	0	0	0	0	0	0	0	0	0	0	0
Homicide Offenses	2	0	0	2	131	3	0	134	0	0	0	0
Human Trafficking	0	0	0	0	0	0	0	0	0	0	0	0
Kidnapping/Abduction	0	0	0	0	62	0	0	62	5	0	0	5
Larceny/Theft Offenses	6	1	0	7	1,663	107	3	1,773	361	17	0	378
Motor Vehicle Theft	1	0	0	1	76	29	1	106	6	2	0	8
Pornography/Obscene Material	30	0	0	30	463	0	0	463	44	0	0	44
Prostitution Offenses	0	0	0	0	8	0	0	8	0	0	0	0
Robbery	0	0	0	0	363	20	1	384	15	0	0	15
Sex Offenses, Forcible	16	0	0	16	123	0	0	123	8	0	0	8
Sex Offenses, Nonforcible	3	0	0	3	28	0	0	28	5	0	0	5
Stolen Property Offenses		-	-			-	-		-	-	-	
(Receiving, etc.)	1	0	0	1	343	39	0	382	123	3	0	126
Weapon Law Violations	0	0	0	0	275	22	0	297	39	3	0	42
TOTAL GROUP-A ARRESTS	103	3	0	106	8,986	406	16	9,408	1,788	60	2	1,850
GROUP-B						•	•			•		
Curfew/Loitering/Vagrancy	0	0	0	0	19	0	0	19	0	0	0	0
Disorderly Conduct	13	0	0	13	208	49	4	261	49	12	0	61
Driving Under the Influence	22	1	0	23	426	2		428	346	2	0	348
Drunkenness	22	0	0	23	274	10	0	284	260	3	0	263
Family Offenses (Non-Violent)	1	0	0	1	503	0	0	503	86	1	0	203 87
•	1	0	0	1	267	6	0	273	5	2	0	7
Liquor Law Violations		-										
Peeping Tom	0	0	0	0	6	1	0	7	0	0	0	0
Runaway	0	0	0	0	0	0	0	0	1	3	0	4
Trespass of Real Property	2	0	0	2	274	26	0	300	23	0	0	23
All Other Offenses	145	1	0	146	7,557	94	10	7,661	1,990	20	5	2,015
TOTAL GROUP-B ARRESTS	205	2	0	207	9,534	188	14	9,736	2,760	43	5	2,808
TOTAL ARRESTS	308	5	0	313	18,520	594	30	19,144	4,548	103	7	4,658

		JOH	NSON			KEN	TON			KN	ОТТ	
GROUP-A	ADULT	JUV	UNK	TOTAL	ADULT	JUV	UNK	TOTAL	ADULT	JUV	UNK	TOTAL
Animal Cruelty	3	0	0	3	15	0	0	15	0	0	0	0
Arson	1	0	0	1	1	0	0	1	0	0	0	0
Assault Offenses	196	2	2	200	614	31	3	648	188	5	4	197
Bribery	0	0	0	0	0	0	0	0	0	0	0	0
Burglary/Breaking and Entering	15	0	0	15	81	6	0	87	10	0	0	10
Counterfeiting/Forgery	7	0	0	7	140	0	0	140	3	0	0	3
Destruction/Damage/Vandalism Of	22	1	0	24	70	~	0	74	22	1	2	26
Property	33	1	0	34	72	2	0	74	33	1	2	36
Drug/Narcotic Offenses	487	2	0	489	2,778	50	0	2,828	325	4	1	330
Extortion/Blackmail	0	0	0	0	0	0	0	0	0	0	0	0
Fraud Offenses	18	0	0	18	80	0	0	80	10	0	1	11
Gambling Offenses	1	0	0	1	1	0	0	1	0	0	0	0
Homicide Offenses	0	0	0	0	5	1	0	6	0	0	0	0
Human Trafficking	0	0	0	0	1	0	0	1	0	0	0	0
Kidnapping/Abduction	0	0	0	0	12	0	0	12	2	0	0	2
Larceny/Theft Offenses	120	0	0	120	658	9	14	681	43	0	0	43
Motor Vehicle Theft	5	0	0	5	23	1	0	24	12	2	1	15
Pornography/Obscene Material	0	0	0	0	4	1	0	5	0	0	0	0
Prostitution Offenses	0	0	0	0	38	0	0	38	0	0	0	0
Robbery	1	0	0	1	58	13	0	71	0	0	0	0
Sex Offenses, Forcible	1	2	1	4	38	1	0	39	19	0	0	19
Sex Offenses, Nonforcible	1	0	0	1	7	0	0	7	6	0	0	6
Stolen Property Offenses	24	0	0	•	111		0		0	0	0	0
(Receiving, etc.)	24	0	0	24	111	4	0	115	8	0	0	8
Weapon Law Violations	10	0	0	10	86	0	0	86	21	0	0	21
TOTAL GROUP-A ARRESTS	923	7	3	933	4,823	119	17	4,959	680	12	9	701
GROUP-B												
Curfew/Loitering/Vagrancy	0	0	0	0	6	0	0	6	0	0	0	0
Disorderly Conduct	84	0	0	84	400	22	0	422	31	0	0	31
Driving Under the Influence	205	0	0	205	794	5	1	800	179	0	0	179
Drunkenness	245	1	0	246	1,369	9	1	1,379	108	1	0	109
Family Offenses (Non-Violent)	42	0	1	43	1,305	0	0	1,375	3	0	0	3
Liquor Law Violations	3	0	0	3	23	2	0	25	0	0	0	0
Peeping Tom	0	0	0	0	0	0	0	0	0	0	0	0
Runaway	0	0	0	0	2	7	0	9	0	0	0	0
Trespass of Real Property	38	0	0	38	204	11	0	215	24	0	2	26
All Other Offenses	948	2	1	951	5,088	56	7	5,151	666	2	1	669
							9			<u>2</u> 3		
TOTAL GROUP-B ARRESTS	1,565	3	2	1,570	7,998	112	У	8,119	1,011	3	3	1,017
TOTAL ARRESTS	2,488	10	5	2,503	12,821	231	26	13,078	1,691	15	12	1,718
	_,.00		-	_,000	,0-1			20,070	-,			2,. 10

		KN	OX			LA	RUE			LAU	JREL	
GROUP-A	ADULT	JUV	UNK	TOTAL	ADULT	JUV	UNK	TOTAL	ADULT	JUV	UNK	TOTAL
Animal Cruelty	0	0	0	0	40	0	0	40	3	0	0	3
Arson	0	0	0	0	1	0	0	1	2	0	0	2
Assault Offenses	74	12	0	86	135	5	2	142	585	33	1	619
Bribery	0	0	0	0	0	0	0	0	2	0	0	2
Burglary/Breaking and Entering	9	1	0	10	5	0	0	5	50	4	0	54
Counterfeiting/Forgery	3	0	0	3	3	0	0	3	71	1	0	72
Destruction/Damage/Vandalism Of	17	5	0	22	24	1	0	25	77	10	0	87
Property						-	Ť				_	
Drug/Narcotic Offenses	384	1	0	385	335	15	0	350	1,547	10	1	1,558
Extortion/Blackmail	0	0	0	0	0	0	0	0	1	0	0	1
Fraud Offenses	20	0	0	20	5	0	0	5	53	0	0	53
Gambling Offenses	0	0	0	0	0	0	0	0	0	0	0	0
Homicide Offenses	3	0	0	3	1	0	0	1	12	2	0	14
Human Trafficking	0	0	0	0	0	0	0	0	0	0	0	0
Kidnapping/Abduction	2	0	0	2	1	0	0	1	5	2	0	7
Larceny/Theft Offenses	102	6	0	108	62	4	0	66	407	17	0	424
Motor Vehicle Theft	5	2	0	7	3	0	1	4	19	0	0	19
Pornography/Obscene Material	0	1	0	1	0	0	0	0	8	0	0	8
Prostitution Offenses	1	0	0	1	0	0	0	0	0	0	0	0
Robbery	2	0	0	2	0	0	0	0	13	2	0	15
Sex Offenses, Forcible	3	1	0	4	2	0	0	2	19	6	0	25
Sex Offenses, Nonforcible	2	0	0	2	0	0	0	0	6	3	0	9
Stolen Property Offenses (Receiving, etc.)	20	2	0	22	7	0	0	7	67	0	0	67
Weapon Law Violations	11	1	0	12	21	5	0	26	117	1	0	118
TOTAL GROUP-A ARRESTS	658	32	0	690	645	30	3	678	3,064	91	2	3,157
GROUP-B												
Curfew/Loitering/Vagrancy	0	0	0	0	0	0	0	0	2	0	0	2
Disorderly Conduct	14	0	0	14	33	0	0	33	177	15	1	193
Driving Under the Influence	176	1	0	177	74	0	0	74	726	4	0	730
Drunkenness	120	1	0	121	52	3	0	55	639	1	1	641
Family Offenses (Non-Violent)	11	0	0	11	18	0	0	18	70	0	0	70
Liquor Law Violations	1	0	0	1	7	3	0	10	3	1	0	4
Peeping Tom	0	0	0	0	0	0	0	0	0	0	0	0
Runaway	0	0	0	0	0	0	0	0	2	3	0	5
Trespass of Real Property	15	0	0	15	14	0	0	14	103	2	0	105
All Other Offenses	1,104	7	0	1,111	276	15	0	291	3,170	29	2	3,201
TOTAL GROUP-B ARRESTS	1,441	9	0	1,450	474	21	0	495	4,892	55	4	4,951
	1,111		3	1,100	• / •				.,072		•	.,
TOTAL ARRESTS	2,099	41	0	2,140	1,119	51	3	1,173	7,956	146	6	8,108

GROUP-A	1 DIT						EE				SLIE	
	ADULT	JUV	UNK	TOTAL	ADULT	JUV	UNK	TOTAL	ADULT	JUV	UNK	TOTAL
Animal Cruelty	0	0	0	0	0	0	0	0	0	0	0	0
Arson	1	0	0	1	0	0	0	0	1	0	0	1
Assault Offenses	88	3	0	91	43	0	0	43	41	1	0	42
Bribery	0	0	0	0	0	0	0	0	0	0	0	0
Burglary/Breaking and Entering	19	1	0	20	5	0	0	5	17	0	0	17
Counterfeiting/Forgery	3	0	0	3	0	0	0	0	0	0	0	0
Destruction/Damage/Vandalism Of	1.7	0	0	15	7	0	0	-	7	0	0	-
Property	15	0	0	15	7	0	0	7	7	0	0	7
Drug/Narcotic Offenses	296	5	0	301	169	1	1	171	106	0	0	106
Extortion/Blackmail	0	0	0	0	0	0	0	0	0	0	0	0
Fraud Offenses	25	0	0	25	6	0	0	6	1	0	0	1
Gambling Offenses	0	0	0	0	0	0	0	0	0	0	0	0
Homicide Offenses	3	0	0	3	17	0	0	17	0	0	0	0
Human Trafficking	0	0	0	0	0	0	0	0	0	0	0	0
Kidnapping/Abduction	2	0	0	2	4	0	0	4	1	0	0	1
Larceny/Theft Offenses	119	3	0	122	31	0	0	31	14	0	0	14
Motor Vehicle Theft	3	0	0	3	1	0	0	1	0	0	0	0
Pornography/Obscene Material	0	0	0	0	0	0	0	0	0	0	0	0
Prostitution Offenses	0	0	0	0	0	0	0	0	0	0	0	0
Robbery	3	0	0	3	1	0	0	1	0	0	0	0
Sex Offenses, Forcible	0	0	0	0	1	0	0	1	1	0	0	1
Sex Offenses, Nonforcible	1	0	0	1	0	0	0	0	0	0	0	0
Stolen Property Offenses	1.6	0			20			•••		0	0	
(Receiving, etc.)	16	0	1	17	20	0	0	20	3	0	0	3
Weapon Law Violations	17	1	0	18	10	0	0	10	3	1	0	4
TOTAL GROUP-A ARRESTS	611	13	1	625	315	1	1	317	195	2	0	197
GROUP-B												
Curfew/Loitering/Vagrancy	0	0	0	0	0	0	0	0	0	0	0	0
Disorderly Conduct	7	0	0	7	16	0	0	16	8	0	0	8
Driving Under the Influence	104	0	0	104	26	0	0	26	42	0	0	42
Drunkenness	51	2	0	53	67	0	1	68	48	0	0	48
Family Offenses (Non-Violent)	17	0	0	17	3	0	0	3	5	0	0	5
Liquor Law Violations	7	1	0	8	0	0	0	0	0	0	0	0
Peeping Tom	0	0	0	0	0	0	0	0	0	0	0	0
Runaway	0	0	0	0	0	0	0	0	0	0	0	0
Trespass of Real Property	16	0	0	16	31	0	0	31	7	0	0	7
All Other Offenses	367	5	1	373	434	0	2	436	196	0	2	198
TOTAL GROUP-B ARRESTS	569	8	1	578	577	0	3	580	306	0	2	308
LO ME ONOOL D MARDID			-	010	2.1	v		200	200	, v	-	
TOTAL ARRESTS	1,180	21	2	1,203	892	1	4	897	501	2	2	505

		LET	CHER			LE	WIS			LIN	COLN	
GROUP-A	ADULT	JUV	UNK	TOTAL	ADULT	JUV	UNK	TOTAL	ADULT	JUV	UNK	TOTAL
Animal Cruelty	4	0	0	4	0	0	0	0	3	0	0	3
Arson	1	0	0	1	0	0	0	0	0	0	0	0
Assault Offenses	222	10	4	236	33	0	0	33	187	11	3	201
Bribery	3	0	0	3	0	0	0	0	2	0	0	2
Burglary/Breaking and Entering	16	0	0	16	12	0	1	13	40	1	0	41
Counterfeiting/Forgery	16	0	0	16	2	0	0	2	52	0	0	52
Destruction/Damage/Vandalism Of	39	9	0	48	8	0	0	8	36	4	0	40
Property					-	_					Ť	
Drug/Narcotic Offenses	332	6	0	338	60	1	1	62	370	1	0	371
Extortion/Blackmail	0	0	0	0	0	0	0	0	0	0	0	0
Fraud Offenses	51	0	0	51	2	0	0	2	21	0	2	23
Gambling Offenses	0	0	0	0	0	0	0	0	0	0	0	0
Homicide Offenses	0	0	0	0	1	0	0	1	5	0	0	5
Human Trafficking	0	0	0	0	0	0	0	0	0	0	0	0
Kidnapping/Abduction	3	0	0	3	1	0	0	1	4	0	0	4
Larceny/Theft Offenses	132	2	1	135	20	0	0	20	295	3	2	300
Motor Vehicle Theft	4	0	0	4	2	0	0	2	12	0	0	12
Pornography/Obscene Material	240	0	0	240	3	0	0	3	0	1	0	1
Prostitution Offenses	0	0	0	0	0	0	0	0	0	0	0	0
Robbery	5	0	0	5	0	0	0	0	8	0	0	8
Sex Offenses, Forcible	2	0	0	2	3	1	0	4	0	0	0	0
Sex Offenses, Nonforcible	0	0	0	0	0	0	0	0	0	0	0	0
Stolen Property Offenses	22	0	0	22	8	0	0	8	45	0	0	45
(Receiving, etc.)	22	0	0	22	0	0	0	0	45	0	0	45
Weapon Law Violations	19	0	0	19	4	0	0	4	35	1	0	36
TOTAL GROUP-A ARRESTS	1,111	27	5	1,143	159	2	2	163	1,115	22	7	1,144
GROUP-B					-	· · ·				· · · · ·	-	
Curfew/Loitering/Vagrancy	0	0	0	0	0	0	0	0	0	0	0	0
Disorderly Conduct	34	2	0	36	9	0	0	9	44	1	0	45
Driving Under the Influence	118	0	0	118	58	0	0	58	123	0	0	123
Drunkenness	163	0	0	163	62	0	0	62	94	0	0	94
Family Offenses (Non-Violent)	49	0	0	49	6	0	0	6	29	0	0	29
Liquor Law Violations	4	0	0	4	0	0	0	0	3	0	0	3
Peeping Tom	4 0	0	0	0	0	0	0	0	0	0	0	0
Runaway	0	0	0	0	0	0	0	0	0	0	0	0
Trespass of Real Property	35	8	1	44	12	0	1	13	87	0	1	88
All Other Offenses	982			984	12	0	1	15	1,396	3	1 7	
		1	1			-						1,406
TOTAL GROUP-B ARRESTS	1,385	11	2	1,398	312	0	2	314	1,776	4	8	1,788
TOTAL ARRESTS	2,496	38	7	2,541	471	2	4	477	2,891	26	15	2,932
	_,			_,- 11					_,			_,

		LIVIN	GSTO	N		LO	GAN			L	<b>ZON</b>	
GROUP-A	ADULT	JUV	UNK	TOTAL	ADULT	JUV	UNK	TOTAL	ADULT	JUV	UNK	TOTAL
Animal Cruelty	0	0	0	0	5	0	0	5	0	0	0	0
Arson	0	0	0	0	3	0	0	3	0	0	0	0
Assault Offenses	58	4	0	62	251	7	0	258	55	0	0	55
Bribery	0	0	0	0	0	0	0	0	0	0	0	0
Burglary/Breaking and Entering	9	3	0	12	70	2	0	72	2	0	0	2
Counterfeiting/Forgery	4	0	0	4	10	0	0	10	11	0	0	11
Destruction/Damage/Vandalism Of	10	4	0	14	20	4	0	42	10	0	0	10
Property	10	4	0	14	39	4	0	43	10	0	0	10
Drug/Narcotic Offenses	122	4	0	126	808	9	1	818	591	2	0	593
Extortion/Blackmail	0	0	0	0	0	0	0	0	0	0	0	0
Fraud Offenses	2	0	0	2	10	0	0	10	4	0	0	4
Gambling Offenses	0	0	0	0	0	0	0	0	0	0	0	0
Homicide Offenses	0	0	0	0	2	0	0	2	0	0	0	0
Human Trafficking	0	0	0	0	0	0	0	0	0	0	0	0
Kidnapping/Abduction	0	0	0	0	12	0	0	12	0	0	0	0
Larceny/Theft Offenses	27	1	1	29	247	5	0	252	34	3	0	37
Motor Vehicle Theft	1	0	0	1	13	2	0	15	0	1	0	1
Pornography/Obscene Material	1	1	0	2	1	0	0	1	23	0	0	23
Prostitution Offenses	0	0	0	0	0	0	0	0	0	0	0	0
Robbery	1	0	0	1	9	0	0	9	0	0	0	0
Sex Offenses, Forcible	4	0	0	4	71	0	0	71	21	0	0	21
Sex Offenses, Nonforcible	0	0	0	0	7	0	0	7	13	0	0	13
Stolen Property Offenses	10	0			22	0	0			0	0	10
(Receiving, etc.)	10	0	0	10	33	0	0	33	10	0	0	10
Weapon Law Violations	13	0	0	13	23	2	0	25	17	0	0	17
TOTAL GROUP-A ARRESTS	262	17	1	280	1,614	31	1	1,646	791	6	0	797
GROUP-B												
Curfew/Loitering/Vagrancy	0	0	0	0	0	0	0	0	0	0	0	0
Disorderly Conduct	3	0	0	3	47	0	0	47	9	0	0	9
Driving Under the Influence	52	1	0	53	170	3	0	173	101	0	0	101
Drunkenness	16	0	0	16	109	0	0	109	14	1	0	15
Family Offenses (Non-Violent)	6	0	0	6	14	0	0	14	2	0	0	2
Liquor Law Violations	0	0	0	0	5	2	0	7	2	2	0	4
Peeping Tom	1	1	0	2	0	0	0	0	0	0	0	0
Runaway	0	0	0	0	0	0	0	0	0	0	0	0
Trespass of Real Property	2	0	0	2	33	1	0	34	1	0	0	1
All Other Offenses	158	4	0	162	934	4	0	938	857	2	0	859
TOTAL GROUP-B ARRESTS	238		0	244	1,312		0	1,322	986	5	0	991
TOTAL OROOT D ARRESTS	<i>2</i> 30		U	277	1,014	10		1,544	700	5	U	<i>,,,</i> ,
TOTAL ARRESTS	500	23	1	524	2,926	41	1	2,968	1,777	11	0	1,788

		MAD	DISON			MAG	OFFIN	I		MA	RION	
GROUP-A	ADULT	JUV	UNK	TOTAL	ADULT	JUV	UNK	TOTAL	ADULT	JUV	UNK	TOTAL
Animal Cruelty	6	3	0	9	3	0	0	3	1	0	0	1
Arson	4	1	0	5	0	0	0	0	0	0	0	0
Assault Offenses	822	36	1	859	93	2	0	95	174	5	0	179
Bribery	6	0	0	6	0	0	0	0	1	0	0	1
Burglary/Breaking and Entering	127	2	0	129	4	0	0	4	59	3	0	62
Counterfeiting/Forgery	188	1	0	189	28	0	0	28	19	0	0	19
Destruction/Damage/Vandalism Of	120	10	0	1.51	10	0	0	10	24		0	25
Property	138	13	0	151	18	0	0	18	34	3	0	37
Drug/Narcotic Offenses	2,075	27	2	2,104	351	2	0	353	584	13	1	598
Extortion/Blackmail	0	0	0	0	0	0	0	0	0	0	0	0
Fraud Offenses	136	1	0	137	9	0	0	9	21	0	0	21
Gambling Offenses	0	0	0	0	0	0	0	0	0	0	0	0
Homicide Offenses	5	0	0	5	0	0	0	0	5	0	0	5
Human Trafficking	0	0	0	0	0	0	0	0	1	0	0	1
Kidnapping/Abduction	32	1	0	33	4	0	0	4	0	0	0	0
Larceny/Theft Offenses	933	15	1	949	39	0	0	39	185	11	0	196
Motor Vehicle Theft	15	3	0	18	2	0	0	2	6	0	0	6
Pornography/Obscene Material	81	6	0	87	1	0	0	1	0	0	0	0
Prostitution Offenses	0	0	0	0	0	0	0	0	0	0	0	0
Robbery	27	0	0	27	4	0	0	4	20	1	0	21
Sex Offenses, Forcible	178	3	0	181	5	0	0	5	7	3	0	10
Sex Offenses, Nonforcible	35	0	0	35	2	0	0	2	0	0	0	0
Stolen Property Offenses							0				0	
(Receiving, etc.)	165	7	0	172	7	0	0	7	33	0	0	33
Weapon Law Violations	87	0	0	87	6	0	0	6	36	3	0	39
TOTAL GROUP-A ARRESTS	5,060	119	4	5,183	576	4	0	580	1,186	42	1	1,229
GROUP-B												
Curfew/Loitering/Vagrancy	0	0	0	0	0	0	0	0	0	0	0	0
Disorderly Conduct	135	5	0	140	25	1	0	26	39	4	2	45
Driving Under the Influence	439	0	0	439	136	0	0	136	156	2	0	158
Drunkenness	692	11	1	704	83	0	0	83	179	0	1	180
Family Offenses (Non-Violent)	92	0	0	92	6	0	0	6	20	0	0	20
Liquor Law Violations	191	5	0	196	1	0	0	1	6	0	0	6
Peeping Tom	1	0	0	1	0	0	0	0	0	0	0	0
Runaway	3	5	0	8	0	0	0	0	0	0	0	0
Trespass of Real Property	116	10	0	126	17	0	0	17	45	0	0	45
All Other Offenses	3,853	28	5	3,886	500	3	0	503	1,122	14	6	1,142
TOTAL GROUP-B ARRESTS	5,522	64	6	5,592	768	4	0	772	1,122	20	<u>9</u>	1,142
TOTAL OROUT D ARRESTS	3,344	04	U	3,374	700	-	v	114	1,507	20	7	1,370
TOTAL ARRESTS	10,582	183	10	10,775	1,344	8	0	1,352	2,753	62	10	2,825

		MAR	SHALI	_		MA	RTIN			MA	SON	
GROUP-A	ADULT	JUV	UNK	TOTAL	ADULT	JUV	UNK	TOTAL	ADULT	JUV	UNK	TOTAL
Animal Cruelty	3	0	0	3	3	0	0	3	2	0	0	2
Arson	0	0	0	0	0	0	0	0	0	0	0	0
Assault Offenses	178	3	0	181	43	1	0	44	152	6	0	158
Bribery	3	0	0	3	0	0	0	0	0	0	0	0
Burglary/Breaking and Entering	16	0	0	16	4	0	0	4	24	1	0	25
Counterfeiting/Forgery	57	0	0	57	3	0	0	3	12	0	0	12
Destruction/Damage/Vandalism Of	22	0	0	22	7	2	0	0	10	1	0	20
Property	32	0	0	32		2	0	9	19	1	0	20
Drug/Narcotic Offenses	645	7	0	652	142	0	0	142	241	9	0	250
Extortion/Blackmail	0	0	0	0	0	0	0	0	0	0	0	0
Fraud Offenses	15	0	0	15	5	0	0	5	6	0	0	6
Gambling Offenses	0	0	0	0	4	0	0	4	0	0	0	0
Homicide Offenses	5	0	0	5	0	0	0	0	2	0	0	2
Human Trafficking	0	0	0	0	0	0	0	0	0	0	0	0
Kidnapping/Abduction	1	0	0	1	2	0	0	2	4	0	0	4
Larceny/Theft Offenses	205	0	0	205	47	0	1	48	170	1	0	171
Motor Vehicle Theft	6	0	0	6	2	0	0	2	3	0	0	3
Pornography/Obscene Material	1	0	0	1	0	0	0	0	4	0	0	4
Prostitution Offenses	1	0	0	1	0	0	0	0	0	0	0	0
Robbery	4	0	0	4	1	0	0	1	9	0	0	9
Sex Offenses, Forcible	27	0	0	27	0	0	0	0	10	1	0	11
Sex Offenses, Nonforcible	12	0	0	12	0	0	0	0	1	0	0	1
Stolen Property Offenses	21	0	0	- 21	30	0	0	20	16	1	1	10
(Receiving, etc.)	21	0	0	21	30	0	0	30	16	1	1	18
Weapon Law Violations	29	0	0	29	10	0	0	10	9	2	0	11
TOTAL GROUP-A ARRESTS	1,261	10	0	1,271	303	3	1	307	684	22	1	707
CDOUD D												
GROUP-B	0	0	0	0	0	0	0	0	0	0	0	0
Curfew/Loitering/Vagrancy	-	0	0	0	-	0	-			0	-	0
Disorderly Conduct	35	3	0	38	18	1	0	19	33	3	0	36
Driving Under the Influence	209	3	0	212	64	0	0	64	207	1	0	208
Drunkenness	120	0	0	120	99	0	0	99	169	1	0	170
Family Offenses (Non-Violent)	46	0	0	46	6	0	0	6	48	0	0	48
Liquor Law Violations	7	0	0	7	0	0	0	0	3	0	0	3
Peeping Tom	0	0	0	0	0	0	0	0	0	0	0	0
Runaway	0	0	0	0	0	1	0	1	0	0	0	0
Trespass of Real Property	14	0	0	14	17	8	0	25	29	4	0	33
All Other Offenses	636	3	2	641	518	1	1	520	925	5	3	933
TOTAL GROUP-B ARRESTS	1,067	9	2	1,078	722	11	1	734	1,414	14	3	1,431
									r	1		
TOTAL ARRESTS	2,328	19	2	2,349	1,025	14	2	1,041	2,098	36	4	2,138

	N	ACCR	ACKE	2N	-	MCC	REAR	Y		MC	LEAN	
GROUP-A	ADULT	JUV	UNK	TOTAL	ADULT	JUV	UNK	TOTAL	ADULT	JUV	UNK	TOTAL
Animal Cruelty	0	0	0	0	0	0	0	0	1	0	0	1
Arson	1	0	0	1	1	0	0	1	0	0	0	0
Assault Offenses	513	37	0	550	137	6	0	143	58	16	0	74
Bribery	1	0	0	1	0	0	0	0	0	0	0	0
Burglary/Breaking and Entering	59	15	0	74	50	0	0	50	17	0	0	17
Counterfeiting/Forgery	164	0	0	164	8	0	0	8	9	0	0	9
Destruction/Damage/Vandalism Of		-	-	-		-	-			-		
Property	127	11	0	138	42	1	0	43	10	2	0	12
Drug/Narcotic Offenses	1,714	66	0	1,780	294	10	0	304	230	5	0	235
Extortion/Blackmail	0	0	0	0	1	0	0	1	0	0	0	0
Fraud Offenses	80	0	0	80	15	0	0	15	4	0	0	4
Gambling Offenses	0	0	0	0	0	0	0	0	0	0	0	0
Homicide Offenses	7	1	0	8	0	0	0	0	0	0	0	0
Human Trafficking	0	0	0	0	0	0	0	0	0	0	0	0
Kidnapping/Abduction	11	0	0	11	14	0	0	14	3	0	0	3
Larceny/Theft Offenses	588	44	1	633	98	0	0	98	93	6	0	99
Motor Vehicle Theft	11	5	0	16	6	0	0	6	2	2	0	4
Pornography/Obscene Material	25	1	0	26	0	0	0	0	1	1	0	2
Prostitution Offenses	6	0	0	6	0	0	0	0	0	0	0	0
Robbery	16	1	0	17	1	0	0	1	0	0	0	0
Sex Offenses, Forcible	17	8	0	25	3	0	0	3	25	1	0	26
Sex Offenses, Nonforcible	9	0	0	9	0	0	0	0	0	0	0	0
Stolen Property Offenses			0			-	0					
(Receiving, etc.)	75	4	0	79	15	0	0	15	11	0	0	11
Weapon Law Violations	110	0	0	110	20	0	0	20	17	0	0	17
TOTAL GROUP-A ARRESTS	3,534	193	1	3,728	705	17	0	722	481	33	0	514
CROUP P												
GROUP-B	0		0	0	0			0	0	0	0	0
Curfew/Loitering/Vagrancy	0	0	0	0	0	0	0	0	0	0	0	0
Disorderly Conduct	87	6	0	93	64	6	1	71	12	17	1	30
Driving Under the Influence	512	2	0	514	132	2	0	134	61	1	0	62
Drunkenness	348	11	0	359	154	1	0	155	19	4	0	23
Family Offenses (Non-Violent)	87	0	0	87	22	0	0	22	8	0	0	8
Liquor Law Violations	21	2	0	23	1	0	0	1	4	2	0	6
Peeping Tom	1	1	0	2	0	0	0	0	0	0	0	0
Runaway	0	9	0	9	0	0	0	0	0	0	0	0
Trespass of Real Property	96	3	0	99	43	0	0	43	9	3	0	12
All Other Offenses	2,865	117	4	2,986	1,070	23	1	1,094	300	10	0	310
TOTAL GROUP-B ARRESTS	4,017	151	4	4,172	1,486	32	2	1,520	413	37	1	451
						1				I		
TOTAL ARRESTS	7,551	344	5	7,900	2,191	49	2	2,242	894	70	1	965

		ME	CADE			ME	NIFEE			ME	RCER	
GROUP-A	ADULT	JUV	UNK	TOTAL	ADULT	JUV	UNK	TOTAL	ADULT	JUV	UNK	TOTAL
Animal Cruelty	4	0	0	4	0	0	0	0	43	0	0	43
Arson	1	0	0	1	0	0	0	0	0	0	0	0
Assault Offenses	196	1	0	197	26	6	0	32	100	3	0	103
Bribery	0	0	0	0	0	0	0	0	0	0	0	0
Burglary/Breaking and Entering	22	2	0	24	4	0	0	4	35	0	0	35
Counterfeiting/Forgery	12	0	0	12	0	0	0	0	11	0	0	11
Destruction/Damage/Vandalism Of	22	0	0	22	4	0	0	4	22	2	0	25
Property	32	0	0	32	4	0	0	4	23	2	0	25
Drug/Narcotic Offenses	402	1	0	403	70	1	2	73	443	4	0	447
Extortion/Blackmail	0	0	0	0	0	0	0	0	0	0	0	0
Fraud Offenses	9	0	0	9	0	0	0	0	12	0	0	12
Gambling Offenses	0	0	0	0	0	0	0	0	0	0	0	0
Homicide Offenses	2	0	0	2	0	0	0	0	0	1	0	1
Human Trafficking	0	0	0	0	0	0	0	0	0	0	0	0
Kidnapping/Abduction	5	0	0	5	0	0	0	0	2	0	0	2
Larceny/Theft Offenses	194	1	0	195	8	0	0	8	118	10	0	128
Motor Vehicle Theft	7	0	0	7	0	0	0	0	3	0	0	3
Pornography/Obscene Material	2	0	0	2	0	0	0	0	10	0	0	10
Prostitution Offenses	0	0	0	0	0	0	0	0	0	0	0	0
Robbery	1	0	0	1	0	0	0	0	0	2	0	2
Sex Offenses, Forcible	0	0	0	0	0	0	0	0	8	0	0	8
Sex Offenses, Nonforcible	0	0	0	0	0	0	0	0	0	0	0	0
Stolen Property Offenses							-		-			
(Receiving, etc.)	27	0	0	27	0	0	0	0	22	0	0	22
Weapon Law Violations	25	0	0	25	3	0	0	3	16	0	0	16
TOTAL GROUP-A ARRESTS	941	5	0	946	115	7	2	124	846	22	0	868
~~ ~~~ ~							· · · · ·					
GROUP-B				0				0				-
Curfew/Loitering/Vagrancy	0	0	0	0	0	0	0	0	0	0	0	0
Disorderly Conduct	37	1	0	38	7	1	0	8	17	1	0	18
Driving Under the Influence	73	1	0	74	14	0	0	14	103	2	0	105
Drunkenness	66	1	0	67	26	0	0	26	48	0	0	48
Family Offenses (Non-Violent)	94	0	0	94	2	0	0	2	27	0	0	27
Liquor Law Violations	4	0	0	4	5	4	0	9	2	5	0	7
Peeping Tom	0	0	0	0	0	0	0	0	0	0	0	0
Runaway	0	0	0	0	0	0	0	0	0	0	0	0
Trespass of Real Property	29	2	0	31	4	0	0	4	25	0	0	25
All Other Offenses	555	4	2	561	129	1	0	130	675	2	1	678
TOTAL GROUP-B ARRESTS	858	9	2	869	187	6	0	193	897	10	1	908
										1		
TOTAL ARRESTS	1,799	14	2	1,815	302	13	2	317	1,743	32	1	1,776

		MET	CALFI	£		MO	NROE		Μ	ONTO	GOME	RY
GROUP-A	ADULT	JUV	UNK	TOTAL	ADULT	JUV	UNK	TOTAL	ADULT	JUV	UNK	TOTAL
Animal Cruelty	0	0	0	0	1	0	0	1	4	0	1	5
Arson	0	0	0	0	0	0	0	0	0	0	0	0
Assault Offenses	81	1	0	82	130	7	0	137	133	3	0	136
Bribery	0	0	0	0	0	0	0	0	0	0	0	0
Burglary/Breaking and Entering	10	0	0	10	13	0	0	13	31	2	0	33
Counterfeiting/Forgery	1	0	1	2	10	0	0	10	49	0	0	49
Destruction/Damage/Vandalism Of	16	2	0	10	17	1	0	10	20	0	0	20
Property	16	2	0	18	17	1	0	18	20	0	0	20
Drug/Narcotic Offenses	167	0	0	167	276	0	0	276	309	5	3	317
Extortion/Blackmail	0	0	0	0	0	0	0	0	0	0	0	0
Fraud Offenses	4	0	0	4	2	0	0	2	23	0	0	23
Gambling Offenses	0	0	0	0	0	0	0	0	1	0	0	1
Homicide Offenses	0	0	0	0	0	0	0	0	2	0	0	2
Human Trafficking	0	0	0	0	0	0	0	0	0	0	0	0
Kidnapping/Abduction	0	0	0	0	8	0	0	8	11	1	0	12
Larceny/Theft Offenses	34	0	0	34	143	0	1	144	293	7	2	302
Motor Vehicle Theft	2	0	0	2	6	0	0	6	8	0	0	8
Pornography/Obscene Material	0	0	0	0	4	0	0	4	21	0	0	21
Prostitution Offenses	0	0	0	0	0	0	0	0	0	0	0	0
Robbery	1	0	0	1	1	0	0	1	18	1	0	19
Sex Offenses, Forcible	0	0	0	0	10	1	0	11	10	0	0	10
Sex Offenses, Nonforcible	0	0	0	0	0	0	0	0	0	0	0	0
Stolen Property Offenses	15	0	0	15	26	0	0	26	44	0	0	44
(Receiving, etc.)	15	0	0	15	20	0	0	20	44	0	0	44
Weapon Law Violations	8	0	0	8	10	0	0	10	18	0	0	18
TOTAL GROUP-A ARRESTS	339	3	1	343	657	9	1	667	995	19	6	1,020
GROUP-B												
Curfew/Loitering/Vagrancy	0	0	0	0	0	0	0	0	0	0	0	0
Disorderly Conduct	8	1	0	9	24	0	0	24	47	1	0	48
Driving Under the Influence	50	0	0	50	24 87	0	0	87	135	1	0	136
Drunkenness	33	4	0	30	92	0	0	92	231	2	0	233
Family Offenses (Non-Violent)	7	4	0	7	5	0	0	<u>92</u> 5	41	2 0	0	41
· · · · · · · · · · · · · · · · · · ·			-				-		2	0	0	
Liquor Law Violations	1	0	0	1	2	0	0	2			-	2
Peeping Tom	0	0	0	0	0	0	0	0	0	0	0	0
Runaway	0	0	0	0	0	0	0	0	0	0	0	0
Trespass of Real Property	4	0	0	4	26	0	0	26	14	1	0	15
All Other Offenses	226	10	0	236	293	10	2	305	1,232	5	1	1,238
TOTAL GROUP-B ARRESTS	329	15	0	344	529	10	2	541	1,702	10	1	1,713
	r –											
TOTAL ARRESTS	668	18	1	687	1,186	19	3	1,208	2,697	29	7	2,733

		MO	RGAN		Μ	UHL	ENBEI	RG		NE	LSON	
GROUP-A	ADULT	JUV	UNK	TOTAL	ADULT	JUV	UNK	TOTAL	ADULT	JUV	UNK	TOTAL
Animal Cruelty	7	0	0	7	2	0	0	2	0	0	0	0
Arson	0	0	0	0	0	0	0	0	4	0	0	4
Assault Offenses	61	4	0	65	263	3	4	270	348	5	3	356
Bribery	0	0	0	0	0	0	0	0	1	0	0	1
Burglary/Breaking and Entering	4	2	0	6	19	0	0	19	59	8	0	67
Counterfeiting/Forgery	5	0	0	5	9	0	0	9	132	0	6	138
Destruction/Damage/Vandalism Of	_	0	0	-	25	0	0	25	50	~	0	(2)
Property	5	0	0	5	25	0	0	25	58	5	0	63
Drug/Narcotic Offenses	114	0	0	114	525	6	0	531	971	17	1	989
Extortion/Blackmail	0	0	0	0	0	0	0	0	0	0	0	0
Fraud Offenses	13	0	0	13	12	0	0	12	65	0	3	68
Gambling Offenses	0	0	0	0	0	0	0	0	0	0	0	0
Homicide Offenses	4	0	0	4	1	0	0	1	4	0	0	4
Human Trafficking	0	0	0	0	0	0	0	0	0	0	0	0
Kidnapping/Abduction	1	0	0	1	2	0	0	2	17	0	0	17
Larceny/Theft Offenses	28	1	0	29	247	2	2	251	479	14	5	498
Motor Vehicle Theft	3	0	0	3	13	0	0	13	18	3	0	21
Pornography/Obscene Material	0	0	0	0	5	0	0	5	108	0	0	108
Prostitution Offenses	0	0	0	0	2	0	0	2	0	0	0	0
Robbery	0	0	0	0	0	0	0	0	17	0	0	17
Sex Offenses, Forcible	1	0	0	1	4	1	0	5	28	0	0	28
Sex Offenses, Nonforcible	1	0	0	1	1	1	0	2	2	0	0	2
Stolen Property Offenses	6	0	0	(	22	0	0	22	50	2	0	(1
(Receiving, etc.)	6	0	0	6	32	0	0	32	59	2	0	61
Weapon Law Violations	8	0	0	8	29	0	0	29	54	0	0	54
TOTAL GROUP-A ARRESTS	261	7	0	268	1,191	13	6	1,210	2,424	54	18	2,496
GROUP-B										•		
Curfew/Loitering/Vagrancy	0	0	0	0	0	0	0	0	4	1	0	5
Disorderly Conduct	7	1	0	8	27	0	0	27	90	2	1	93
Driving Under the Influence	102	0	0	102	268	1	0	269	282	2	0	284
Drunkenness	44	0	0	44	140	0	0		142	3	1	
Family Offenses (Non-Violent)	14	0	0	44 14	27	0	0	140 27	55	0	0	146 55
•			-				-				-	
Liquor Law Violations	1	0	0	1	5	0	0	5	3	4	0	7
Peeping Tom	0	0	0	0	0	0	0	0	0	0	0	0
Runaway	0	0	0	0	0	0	0	0	0	0	0	0
Trespass of Real Property	5	0	0	5	43	0	1	44	53	0	0	53
All Other Offenses	462	1	0	463	1,122	9	9	1,140	1,210	5	11	1,226
TOTAL GROUP-B ARRESTS	635	2	0	637	1,632	10	10	1,652	1,839	17	13	1,869
TOTAL ARRESTS	896	9	0	905	2,823	23	16	2,862	4,263	71	31	4,365
IOTAL ARREDIS	070	,	U	905	2,023	23	10	2,002	7,203	11	51	4,305

		NICH	IOLAS	5		0	HIO			OLI	OHAM	
GROUP-A	ADULT	JUV	UNK	TOTAL	ADULT	JUV	UNK	TOTAL	ADULT	JUV	UNK	TOTAL
Animal Cruelty	0	0	0	0	33	0	0	33	0	0	0	0
Arson	0	0	0	0	0	0	0	0	1	0	0	1
Assault Offenses	54	0	0	54	314	33	1	348	234	36	1	271
Bribery	2	0	0	2	1	0	0	1	0	1	0	1
Burglary/Breaking and Entering	6	0	0	6	49	0	0	49	39	1	0	40
Counterfeiting/Forgery	45	0	0	45	78	0	0	78	12	0	0	12
Destruction/Damage/Vandalism Of	-	0	0	~	100	1	0	100	24	0	1	42
Property	5	0	0	5	108	1	0	109	34	8	1	43
Drug/Narcotic Offenses	99	3	0	102	1,294	16	0	1,310	842	70	2	914
Extortion/Blackmail	0	0	0	0	0	0	0	0	0	0	0	0
Fraud Offenses	4	0	0	4	15	0	0	15	22	0	0	22
Gambling Offenses	0	0	0	0	0	0	0	0	0	0	0	0
Homicide Offenses	1	0	0	1	4	0	0	4	12	0	0	12
Human Trafficking	0	0	0	0	0	0	0	0	0	0	0	0
Kidnapping/Abduction	2	0	0	2	11	0	0	11	8	0	0	8
Larceny/Theft Offenses	43	0	1	44	210	2	1	213	150	1	5	156
Motor Vehicle Theft	1	0	0	1	15	1	0	16	6	0	0	6
Pornography/Obscene Material	1	0	0	1	1	2	0	3	15	9	0	24
Prostitution Offenses	0	0	0	0	0	0	0	0	0	0	0	0
Robbery	1	0	0	1	1	0	0	1	8	4	0	12
Sex Offenses, Forcible	14	0	0	14	68	2	0	70	17	1	0	18
Sex Offenses, Nonforcible	0	0	0	0	0	0	0	0	1	0	0	1
Stolen Property Offenses	14	0	0	14	38	0	0	20	45	1	0	16
(Receiving, etc.)	14	0	0	14	38	0	0	38	43	1	0	46
Weapon Law Violations	9	0	0	9	53	2	0	55	37	0	0	37
TOTAL GROUP-A ARRESTS	301	3	1	305	2,293	59	2	2,354	1,483	132	9	1,624
GROUP-B												
Curfew/Loitering/Vagrancy	0	0	0	0	0	0	0	0	1	0	0	1
Disorderly Conduct	7	0	0	7	42	45	0	87	37	29	0	66
Driving Under the Influence	, 97	1	0	98	276	3	0	279	223	1	1	225
Drunkenness	46	1	0	47	56	2	0	58	127	5	0	132
Family Offenses (Non-Violent)	43	0	1	44	50	0	0	50	67	0	0	67
Liquor Law Violations	0	2	0	2	0	0	0	0	42	11	0	53
Peeping Tom	0	0	0	0	0	0	0	0	0	0	0	0
Runaway	0	0	0	0	0	0	0	0	1	1	0	2
Trespass of Real Property	4	0	0	4	29	0	0	29	40	6	1	47
All Other Offenses	224	1	0	225	873	6	1	29 880	831	30	1 14	875
TOTAL GROUP-B ARRESTS	421	5		427		0 56				<b>83</b>	14 16	
101AL GROUP-D AKKESIS	421	5	1	427	1,326	50	1	1,383	1,369	03	10	1,468
					_							
TOTAL ARRESTS	722	8	2	732	3,619	115	3	3,737	2,852	215	25	3,092

		0	VEN			OW	SLEY			PEND	LETO	N
GROUP-A	ADULT	JUV	UNK	TOTAL	ADULT	JUV	UNK	TOTAL	ADULT	JUV	UNK	TOTAL
Animal Cruelty	0	0	0	0	0	0	0	0	1	0	0	1
Arson	0	0	0	0	0	0	0	0	0	1	0	1
Assault Offenses	50	3	0	53	119	8	0	127	50	11	0	61
Bribery	0	0	0	0	0	0	0	0	0	0	0	0
Burglary/Breaking and Entering	7	1	0	8	24	0	0	24	4	1	0	5
Counterfeiting/Forgery	0	0	0	0	6	0	0	6	13	0	0	13
Destruction/Damage/Vandalism Of			0				0		-		0	
Property	3	1	0	4	34	2	0	36	5	0	0	5
Drug/Narcotic Offenses	90	3	0	93	234	0	1	235	107	9	0	116
Extortion/Blackmail	0	0	0	0	0	0	0	0	0	0	0	0
Fraud Offenses	1	0	0	1	5	0	1	6	3	0	0	3
Gambling Offenses	0	0	0	0	0	0	0	0	0	0	0	0
Homicide Offenses	0	0	0	0	4	0	0	4	0	0	0	0
Human Trafficking	0	0	0	0	0	0	0	0	0	0	0	0
Kidnapping/Abduction	0	0	0	0	3	1	0	4	4	0	0	4
Larceny/Theft Offenses	11	0	0	11	67	2	1	70	63	1	1	65
Motor Vehicle Theft	0	0	0	0	4	3	0	7	3	0	0	3
Pornography/Obscene Material	2	0	0	2	0	0	0	0	19	0	0	19
Prostitution Offenses	0	0	0	0	0	0	0	0	0	0	0	0
Robbery	0	0	0	0	6	0	0	6	0	0	0	0
Sex Offenses, Forcible	3	2	0	5	0	0	0	0	9	3	0	12
Sex Offenses, Nonforcible	1	0	0	1	0	0	0	0	0	0	0	0
Stolen Property Offenses			-		-	-		-	-	-		
(Receiving, etc.)	1	0	0	1	28	0	0	28	7	0	0	7
Weapon Law Violations	5	0	0	5	16	2	0	18	2	1	0	3
TOTAL GROUP-A ARRESTS	174	10	0	184	550	18	3	571	290	27	1	318
GROUP-B						•						
	0	0	0	0	0	0	0	0	0	0	0	0
Curfew/Loitering/Vagrancy	-	-	-	-	-	-	-	-	-	-		0
Disorderly Conduct	8	0	0	8	36	1	1	38	14	5	0	19
Driving Under the Influence	53	0	0	53	72	0	0	72	42	0	0	42
Drunkenness	23	0	0	23	114	2	1	117	28	4	0	32
Family Offenses (Non-Violent)	5	0	0	5	9	0	0	9	7	0	0	7
Liquor Law Violations	0	0	0	0	0	0	0	0	1	1	0	2
Peeping Tom	0	0	0	0	0	0	0	0	0	0	0	0
Runaway	0	0	0	0	0	0	0	0	0	0	0	0
Trespass of Real Property	2	0	0	2	16	1	0	17	6	1	0	7
All Other Offenses	193	3	1	197	275	2	3	280	313	10	5	328
TOTAL GROUP-B ARRESTS	284	3	1	288	522	6	5	533	411	21	5	437
TOTAL ARRESTS	458	13	1	472	1,072	24	8	1,104	701	48	6	755

		PE	RRY			P	KE			POV	VELL	
GROUP-A	ADULT	JUV	UNK	TOTAL	ADULT	JUV	UNK	TOTAL	ADULT	JUV	UNK	TOTAL
Animal Cruelty	6	0	0	6	4	0	1	5	18	0	0	18
Arson	0	0	0	0	3	0	0	3	0	0	0	0
Assault Offenses	234	6	0	240	447	5	19	471	119	13	0	132
Bribery	0	0	0	0	0	0	0	0	0	0	0	0
Burglary/Breaking and Entering	34	0	0	34	77	0	0	77	14	0	0	14
Counterfeiting/Forgery	68	0	0	68	79	0	0	79	7	0	0	7
Destruction/Damage/Vandalism Of	20	0	1	20	07	-	2	100	20	-	0	22
Property	38	0	1	39	97	2	3	102	20	3	0	23
Drug/Narcotic Offenses	884	4	0	888	1,161	10	7	1,178	376	4	0	380
Extortion/Blackmail	0	0	0	0	1	0	0	1	0	0	0	0
Fraud Offenses	26	0	0	26	38	0	1	39	5	0	0	5
Gambling Offenses	0	0	0	0	0	0	0	0	0	0	0	0
Homicide Offenses	6	0	0	6	2	0	0	2	1	0	0	1
Human Trafficking	0	0	0	0	0	0	0	0	0	0	0	0
Kidnapping/Abduction	1	0	0	1	6	0	1	7	1	0	0	1
Larceny/Theft Offenses	306	7	0	313	585	14	7	606	71	3	0	74
Motor Vehicle Theft	3	1	0	4	18	0	0	18	4	0	0	4
Pornography/Obscene Material	10	0	0	10	0	0	0	0	10	0	0	10
Prostitution Offenses	0	0	0	0	2	0	0	2	1	0	0	1
Robbery	67	0	0	67	6	0	0	6	3	0	0	3
Sex Offenses, Forcible	25	0	0	25	5	1	0	6	4	3	0	7
Sex Offenses, Nonforcible	18	0	0	18	0	0	0	0	3	0	0	3
Stolen Property Offenses	15	0	0	15	10	0	2	50	0	0	0	0
(Receiving, etc.)	15	0	0	15	48	0	2	50	9	0	0	9
Weapon Law Violations	16	0	0	16	30	0	0	30	6	0	0	6
TOTAL GROUP-A ARRESTS	1,757	18	1	1,776	2,609	32	41	2,682	672	26	0	698
GROUP-B												
Curfew/Loitering/Vagrancy	0	0	0	0	0	0	0	0	0	0	0	0
Disorderly Conduct	66	2	0	68	119	0	1	120	13	4	0	17
Driving Under the Influence	255	1	0	256	458	1	1	460	89	0	0	89
Drunkenness	356	3	1	360	550	4	2	556	98	4	0	102
Family Offenses (Non-Violent)	21	0	0	21	39	0	0	39	43	0	0	43
Liquor Law Violations	6	3	0	9	30	0	1	31	15	0	0	1
Peeping Tom	0	0	0	0	0	0	0	0	0	0	0	0
Runaway	0	0	0	0	1	0	1	2	0	0	0	0
Trespass of Real Property	34	0	0	34	118	2	3	123	17	0	1	18
All Other Offenses	2,149	3	8	2,160	3,890	24	31	3,945	822	6	2	830
TOTAL GROUP-B ARRESTS	2,149	12	9	2,908	5,205	31	40	5,276	1,083	14	3	1,100
TOTAL OROUT D ARRESTS	2,007	14	,	2,700	3,203	51	ΨV	3,210	1,005	14	3	1,100
TOTAL ARRESTS	4,644	30	10	4,684	7,814	63	81	7,958	1,755	40	3	1,798
		Ĺ				ĺ						

	PULASKI					ROBE	RTSO	N	R	OCK	CASTI	LE
GROUP-A	ADULT	JUV	UNK	TOTAL	ADULT	JUV	UNK	TOTAL	ADULT	JUV	UNK	TOTAL
Animal Cruelty	5	0	0	5	0	0	0	0	3	0	0	3
Arson	7	0	0	7	0	0	0	0	0	0	0	0
Assault Offenses	273	5	0	278	7	0	0	7	228	7	3	238
Bribery	1	0	0	1	0	0	0	0	2	0	0	2
Burglary/Breaking and Entering	92	0	0	92	1	0	0	1	34	0	0	34
Counterfeiting/Forgery	147	0	0	147	0	0	0	0	21	0	0	21
Destruction/Damage/Vandalism Of	40	0	1	41		0	0	•	47	1	0	40
Property	40	0	1	41	2	0	0	2	47	1	0	48
Drug/Narcotic Offenses	847	10	0	857	7	0	0	7	747	8	0	755
Extortion/Blackmail	0	0	0	0	0	0	0	0	0	0	0	0
Fraud Offenses	69	0	0	69	1	0	0	1	36	0	0	36
Gambling Offenses	5	0	0	5	0	0	0	0	4	0	0	4
Homicide Offenses	6	0	0	6	0	0	0	0	0	0	0	0
Human Trafficking	0	0	0	0	0	0	0	0	0	0	0	0
Kidnapping/Abduction	15	0	0	15	0	0	0	0	4	0	0	4
Larceny/Theft Offenses	504	10	2	516	4	0	0	4	110	1	0	111
Motor Vehicle Theft	8	0	0	8	0	0	0	0	11	0	0	11
Pornography/Obscene Material	25	0	0	25	0	0	0	0	2	0	0	2
Prostitution Offenses	0	0	0	0	0	0	0	0	0	0	0	0
Robbery	13	0	0	13	0	0	0	0	4	0	0	4
Sex Offenses, Forcible	9	0	0	9	0	0	0	0	4	0	0	4
Sex Offenses, Nonforcible	9	0	0	9	0	0	0	0	0	0	0	0
Stolen Property Offenses	70		0			0	0		21	1	0	
(Receiving, etc.)	70	4	0	74	1	0	0	1	31	1	0	32
Weapon Law Violations	50	3	0	53	0	0	0	0	32	1	0	33
TOTAL GROUP-A ARRESTS	2,195	32	3	2,230	23	0	0	23	1,320	19	3	1,342
GROUP-B												
Curfew/Loitering/Vagrancy	0	0	0	0	0	0	0	0	0	0	0	0
Disorderly Conduct	53	1	0	54	3	0	0	3	53	0	1	54
Driving Under the Influence	337	1	0	338	5	0	0	5	192	3	0	195
Drunkenness	378	2	0	380	9	0	0	<u> </u>	218	0	1	219
Family Offenses (Non-Violent)	74	0	0	74		0	0	9 1	42	0	0	42
· · · · ·	8			8	1 0		0	0	42 0	0		
Liquor Law Violations		0	0			0					0	0
Peeping Tom	1	0	0	1	0	0	0	0	1	0	0	1
Runaway	0	2	0	2	0	0	0	0	0	0	0	0
Trespass of Real Property	71	1	0	72	1	0	0	1	48	1	0	49
All Other Offenses	2,944	16	4	2,964	40	0	0	40	1,234	8	4	1,246
TOTAL GROUP-B ARRESTS	3,866	23	4	3,893	59	0	0	59	1,788	12	6	1,806
TOTAL ARRESTS	6,061	55	7	6,123	82	0	0	82	3,108	31	9	3,148

	ROWAN					SELL		SCOTT				
GROUP-A	ADULT	JUV	UNK	TOTAL	ADULT	JUV	UNK	TOTAL	ADULT	JUV	UNK	TOTAL
Animal Cruelty	1	0	0	1	1	0	0	1	0	0	0	0
Arson	2	0	0	2	0	0	0	0	2	0	0	2
Assault Offenses	125	7	0	132	135	11	0	146	262	10	0	272
Bribery	0	0	0	0	0	0	0	0	0	0	0	0
Burglary/Breaking and Entering	28	11	0	39	11	0	0	11	52	3	0	55
Counterfeiting/Forgery	48	0	0	48	43	0	0	43	14	0	0	14
Destruction/Damage/Vandalism Of	1.6	2	0	10	11	1	0	10	50	2	0	(1
Property	16	2	0	18	11	1	0	12	58	3	0	61
Drug/Narcotic Offenses	403	4	2	409	356	2	0	358	515	3	0	518
Extortion/Blackmail	0	0	0	0	0	0	0	0	0	0	0	0
Fraud Offenses	19	0	0	19	8	0	0	8	13	0	0	13
Gambling Offenses	0	0	0	0	0	0	0	0	0	0	0	0
Homicide Offenses	1	0	0	1	3	0	0	3	3	0	0	3
Human Trafficking	0	0	0	0	0	0	0	0	0	0	0	0
Kidnapping/Abduction	3	0	0	3	1	0	0	1	4	0	0	4
Larceny/Theft Offenses	121	2	0	123	148	3	0	151	284	3	2	289
Motor Vehicle Theft	6	0	0	6	5	0	0	5	12	1	0	13
Pornography/Obscene Material	0	0	0	0	129	0	0	129	12	0	0	12
Prostitution Offenses	0	0	0	0	0	0	0	0	0	0	0	0
Robbery	1	0	0	1	1	0	0	1	17	1	0	18
Sex Offenses, Forcible	3	2	0	5	3	0	0	3	6	0	0	6
Sex Offenses, Nonforcible	1	0	0	1	3	0	0	3	3	0	0	3
Stolen Property Offenses	27		0	•		0	0	10		-	0	
(Receiving, etc.)	27	1	0	28	19	0	0	19	43	3	0	46
Weapon Law Violations	7	0	0	7	15	0	0	15	28	6	0	34
TOTAL GROUP-A ARRESTS	812	29	2	843	892	17	0	909	1,328	33	2	1,363
GROUP-B										•	-	
Curfew/Loitering/Vagrancy	0	0	0	0	0	0	0	0	4	0	0	4
Disorderly Conduct	44	2	0	46	46	1	0	47	56	2	0	58
Driving Under the Influence	241	1	0	242	118	0	0	118	221	2	0	223
Drunkenness	241	1	1	208	115	0	0	115	253	1	0	223
Family Offenses (Non-Violent)	200	0	0	208	115	0	0	115	233 59	0	0	<u> </u>
· · · · · · · · · · · · · · · · · · ·		-	-			-	-		8	0	0	
Liquor Law Violations	21	0	0	21	11	0	0	11			-	8
Peeping Tom	0	0	0	0	0	0	0	0	0	0	0	0
Runaway	0	0	0	0	0	0	0	0	0	1	0	1
Trespass of Real Property	17	0	0	17	14	0	0	14	27	0	0	27
All Other Offenses	893	10	2	905	890	10	4	904	1,266	7	1	1,274
TOTAL GROUP-B ARRESTS	1,446	14	3	1,463	1,209	11	4	1,224	1,894	13	1	1,908
TOTAL ARRESTS	2,258	43	5	2,306	2,101	28	4	2,133	3,222	46	3	3,271

		SHI	ELBY			SIM	PSON		SPENCER			
GROUP-A	ADULT	JUV	UNK	TOTAL	ADULT	JUV	UNK	TOTAL	ADULT	JUV	UNK	TOTAL
Animal Cruelty	0	0	0	0	1	0	0	1	2	0	0	2
Arson	1	0	0	1	0	0	0	0	1	0	0	1
Assault Offenses	303	56	0	359	143	4	0	147	90	11	0	101
Bribery	4	0	0	4	1	0	0	1	0	0	0	0
Burglary/Breaking and Entering	57	5	0	62	15	0	0	15	7	1	0	8
Counterfeiting/Forgery	107	0	0	107	10	0	0	10	1	0	0	1
Destruction/Damage/Vandalism Of												
Property	43	12	1	56	16	0	0	16	12	2	0	14
Drug/Narcotic Offenses	866	23	1	890	357	7	2	366	178	12	0	190
Extortion/Blackmail	0	0	0	0	0	0	0	0	0	0	0	0
Fraud Offenses	43	1	0	44	12	0	0	12	5	0	0	5
Gambling Offenses	0	0	0	0	0	0	0	0	0	0	0	0
Homicide Offenses	0	0	0	0	2	0	0	2	0	0	0	0
Human Trafficking	0	0	0	0	0	0	0	0	0	0	0	0
Kidnapping/Abduction	9	0	0	9	5	0	0	5	7	0	0	7
Larceny/Theft Offenses	433	34	1	468	106	2	0	108	43	1	0	44
Motor Vehicle Theft	8	0	0	8	3	0	0	3	2	1	0	3
Pornography/Obscene Material	14	0	0	14	0	0	0	0	0	3	0	3
Prostitution Offenses	0	0	0	0	1	0	0	1	0	0	0	0
Robbery	9	0	0	9	3	0	0	3	3	0	0	3
Sex Offenses, Forcible	12	9	0	21	13	0	0	13	0	0	0	0
Sex Offenses, Nonforcible	3	0	0	3	8	0	0	8	0	0	0	0
Stolen Property Offenses			-			-	-				-	
(Receiving, etc.)	26	8	0	34	22	0	0	22	14	3	0	17
Weapon Law Violations	25	7	0	32	24	0	0	24	22	0	0	22
TOTAL GROUP-A ARRESTS	1,963	155	3	2,121	742	13	2	757	387	34	0	421
GROUP-B		1							-	T		
Curfew/Loitering/Vagrancy	0	0	0	0	1	0	0	1	0	0	0	0
Disorderly Conduct	64	37	0	101	33	0	0	33	11	2	0	13
Driving Under the Influence	360	1	1	362	89	1	0	90	122	0	0	122
Drunkenness	119	3	1	123	67	0	0	67	47	5	2	54
Family Offenses (Non-Violent)	26	0	0	26	52	0	0	52	16	0	0	16
Liquor Law Violations	11	2	1	14	5	0	0	5	6	0	0	6
Peeping Tom	0	0	0	0	0	0	0	0	0	0	0	0
Runaway	0	0	0	0	0	0	0	0	0	0	0	0
Trespass of Real Property	31	1	0	32	14	0	0	14	8	0	0	8
All Other Offenses	1,437	43	7	1,487	915	4	1	920	291	6	0	297
TOTAL GROUP-B ARRESTS	2,048	87	10	2,145	1,176	5	1	1,182	501	13	2	516
		ļ	-		, -							
TOTAL ARRESTS	4,011	242	13	4,266	1,918	18	3	1,939	888	47	2	937

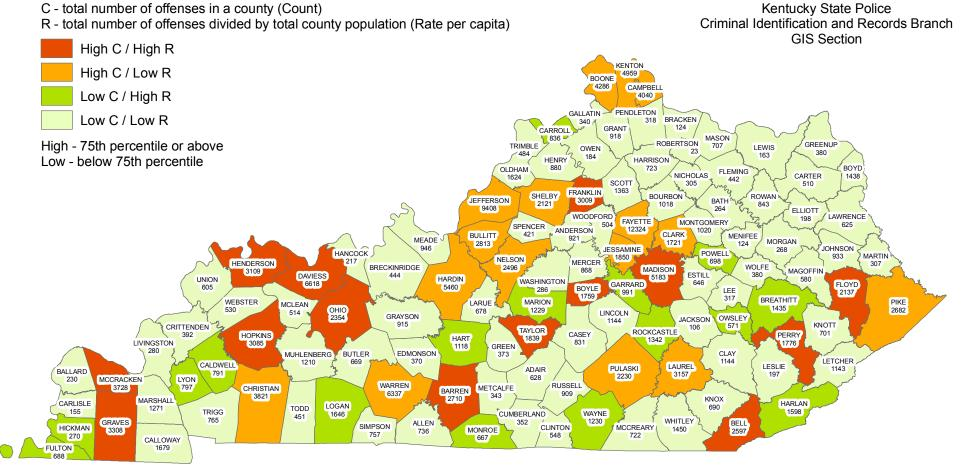
		TAY	LOR			DDD		TRIGG				
GROUP-A	ADULT	JUV	UNK	TOTAL	ADULT	JUV	UNK	TOTAL	ADULT	JUV	UNK	TOTAL
Animal Cruelty	1	0	0	1	2	0	0	2	1	0	0	1
Arson	0	0	0	0	1	0	0	1	1	3	0	4
Assault Offenses	231	2	1	234	68	4	0	72	141	10	0	151
Bribery	2	0	0	2	1	0	0	1	0	0	0	0
Burglary/Breaking and Entering	109	0	0	109	13	4	0	17	16	17	0	33
Counterfeiting/Forgery	85	0	0	85	50	0	0	50	6	0	0	6
Destruction/Damage/Vandalism Of	2		0		1.5		0			0	0	•••
Property	63	1	0	64	15	1	0	16	21	8	0	29
Drug/Narcotic Offenses	716	20	6	742	216	1	0	217	330	13	0	343
Extortion/Blackmail	0	0	0	0	0	0	0	0	0	0	0	0
Fraud Offenses	50	0	0	50	2	0	0	2	24	15	0	39
Gambling Offenses	0	0	0	0	0	0	0	0	0	0	0	0
Homicide Offenses	7	0	0	7	0	0	0	0	2	0	0	2
Human Trafficking	0	0	0	0	0	0	0	0	0	0	0	0
Kidnapping/Abduction	9	0	0	9	0	0	0	0	3	0	0	3
Larceny/Theft Offenses	398	8	0	406	45	2	0	47	80	6	1	87
Motor Vehicle Theft	12	0	0	12	4	0	0	4	4	2	0	6
Pornography/Obscene Material	1	3	0	4	0	0	0	0	4	13	0	17
Prostitution Offenses	0	0	0	0	0	0	0	0	2	0	0	2
Robbery	11	0	0	11	2	0	0	2	2	0	0	2
Sex Offenses, Forcible	13	5	0	18	6	0	0	6	7	0	0	7
Sex Offenses, Nonforcible	7	5	0	12	0	0	0	0	0	0	0	0
Stolen Property Offenses			0			0	0				0	
(Receiving, etc.)	31	0	0	31	9	0	0	9	21	2	0	23
Weapon Law Violations	42	0	0	42	5	0	0	5	10	0	0	10
TOTAL GROUP-A ARRESTS	1,788	44	7	1,839	439	12	0	451	675	89	1	765
GROUP-B		_										
Curfew/Loitering/Vagrancy	0	0	0	0	0	0	0	0	0	0	0	0
Disorderly Conduct	34	0	0	34	5	1	0	6	29	4	0	33
Driving Under the Influence	164	2	0	166	49	0	0	49	156	0	0	156
Drunkenness	160	2	0	162	25	1	0	26	101	4	1	106
Family Offenses (Non-Violent)	43	0	0	43	17	0	0	17	21	0	0	21
Liquor Law Violations	1	0	0	1	3	0	0	3	5	1	0	6
Peeping Tom	0	0	0	0	0	0	0	0	0	0	0	0
Runaway	0	0	0	0	0	0	0	0	0	0	0	0
Trespass of Real Property	44	1	0	45	6	0	0	6	14	1	0	15
All Other Offenses	1,782	19	2	1,803	276	2	0	278	341	9	1	351
TOTAL GROUP-B ARRESTS	2,228	24	2	2,254	381	4	0	385	667	19	2	688
TOTAL ARRESTS	4,016	68	9	4,093	820	16	0	836	1,342	108	3	1,453

		MBLE			ION		WARREN					
GROUP-A	ADULT	JUV	UNK	TOTAL	ADULT	JUV	UNK	TOTAL	ADULT	JUV	UNK	TOTAL
Animal Cruelty	0	0	0	0	4	0	0	4	7	0	0	7
Arson	0	0	0	0	0	1	0	1	8	1	0	9
Assault Offenses	56	28	2	86	165	0	0	165	1,030	23	5	1,058
Bribery	0	0	0	0	0	0	0	0	3	0	0	3
Burglary/Breaking and Entering	13	0	0	13	10	0	0	10	126	21	0	147
Counterfeiting/Forgery	1	0	0	1	7	0	0	7	285	0	0	285
Destruction/Damage/Vandalism Of	11	7	0	10	12	2	0	15	1.00	4	1	171
Property	11		0	18	13	2	0	15	166	4	1	171
Drug/Narcotic Offenses	248	15	0	263	168	1	0	169	2,612	51	6	2,669
Extortion/Blackmail	0	0	0	0	0	0	0	0	0	0	0	0
Fraud Offenses	2	0	0	2	2	0	0	2	108	1	0	109
Gambling Offenses	0	0	0	0	0	0	0	0	0	0	0	0
Homicide Offenses	0	0	0	0	2	0	0	2	8	0	0	8
Human Trafficking	0	0	0	0	0	0	0	0	6	0	0	6
Kidnapping/Abduction	3	0	0	3	3	0	0	3	18	0	0	18
Larceny/Theft Offenses	16	2	0	18	198	0	0	198	1,299	73	5	1,377
Motor Vehicle Theft	3	1	0	4	3	2	0	5	25	2	0	27
Pornography/Obscene Material	36	0	0	36	1	1	0	2	38	1	0	39
Prostitution Offenses	3	0	0	3	0	0	0	0	4	0	0	4
Robbery	0	0	0	0	0	0	0	0	50	2	0	52
Sex Offenses, Forcible	21	8	0	29	0	0	0	0	53	0	0	53
Sex Offenses, Nonforcible	2	0	0	2	2	0	0	2	6	0	0	6
Stolen Property Offenses	4	0	0		0	0	0	0	117	7	0	104
(Receiving, etc.)	4	0	0	4	8	0	0	8	117	/	0	124
Weapon Law Violations	2	0	0	2	12	0	0	12	163	2	0	165
TOTAL GROUP-A ARRESTS	421	61	2	484	598	7	0	605	6,132	188	17	6,337
CROUR R												
GROUP-B	0			0	0		0	0	1	0	0	4
Curfew/Loitering/Vagrancy	0	0	0	0	0	0	0	0	4	0	0	4
Disorderly Conduct	7	0	0	7	9	0	1	10	275	6	1	282
Driving Under the Influence	30	0	0	30	60	1	0	61	969	6	4	979
Drunkenness	9	0	0	9	23	0	0	23	1,089	11	3	1,103
Family Offenses (Non-Violent)	18	0	0	18	10	0	0	10	193	0	0	193
Liquor Law Violations	1	1	0	2	6	0	0	6	61	6	0	67
Peeping Tom	0	0	0	0	0	0	0	0	2	0	0	2
Runaway	0	0	0	0	0	0	0	0	0	7	0	7
Trespass of Real Property	7	0	0	7	12	1	1	14	128	4	1	133
All Other Offenses	272	18	1	291	449	4	0	453	5,664	41	14	5,719
TOTAL GROUP-B ARRESTS	344	19	1	364	569	6	2	577	8,385	81	23	8,489
TOTAL ARRESTS	765	80	3	848	1,167	13	2	1,182	14,517	269	40	14,826

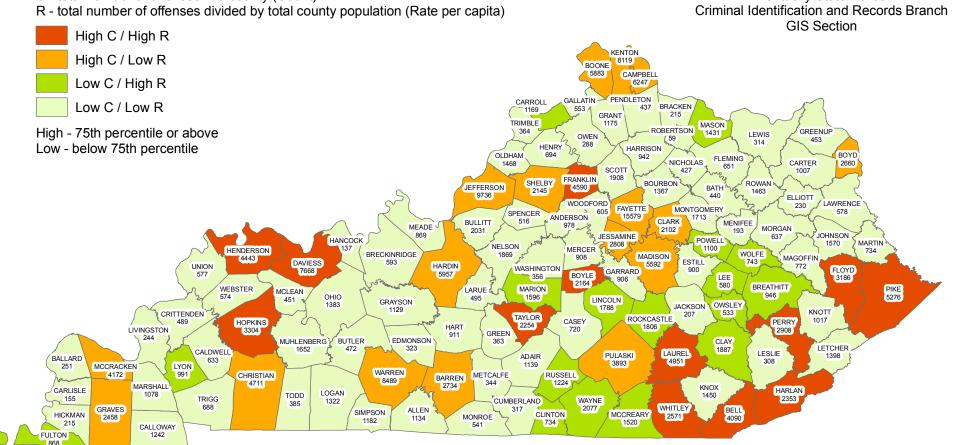
	v	VASH	INGTO	DN		WA	YNE		WEBSTER			
GROUP-A	ADULT	JUV	UNK	TOTAL	ADULT	JUV	UNK	TOTAL	ADULT	JUV	UNK	TOTAL
Animal Cruelty	1	0	0	1	2	0	0	2	1	0	0	1
Arson	0	0	0	0	4	0	0	4	0	0	0	0
Assault Offenses	57	2	0	59	212	41	1	254	112	0	0	112
Bribery	0	0	0	0	0	0	0	0	0	0	0	0
Burglary/Breaking and Entering	9	0	0	9	55	3	0	58	14	2	2	18
Counterfeiting/Forgery	3	0	0	3	18	0	0	18	14	0	0	14
Destruction/Damage/Vandalism Of	1.4	1	1	16	50	0	0	70	0	0	0	0
Property	14	1	1	16	59	0	0	59	9	0	0	9
Drug/Narcotic Offenses	111	0	1	112	511	5	1	517	232	0	2	234
Extortion/Blackmail	0	0	0	0	0	0	0	0	0	0	0	0
Fraud Offenses	6	0	0	6	19	1	0	20	8	0	0	8
Gambling Offenses	0	0	0	0	0	0	0	0	0	0	0	0
Homicide Offenses	3	0	0	3	4	0	0	4	0	0	0	0
Human Trafficking	0	0	0	0	0	0	0	0	0	0	0	0
Kidnapping/Abduction	3	0	0	3	3	0	0	3	7	0	0	7
Larceny/Theft Offenses	34	1	0	35	207	3	1	211	89	4	0	93
Motor Vehicle Theft	3	1	0	4	15	0	0	15	1	0	0	1
Pornography/Obscene Material	0	0	0	0	1	0	0	1	0	0	0	0
Prostitution Offenses	0	0	0	0	1	0	0	1	0	0	0	0
Robbery	7	0	0	7	0	0	0	0	1	0	0	1
Sex Offenses, Forcible	2	2	0	4	1	0	0	1	2	0	0	2
Sex Offenses, Nonforcible	0	0	0	0	0	0	0	0	0	0	0	0
Stolen Property Offenses		0				4				0	0	
(Receiving, etc.)	7	0	0	7	33	4	0	37	14	0	0	14
Weapon Law Violations	14	3	0	17	23	1	1	25	16	0	0	16
TOTAL GROUP-A ARRESTS	274	10	2	286	1,168	58	4	1,230	520	6	4	530
	•											
GROUP-B	0	0	0	0	0	0	0	0	0		0	0
Curfew/Loitering/Vagrancy	0	0	0	0	0	0	0	0	0	0	0	0
Disorderly Conduct	4	0	0	4	26	15	0	41	14	1	0	15
Driving Under the Influence	36	1	0	37	119	0	0	119	93	0	0	93
Drunkenness	28	0	0	28	143	2	0	145	53	1	0	54
Family Offenses (Non-Violent)	11	0	0	11	42	0	0	42	6	0	0	6
Liquor Law Violations	6	0	0	6	4	12	0	16	1	0	0	1
Peeping Tom	0	0	0	0	0	0	0	0	0	0	0	0
Runaway	0	0	0	0	0	0	0	0	0	0	0	0
Trespass of Real Property	12	0	0	12	35	5	0	40	12	1	0	13
All Other Offenses	255	2	1	258	1,623	47	4	1,674	391	1	0	392
TOTAL GROUP-B ARRESTS	352	3	1	356	1,992	81	4	2,077	570	4	0	574
	<u> </u>									1		
TOTAL ARRESTS	626	13	3	642	3,160	139	8	3,307	1,090	10	4	1,104

	WHITLEY					)LFE		WOODFORD				
GROUP-A	ADULT	JUV	UNK	TOTAL	ADULT	JUV	UNK	TOTAL	ADULT	JUV	UNK	TOTAL
Animal Cruelty	1	0	0	1	0	0	0	0	0	0	0	0
Arson	1	1	0	2	0	0	0	0	0	0	0	0
Assault Offenses	280	23	0	303	79	15	2	96	80	0	0	80
Bribery	0	0	0	0	1	0	0	1	0	0	0	0
Burglary/Breaking and Entering	30	3	0	33	6	0	0	6	7	3	0	10
Counterfeiting/Forgery	10	0	0	10	6	0	0	6	6	0	0	6
Destruction/Damage/Vandalism Of	60	2	0	(2)	10	2	0	1.5	0		0	10
Property	60	3	0	63	12	3	0	15	8	2	0	10
Drug/Narcotic Offenses	748	10	0	758	155	1	0	156	317	9	0	326
Extortion/Blackmail	1	0	0	1	0	0	0	0	0	0	0	0
Fraud Offenses	17	0	0	17	20	0	0	20	8	0	0	8
Gambling Offenses	0	0	0	0	0	0	0	0	0	0	0	0
Homicide Offenses	3	0	0	3	5	0	0	5	0	0	0	0
Human Trafficking	0	0	0	0	0	0	0	0	0	0	0	0
Kidnapping/Abduction	1	1	0	2	1	0	0	1	4	0	0	4
Larceny/Theft Offenses	146	4	0	150	43	0	1	44	41	0	0	41
Motor Vehicle Theft	22	0	0	22	0	0	0	0	1	0	0	1
Pornography/Obscene Material	0	0	0	0	0	0	0	0	0	0	0	0
Prostitution Offenses	0	0	0	0	0	0	0	0	0	0	0	0
Robbery	5	0	0	5	0	0	0	0	0	0	0	0
Sex Offenses, Forcible	5	0	0	5	7	1	0	8	5	0	0	5
Sex Offenses, Nonforcible	1	0	0	1	0	0	0	0	0	0	0	0
Stolen Property Offenses	35	0	1	36	11	0	0	11	7	0	0	7
(Receiving, etc.)	55	0	1	30	11	0	0		/	0	0	/
Weapon Law Violations	36	2	0	38	8	3	0	11	6	0	0	6
TOTAL GROUP-A ARRESTS	1,402	47	1	1,450	354	23	3	380	490	14	0	504
GROUP-B												
Curfew/Loitering/Vagrancy	0	0	0	0	0	0	0	0	1	0	0	1
Disorderly Conduct	91	21	-	112	8		0	-	7	-	0	7
			0			0	-	8		0	-	
Driving Under the Influence	213	1 9	0	214	55	0	0	55 91	175	1	0	176
Drunkenness	322		1	332	77	4	0	81	108	0	0	108
Family Offenses (Non-Violent)	31	0	0	31	15	0	0	15	22		0	22
Liquor Law Violations	17	0	0	17	0	0	0	0	4	0	0	4
Peeping Tom	0	0	0	0	1	0	0	1	0	0	0	0
Runaway	0	3	0	3	0	0	0	0	0	0	0	0
Trespass of Real Property	69	1	0	70	11	0	0	11	5	0	0	5
All Other Offenses	1,761	22	9	1,792	569	1	2	572	278	4	0	282
TOTAL GROUP-B ARRESTS	2,504	57	10	2,571	736	5	2	743	600	5	0	605
	2.007	10.4	11	4.021	1 000	20	_	1.100	1 000	10	•	1 100
TOTAL ARRESTS	3,906	104	11	4,021	1,090	28	5	1,123	1,090	19	0	1,109

GROUP-A	County Not Indicated On Arresting Document								
GROUPA	Adult	Juvenile	Unknown	Total					
Animal Cruelty	0	0	0	0					
Arson	0	0	0	0					
Assault Offenses	8	5	1	14					
Bribery	0	0	0	0					
Burglary/Breaking and Entering	2	0	0	2					
Counterfeiting/Forgery	10	0	0	10					
Destruction/Damage/Vandalism Of Property	3	0	0	3					
Drug/Narcotic Offenses	9	0	2	11					
Extortion/Blackmail	0	0	0	0					
Fraud Offenses	1	0	0	1					
Gambling Offenses	0	0	0	0					
Homicide Offenses	0	0	0	0					
Human Trafficking	0	0	0	0					
Kidnapping/Abduction	0	1	0	1					
Larceny/Theft Offenses	28	0	0	28					
Motor Vehicle Theft	0	0	0	0					
Pornography/Obscene Material	0	0	0	0					
Prostitution Offenses	0	0	0	0					
Robbery	0	0	0	0					
Sex Offenses, Forcible	0	0	0	0					
Sex Offenses, Nonforcible	1	0	0	1					
Stolen Property Offenses (Receiving, etc.)	3	1	1	5					
Weapon Law Violations	0	0	0	0					
TOTAL GROUP-A ARRESTS	65	7	4	76					
GROUP-B									
Curfew/Loitering/Vagrancy	1	0	0	1					
Disorderly Conduct	1	1	0	2					
Driving Under the Influence	6	0	0	6					
Drunkenness	1	0	0	1					
Family Offenses (Non-Violent)	1	0	0	1					
Liquor Law Violations	0	0	0	0					
Peeping Tom	0	0	0	0					
Runaway	2	3	0	5					
Trespass of Real Property	2	0	0	2					
All Other Offenses	78	7	3	88					
TOTAL GROUP-B ARRESTS	92	11	3	106					



## Year 2016 Group-A Arrests by County



### C - total number of offenses in a county (Count)

Kentucky State Police

# Year 2016 **Group-B Arrests by County**



# DRUG ARRESTS

#### DRUG ARRESTS BY AREA DEVELOPMENT DISTRICT AND DRUG TYPE

AREA DEVELOPMENT DISTRICTS	OPIUM OR COCAINE AND THEIR DERIVATIVES	MARIJUANA	METH	HEROIN	OTHER DRUGS AND SYNTHETIC NARCOTICS	TOTAL DRUG LAW ARRESTS
1 - PURCHASE	175	1,494	807	21	2,693	5,190
2 - PENNYRILE	146	1,424	758	10	2,663	5,001
3 - GREEN RIVER	126	1,350	1,430	43	2,883	5,832
4 - BARREN RIVER	181	1,636	1,103	26	3,661	6,607
5 - LINCOLN TRAIL	224	1,477	832	141	2,760	5,434
6 - KIPDA	344	1,744	813	416	3,215	6,532
7 - NORTHERN KENTUCKY	453	2,419	465	1,072	4,425	8,834
8 - BUFFALO TRACE	19	179	16	34	324	572
9 - GATEWAY	25	221	83	99	602	1,030
10 - FIVCO	57	239	131	122	755	1,304
11 - BIG SANDY	87	460	192	10	2,662	3,411
12 - KENTUCKY RIVER	76	318	270	6	1,978	2,648
13 - CUMBERLAND VALLEY	94	851	1,047	25	3,899	5,916
14 - LAKE CUMBERLAND	96	760	774	70	2,198	3,898
15 - BLUEGRASS	1,106	2,835	1,237	1,187	7,136	13,501
TOTAL	3,209	17,407	9,958	3,282	41,854	75,710



#### DRUG ARRESTS BY COUNTY AND DRUG TYPE

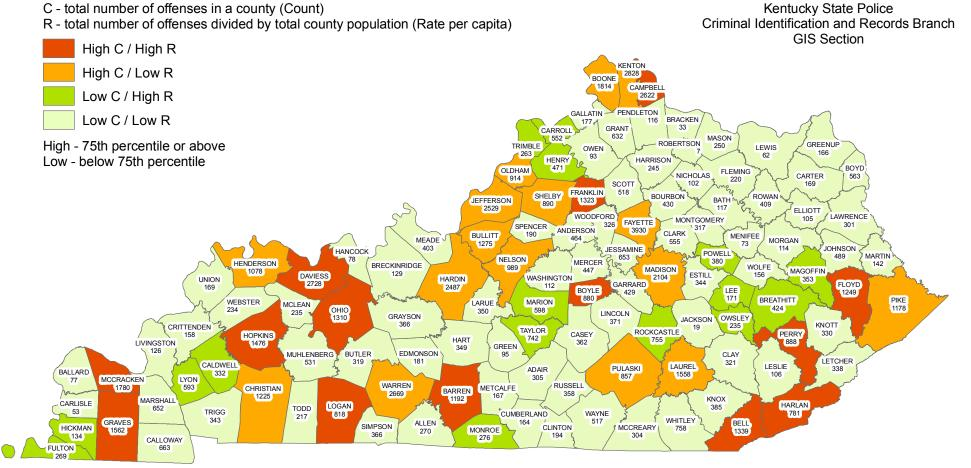
	OPIUM OR COCAINE AND THEIR				OTHER DRUGS AND SYNTHETIC	
COUNTY	DERIVATIVES	MARIJUANA	METH	HEROIN	NARCOTICS	TOTAL
ADAIR	9	80	45	1	170	305
ALLEN	7	57	75	1	130	270
ANDERSON	11	78	38	28	309	464
BALLARD	3	36	4	0	34	77
BARREN	13	242	230	5	702	1,192
BATH	1	21	1	9	85	117
BELL	38	172	331	7	791	1,339
BOONE	101	510	104	205	894	1,814
BOURBON	147	59	19	9	196	430
BOYD	25	109	41	89	299	563
BOYLE	47	135	131	74	493	880
BRACKEN	0	18	0	1	14	33
BREATHITT	42	55	35	5	287	424
BRECKINRIDGE	1	29	30	3	66	129
BULLITT	45	276	284	86	584	1,275
BUTLER	0	40	70	0	209	319
CALDWELL	4	79	81	0	168	332
CALLOWAY	29	184	95	4	351	663
CAMPBELL	114	764	32	333	1,379	2,622
CARLISLE	1	19	11	0	22	53
CARROLL	14	131	91	24	292	552
CARTER	2	45	23	10	89	169
CASEY	2	62	96	4	198	362
CHRISTIAN	79	435	125	5	581	1,225
CLARK	51	79	93	27	305	555
CLAY	2	54	57	3	205	321
CLINTON	1	43	46	1	103	194
CRITTENDEN	3	35	16	0	104	158
CUMBERLAND	8	31	25	2	98	164
DAVIESS	53	625	671	17	1,362	2,728
EDMONSON	0	42	36	0	103	181
ELLIOTT	4	15	24	3	59	105
ESTILL	3	52	67	16	206	344
FAYETTE	495	978	141	443	1,873	3,930
FLEMING	1	72	2	5	140	220
FLOYD	35	115	67	3	1,029	1,249
FRANKLIN	129	316	119	123	636	1,323
FULTON	14	96	36	2	121	269
GALLATIN	3	71	16	7	80	177
GARRARD	7	105	51	32	234	429
GRANT	12	135	79	61	345	632
GRAVES	51	391	275	2	843	1,562
GRAYSON	14	86	59	10	197	366
GREEN	0	42	7	1	45	95
GREENUP	10	32	8	19	97	166
HANCOCK	0	12	29	0	37	78
HARDIN	86	715	403	51	1,232	2,487
HARLAN	11	113	69	0	588	781
HARRISON	7	52	5	34	147	245

#### DRUG ARRESTS BY COUNTY AND DRUG TYPE

	OPIUM OR				OTHER DRUGS	
	COCAINE AND				AND	
	THEIR				SYNTHETIC	
COUNTY	DERIVATIVES	MARIJUANA	METH	HEROIN	NARCOTICS	TOTAL
HART	2	71	83	2	191	349
HENDERSON	18	323	219	23	495	1,078
HENRY	10	118	95	20	228	471
HICKMAN	3	54	23	0	54	134
HOPKINS	9	322	286	2	857	1,476
JACKSON	1	4	2	0	12	19
JEFFERSON	191	678	195	209	1,256	2,529
JESSAMINE	46	152	53	82	320	653
JOHNSON	22	63	53	3	348	489
KENTON	208	744	118	426	1,332	2,828
KNOTT	4	50	26	0	250	330
KNOX	0	42	52	0	291	385
LARUE	16	94	40	0	200	350
LAUREL	27	234	279	6	1,012	1,558
LAWRENCE	16	38	35	1	211	301
LEE	3	17	29	0	122	171
LESLIE	0	9	5	0	92	106
LETCHER	2	32	71	0	233	338
LEWIS	2	17	7	7	29	62
LINCOLN	7	84	63	26	191	371
LIVINGSTON	6	31	26	0	63	126
LOGAN	31	213	121	8	445	818
LYON	15	212	52	1	313	593
MCCRACKEN	69	557	255	12	887	1,780
MCCREARY	10	60	44	1	189	304
MCLEAN	6	56	61	0	112	235
MADISON	67	356	251	188	1,242	2,104
MAGOFFIN	4	55	25	1	268	353
MARION	40	152	79	14	313	598
MARSHALL	5	157	108	1	381	652
MARTIN	4	29	13	0	96	142
MASON	16	71	7	20	136	250
MEADE	2	82	81	16	222	403
MENIFEE	0	24	7	0	42	73
MERCER	11	91	76	36	233	447
METCALFE	2	49	28	1	87	167
MONROE	7	62	61	0	146	276
MONTGOMERY	15	40	61	43	158	317
MORGAN	2	26	3	2	81	114
MUHLENBERG	16	115	98	2	300	531
NELSON	61	289	126	46	467	989
NICHOLAS	4	26	0	2	70	102
OHIO	42	241	353	1	673	1,310
OLDHAM	11	335	69	29	470	914
OWEN	1	27	14	6	45	93
OWSLEY	2	30	48	1	154	235
PENDLETON	0	37	11	10	58	116
PERRY	23	101	15	0	749	888
PIKE	22	198	34	3	921	1,178
POWELL	4	58	70	4	244	380

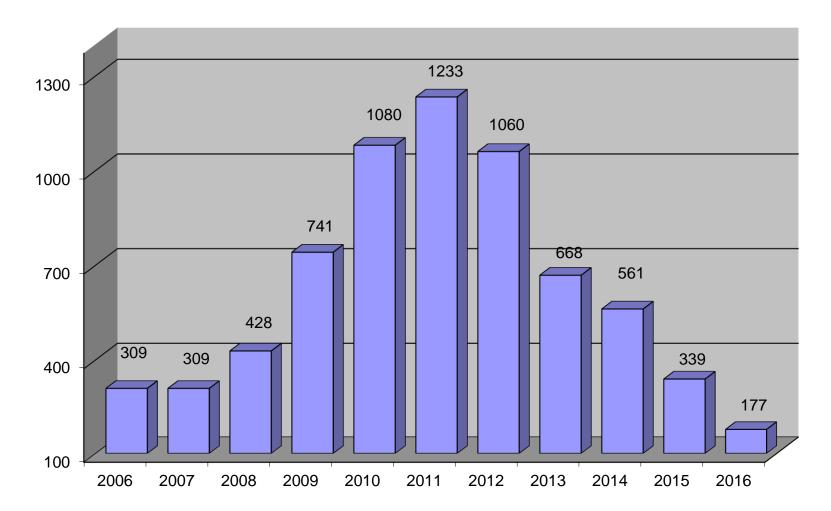
#### DRUG ARRESTS BY COUNTY AND DRUG TYPE

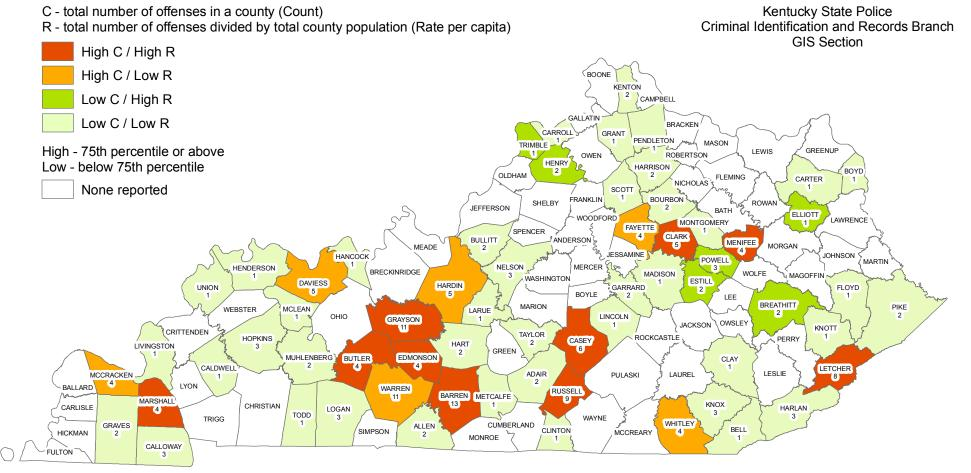
	OPIUM OR COCAINE AND THEIR				OTHER DRUGS AND SYNTHETIC	
COUNTY	DERIVATIVES	MARIJUANA	METH	HEROIN	NARCOTICS	TOTAL
PULASKI	17	158	132	18	532	857
ROBERTSON	0	1	0	1	5	7
ROCKCASTLE	1	98	133	8	515	755
ROWAN	7	110	11	45	236	409
RUSSELL	11	60	121	2	164	358
SCOTT	53	111	51	58	245	518
SHELBY	82	219	89	58	442	890
SIMPSON	21	100	51	0	194	366
SPENCER	3	66	9	7	105	190
TAYLOR	30	151	109	34	418	742
TODD	6	60	47	0	104	217
TRIGG	8	135	27	0	173	343
TRIMBLE	2	52	72	7	130	263
UNION	4	38	46	2	79	169
WARREN	98	760	348	9	1,454	2,669
WASHINGTON	4	30	14	1	63	112
WAYNE	8	73	149	6	281	517
WEBSTER	3	55	51	0	125	234
WHITLEY	14	134	124	1	485	758
WOLFE	0	24	41	0	91	156
WOODFORD	17	103	9	5	192	326
TOTAL	3,209	17,407	9,958	3,282	41,854	75,710



### Year 2016 Drug Law Arrests by County

#### Methamphetamine Lab Response for Kentucky \*Numbers Provided by EPIC, ACS Container Program, Louisville Metro Police Department 2006 - 2016 State & Local Response





### Year 2016 Methamphetamine Labs by County

# LAW ENFORCEMENT EMPLOYEES



MUNICPALITY	FULL TIME	E LAW ENFO OFFICERS	RCEMENT		L TIME CIVI EMPLOYEES		TOTAL EMPLOYEES
	MALE	FEMALE	TOTAL	MALE	FEMALE	TOTAL	2001220
ADAIRVILLE	1	0	1	0	0	0	1
ALBANY	7	0	7	0	0	0	7
ALEXANDRIA	14	2	16	0	3	3	19
ALLEN	1	0	1	0	1	1	2
ANCHORAGE	10	0	10	1	3	4	14
ASHLAND	44	1	45	2	3	5	50
AUBURN	2	0	2	0	0	0	2
AUDUBON PARK	2	0	2	0	0	0	2
AUGUSTA	3	0	3	0	0	0	3
BANCROFT	1	0	1	0	0	0	1
BARBOURVILLE	11	0	11	1	0	1	12
BARDSTOWN	22	1	23	1	1	2	25
BARDWELL	1	0	1	0	0	0	1
BEATTYVILLE	5	0	5	0	0	0	5
BEAVER DAM	5	0	5	0	0	0	5
BELLEFONTE	7	0	7	0	0	0	7
BELLEVUE	10	1	11	0	1	1	12
BENHAM	2	0	2	0	0	0	2
BENTON	8	0	8	0	0	0	8
BEREA	30	2	32	0	2	2	34
BLOOMFIELD	0	0	0	0	0	0	
BOONEVILLE	1	0	0	0	0	0	1
BOWLING GREEN	103	12	115	4	31	35	150
BRANDENBURG	5	0	5	0	0	0	
BRODHEAD	1	0	J	0	0	0	
BROOKSVILLE	1	0	1	0	0	0	
BROWNSVILLE	1		1	-	-	-	
BURGIN	3	0	3	0	0	0	3
BURKESVILLE	2	0	2	0	0	0	2
	6	0	6	3	1	4	10
BURNSIDE	5	0	5	0	1	1	6
BUTLER	1	0	1	0	0	0	1
CADIZ	8	1	9	0	1	1	10
CALVERT CITY	/	0	1	0	1	1	0
CAMPBELLSVILLE	19	1	20	0	2	2	
CANEYVILLE	1	0	1	0	0	0	
CARLISLE	6	0	6	3	3	6	
CARROLLTON	10	0	10	7	0	7	17
CATLETTSBURG	8	0	8	0	0	0	-
CAVE CITY	7	0	7	0	0	0	
CENTERTOWN	1	0	1	0	0	0	
CENTRAL CITY	12	0	12	0	0	0	
CLARKSON	2	0	2	0	0	0	
CLAY	2	0	2	0	0	0	2
CLAY CITY	4	0	4	0	0	0	4
CLINTON	4	1	5	0	0	0	5
CLOVERPORT	1	0	1	0	0	0	1
COAL RUN VILLAGE	3	0	3	0	0	0	3
COLD SPRING	9	0	9	0	0	0	9

MUNICPALITY	FULL TIME	E LAW ENFO OFFICERS	RCEMENT		L TIME CIVI EMPLOYEES		TOTAL EMPLOYEES
	MALE	FEMALE	TOTAL	MALE	FEMALE	TOTAL	
COLUMBIA	12	0	12	0	1	1	13
CORBIN	15	1	16	4	2	6	22
COVINGTON	103	5	108	1	7	8	116
CRAB ORCHARD	1	0	1	0	1	1	2
CUMBERLAND	6	0	6	0	0	0	6
CYNTHIANA	15	0	15	0	1	1	16
DANVILLE	26	3	29	1	11	12	41
DAWSON SPRINGS	5	0	5	0	1	1	6
DAYTON	11	0	11	0	1	1	12
DRY RIDGE	5	0	5	0	0	0	5
EDDYVILLE	4	1	5	0	0	0	5
EDGEWOOD	14	1	15	0	0	0	15
EDMONTON	7	0	7	0	0	0	7
ELIZABETHTOWN	44	5	49	11	7	18	67
ELKHORN	1	0	1	0	1	1	2
ELKTON	7	0	7	0	0	0	7
ELSMERE	11	2	13	0	1	1	14
EMINENCE	6	0	6	0	0	0	6
ERLANGER	36	3	39	0	1	1	40
EVARTS	1	0	1	0	0	0	1
FALMOUTH	7	0	7	0	1	1	8
FERGUSON	1	0	1	0	0	0	1
FLATWOODS	11	0	11	0	0	0	11
FLEMING-NEON	2	0	2	0	0	0	2
FLEMINGSBURG	7	0	7	0	0	0	7
FLORENCE	61	3	64	0		4	68
FRANKFORT	51	5	56	1	2	3	59
FRANKLIN	20	2	22	0	1	1	23
FT. MITCHELL	13	1	14	0		0	14
FT. THOMAS	21	0	21	0	1	1	22
FT. WRIGHT	13	0	13	0	0	0	13
FULTON	7	1	8	0	1	1	9
GAMALIEL	0	0	0	0	0	0	0
GEORGETOWN	48	3	51	8	18	26	77
GLASGOW	28	3	31	0		3	
GRAYMOOR- DEVONDALE	1	0	1	0		0	
GRAYSON	9	1	10	1	1	2	12
GREENSBURG	5	0	5	0	0	0	5
GREENUP	3	0	3	0		0	3
GREENVILLE	9	0	9	0	0	0	9
GUTHRIE	4	0	4	0		0	· · · · · · · · · · · · · · · · · · ·
HARDINSBURG	5	0	5	0		0	
HARLAN	10	0	10	1	0	1	11
HARRODSBURG	10	0	10	4	7	11	30
HARTFORD	6	0	6			0	50
HAWESVILLE	1	0	1	0		0	1
HAZARD	24	1	25	9	3	12	37

MUNICPALITY	FULL TIME	E LAW ENFO OFFICERS	RCEMENT		L TIME CIVI EMPLOYEES		TOTAL EMPLOYEES
	MALE	FEMALE	TOTAL	MALE	FEMALE	TOTAL	
HENDERSON	54	6	60	9	12	21	81
HERITAGE CREEK	0	0	0	0	0	0	0
HIGHLAND HEIGHTS	8	2	10	0	1	1	11
HILLVIEW	14	0	14	0	0	0	14
HINDMAN	1	0	1	0	0	0	1
HODGENVILLE	7	0	7	0	0	0	7
HOLLOW CREEK	0	0	0	0	0	0	0
HOPKINSVILLE	70	6	76	5	28	33	109
HORSE CAVE	3	0	3	0	0	0	3
HURSTBOURNE ACRES	5	0	5	0	0	0	5
HYDEN	1	0	1	0	1	1	2
INDEPENDENCE	27	1	28	0	2	2	30
INDIAN HILLS	7	0	7	0	0	0	7
INEZ	1	0	1	0	0	0	1
IRVINE	5	0	5	0	0	0	5
IRVINGTON	4	0	4	0	0	0	4
JACKSON	8	0	8	3	0	3	11
JAMESTOWN	4	0	4	0	0	0	4
JEFFERSONTOWN	45	4	49	2	8	10	59
JENKINS	3	0	3	0	0	0	3
JUNCTION CITY	2	0	2	0	0	0	2
KY FAIRGROUNDS	0	0	0	0	0	0	0
LACENTER	2	0	2	0	0	0	2
LAGRANGE	14	0	14	1	0	1	15
LAKESIDE PARK	9	2	11	0	1	1	12
LANCASTER	8	1	9	0		0	9
LAWRENCEBURG	13	1	14	1	7	8	22
LEBANON JCT	5	0	5	0	0	0	
LEBANON	15	0	15	5	4	9	24
LEITCHFIELD	18	0	18	0	1	1	19
LEWISBURG	1	0	1	0	0	0	1
LEWISPORT	2	0	2	0	0	0	2
LEXINGTON	497	42	539	51	36	87	626
LIBERTY	5	0	5	0		0	
LIVINGSTON	1	0	1	0		0	1
LONDON	31	1	32	0		3	35
LOUISA	6	0	6	0		0	
LOUISVILLE	1,061	180	1,241	56		246	1,487
LOYALL	2	0	2	0		0	
LUDLOW	12	0	12	1	0	1	13
LYNCH	2	0	2	0	-	0	
LYNNVIEW	3	0	3	0		0	
MADISONVILLE	44	3	47	5		11	58
MANCHESTER	13	0	13	0		0	
MARION	6	0	6	2	3	5	
MARTIN	3	0	3	1	0	1	4
MAYFIELD	19	1	20	0		2	22

MUNICPALITY	FULL TIME LAW ENFORCEMENT OFFICERS			FULI ]	TOTAL EMPLOYEES		
	MALE	FEMALE	TOTAL	MALE	FEMALE	TOTAL	
MAYSVILLE	25	0	25	3	5	8	33
MCKEE	3	0	3	0	0	0	3
MEADOWVALE	1	0	1	0	0	0	1
MIDDLESBORO	24	0	24	2	2	4	28
MILLERSBURG	1	0	1	0	0	0	1
MONTICELLO	11	0	11	0	1	1	12
MOREHEAD	20	0	20	2	7	9	29
MORGANFIELD	7	0	7	0	0	0	7
MORGANTOWN	6	0	6	0	0	0	6
MORTONS GAP	1	0	1	0	0	0	1
MT. OLIVET	0	0	0	0	0	0	0
MT. STERLING	20	0	20	0	2	2	22
MT. VERNON	7	0	7	0	0	0	7
MT. WASHINGTON	17	1	18	0	1	1	19
MULDRAUGH	3	0	3	0	0	0	3
MUNFORDVILLE	6	0	6	0	0	0	6
MURRAY	32	4	36	0	1	1	37
NEW HAVEN	1	0	1	0		0	1
NEWPORT	39	2	41	2	1	3	44
NICHOLASVILLE	52	3	55	3	6	9	64
NORTHFIELD	0	0	0	0		0	0
NORTONVILLE	0	0	0	0		0	0
OAK GROVE	12	2	14	0	-	5	19
OLIVE HILL	7	0	7	0	-	0	7
OWENSBORO	86	4	90	18	28	46	136
OWENTON	4	0	4	0		0	
OWINGSVILLE	5	0	5	0		0	
PADUCAH	65	6	71	1	7	8	79
PAINTSVILLE	10	0	10	0		0	10
PARIS	28	1	29	0	-	1	30
PARK HILLS	6	1	7	0		0	7
PEMBROKE	1	0	1	0	-	0	1
PEWEE VALLEY	1	0	1	0	-	0	
PERRYVILLE	1	0	1	0	-	0	1
PIKEVILLE	21	0	21	6		8	
PINEVILLE	5	0	5	0		0	
PIONEER VILLAGE	5	0	5	0		0	5
PIPPA PASSES	2	0	2	4	0	4	6
POWDERLY	2	0	2	0	-	0	2
PRESTONSBURG	13	0	13	0	-	0	
PRINCETON	13	0	13	0		1	15
PROSPECT	5	1	6	0		1	7
PROVIDENCE	6	0	6	0		0	6
RACELAND	6	0	6	0		0	
RADCLIFF	34	1	35	4	10	14	49
RAVENNA	2	0	2	4		0	49
RICHMOND	43	4	2 47	8	6	14	61

MUNICPALITY				TOTAL EMPLOYEES			
	MALE	FEMALE	TOTAL	MALE	FEMALE	TOTAL	2001220
RUSSELL	12	0	12	0	0	0	12
RUSSELL SPRINGS	7	2	9	0	1	1	10
RUSSELLVILLE	18	2	20	0	1	1	21
SADIEVILLE	2	0	2	0	0	0	2
SALYERSVILLE	4	0	4	0	0	0	4
SCIENCE HILL	1	0	1	0	1	1	2
SCOTTSVILLE	16	2	18	3	5	8	26
SEBREE	1	0	1	0	0	0	1
SHELBYVILLE	20	1	21	0	1	1	22
SHEPHERDSVILLE	28	1	29	0	2	2	31
SHIVELY	30	0	30	3	3	6	36
SILVER GROVE	1	0	1	0	0	0	1
SIMPSONVILLE	6	0	6	0	0	0	6
SMITHS GROVE	1	0	1	0	0	0	1
SOMERSET	31	1	32	2	2	4	36
SOUTHGATE	8	0	8	0	0	0	8
SOUTH SHORE	1	0	1	0	0	0	1
SPRINGFIELD	6	2	8	4	1	5	13
ST. MATTHEWS	31	2	33	1	5	6	
STAMPING GROUND	1	0	1	0		0	
STANFORD	12	1	13	0	0	0	
STANTON	7	0	7	0		0	
STRATHMOOR VILLAGE	5	0	5	0		0	
STURGIS	2	0	2	0		0	
TAYLOR MILL	9	2	11	0		1	12
TAYLORSVILLE	4	0	4	0		1	5
TOMPKINSVILLE	10	0	10	3		3	13
TRENTON	10	0	10	0	0	0	
UNIONTOWN	2	0	2	0	0	0	
VANCEBURG	6	0	6	0	0	0	
VERSAILLES	32	2	34	0	1	0	35
VILLA HILLS	8	0	8	0	1	0	
VINE GROVE	7	0	7	0	0	0	
WARSAW	3	0	3	0	0	0	,
WAYLAND	1	0	3	0			
WEST BUECHEL	10	1	11	0	0	0	
WEST LIBERTY		1	7	0		-	
WEST POINT	6	0	4	0		-	
WHEELWRIGHT	4	-	4	0		-	
WHITESBURG		0	1			-	
	4	1	5	0		1	6
WILDER WILLIAMSBURG	12	0	12	0		-	
	13	0	13	1	0	1	14
WILLIAMSTOWN	6	0	6	0			7
WILMORE	7	1	8	0		1	9
WINCHESTER	31	0	31	0		3	34
WOODBURN	2	0	2	0		-	
WORTHINGTON	4	0	4	0	-		-
TOTAL	4,289	365	4,654	275	554	829	5,483

#### **SHERIFF'S DEPARTMENTS**

COUNTY	FULL TIME	E LAW ENFO OFFICERS	RCEMENT		L TIME CIVI EMPLOYEES		TOTAL EMPLOYEES
	MALE	FEMALE	TOTAL	MALE	FEMALE	TOTAL	
ADAIR	6		6	0		0	6
ALLEN	16	0	16	0		2	18
ANDERSON	16	1	17	0	2	2	19
BALLARD	10	0	10	0	1	1	11
BARREN	14	1	15	2	3	5	20
BATH	5		5	0		2	7
BELL	9	0	9	12	3	15	24
BOONE	126	7	133	2	5	7	140
BOURBON	12	0	12	0	1	1	13
BOYD	27	0	27	4	0	4	31
BOYLE	12	0	12	0	1	1	13
BRACKEN	5	0	5	0	0	0	5
BREATHITT	2	0	2	0	0	0	2
BRECKINRIDGE	7	0	7	0	-	3	10
BULLITT	38	0	38	8	7	15	53
BUTLER	6	0	6	2	0	2	8
CALDWELL	8		9	0	2	2	11
CALLOWAY	15	1	16	5	9	14	30
CAMPBELL	14	0	14	1	3	4	18
CARLISLE	2	0	2	0	1	1	3
CARROLL	7	0	7	0	2	2	9
CARTER	6	0	6	3	0	3	9
CASEY	6	0	6	1	1	2	8
CHRISTIAN	28	1	29	2	5	7	36
CLARK	12	1	13	2	2	4	17
CLAY	16	0	16	0	0	0	16
CLINTON	5	0	5	1	2	3	8
CRITTENDEN	4	0	4	0	1	1	5
CUMBERLAND	4	0	4	1	1	2	6
DAVIESS	35	2	37	0	4	4	41
EDMONSON	5	0	5	0	2	2	7
ELLIOTT	1	0	1	1	1	2	3
ESTILL	4	0	4	0	2	2	6
FAYETTE	45	9	54	8	22	30	84
FLEMING	5	1	6	0	1	1	7
FLOYD	14	2	16	0	3	3	19
FRANKLIN	25	1	26	0	3	3	29
FULTON	9	1	10	0	0	0	10
GALLATIN	9	0	9	0	0	0	9
GARRARD	1	0	1	0	1	1	2
GRANT	13	0	13	0	2	2	15
GRAVES	16	0	16	0	3	3	19
GRAYSON	8	0	8	0	3	3	
GREEN	4	0	4	7	1	8	
GREENUP	14	1	15	3	0	3	18
HANCOCK	8	0	8	0		0	
HARDIN	38	4	42	3	6	9	
HARLAN	15	2	17	0	4	4	21
HARRISON	11	0	11	0	1	1	12
HART	5	1	6	3	0	3	
HENDERSON	22	0	22	0	1	1	23

#### **SHERIFF'S DEPARTMENTS**

COUNTY	FULL TIME	E LAW ENFO OFFICERS	RCEMENT		L TIME CIVI EMPLOYEES		TOTAL EMPLOYEES
	MALE	FEMALE	TOTAL	MALE	FEMALE	TOTAL	
HENRY	7	0	7	0		1	8
HICKMAN	3	0	3	0	1	1	4
HOPKINS	27	1	28	0	4	4	32
JACKSON	6	1	7	0	1	1	8
JEFFERSON	214	24	238	20	32	52	290
JESSAMINE	26	2	28	0		1	29
JOHNSON	11	0	11	0	2	2	13
KENTON	59	1	60	5	7	12	72
KNOTT	6	0	6	1	2	3	9
KNOX	5	0	5	0	1	1	6
LARUE	5	0	5	0	1	1	6
LAUREL	25	0	25	5	6	11	36
LAWRENCE	6	0	6	2	2	4	10
LEE	5	0	5	1	2	3	8
LESLIE	6	0	6	0	2	2	8
LETCHER	3	-	4	2	1	3	7
LEWIS	5		5	0	2	2	7
LINCOLN	7	0	7	0	1	1	8
LIVINGSTON	5	-	5	1	0	1	6
LOGAN	16		17	2	0	2	19
LYON	4	0	4	1	0	1	5
MADISON	28	0	28	1	2	3	31
MAGOFFIN	7	3	10	2	1	3	13
MARION	7	0	7	0	3	3	-
MARSHALL	20	0	20	0	2	2	
MARTIN	4	0	4	5	3	8	12
MASON	13	0	- 13	0		2	12
MASON	36	5	41	1	5	6	
MCCREARY	30	0	3	1	0	1	47
MCLEAN	10	0	10	0	-	8	18
MEADE	10	0	10	0		3	-
MEADE	4	-	4	0	-	0	
MERCER	8	0	4	1	0	0	4
	8	÷	8 10	0	~	1	9
METCALFE	8	2	-	0	-	3	13
MONROE	-	-	3			1	4
MONTGOMERY	15		15	0		2	
MORGAN	5		5	0		0	-
MUHLENBERG	13		13	0		2	
NELSON	25		25	0		5	
NICHOLAS	4		4	0		0	
OHIO	15	1	16	1	11	12	28
OLDHAM	12		12	0		4	16
OWEN	5		5	0		1	6
OWSLEY	3		3	0		1	4
PENDLETON	7		7	0		1	8
PERRY	10		10	0		3	
PIKE	8	0	8	2	6	8	
POWELL	3	0	3	2	0	2	5
PULASKI	32	0	32	2	6	8	40
ROBERTSON	1	0	1	0	1	1	2
ROCKCASTLE	5	0	5	0	1	1	6

#### **SHERIFF'S DEPARTMENTS**

COUNTY	FULL TIME LAW ENFORCEMENT OFFICERS				L TIME CIVI EMPLOYEES		TOTAL EMPLOYEES
	MALE	FEMALE	TOTAL	MALE	FEMALE	TOTAL	
ROWAN	11	0	11	0	2	2	13
RUSSELL	9	0	9	2	0	2	11
SCOTT	32	2	34	0	4	4	38
SHELBY	19	2	21	0	3	3	24
SIMPSON	12	0	12	2	3	5	17
SPENCER	11	0	11	0	1	1	12
TAYLOR	10	0	10	0	3	3	13
TODD	4	0	4	1	0	1	5
TRIGG	7	0	7	0	3	3	10
TRIMBLE	2	0	2	0	0	0	2
UNION	8	0	8	0	2	2	10
WARREN	38	0	38	25	24	49	87
WASHINGTON	3	2	5	0	0	0	5
WAYNE	11	1	12	1	1	2	14
WEBSTER	7	0	7	0	2	2	9
WHITLEY	13	0	13	3	3	6	19
WOLFE	2	0	2	2	1	3	5
WOODFORD	6	2	8	1	2	3	11
TOTAL	1,730	88	1,818	166	319	485	2,303

#### **COUNTY POLICE DEPARTMENTS**

COUNTY	FULL TIME LAW ENFORCEMENT OFFICERS			FULI	TOTAL EMPLOYEES		
	MALE	FEMALE	TOTAL	MALE	FEMALE	TOTAL	LIMILOTEED
CAMPBELL	29	2	31	0	1	1	32
CLAY	2	0	2	0	0	0	2
KENTON	32	1	33	0	2	2	35
MUHLENBERG	1	0	1	0	0	0	1
OLDHAM	32	0	32	0	3	3	35
TOTAL	96	3	99	0	6	6	105

#### DRUG TASK FORCES

AGENCY	FULL TIME	E LAW ENFO OFFICERS	RCEMENT	FULL TIME	TOTAL		
AGEACT	MALE	FEMALE	TOTAL	MALE	FEMALE	TOTAL	EMPLOYEES
BARREN COUNTY DRUG TASK FORCE	1	0	1	0	1	1	2
CENTRAL KENTUCKY DRUG	1	0	1	0	1	1	2
TASK FORCE	2	0	2	0	1	1	3
FIVCO F.A.D.E. DRUG TASK							
FORCE	7	0	7	0	1	1	8
LAKE CUMBERLAND DRUG TASK							
FORCE	3	0	3	0	1	1	4
UNLAWFUL NARC INVEST							
TREAT EDUCUCATION	3	0	3	0	0	0	3
GREATER HARDIN COUNTY							
NARC TASK FORCE	9	0	9	0	1	1	10
NORTHERN KENTUCKY NARC							
ENFORCEMENT	2	0	2	0	1	1	3
PENNYRILE NARCOTICS TASK							
FORCE	6	1	7	0	1	1	8
WARREN COUNTY DRUG TASK							
FORCE	1	0	1	1	0	1	2
SOUTH CENTRAL DRUG TASK							
FORCE	6	0	6	0	0	0	6
TOTAL	40	1	41	1	7	8	49

#### OTHER LAW ENFORCEMENT AGENCIES

AGENCY	FULL TIME	E LAW ENFO OFFICERS	RCEMENT	FULL TIME	TOTAL		
AGENCI	MALE	FEMALE	TOTAL	MALE	FEMALE	TOTAL	EMPLOYEES
BARKLEY REGIONAL AIRPORT	3	2	5	0	0	0	5
BLUEGRASS AIRPORT	20	0	20	7	2	9	29
CINCINNATI- NOTHERN KENTUCKY AIRPORT	45	3	48	9	10	19	67
LOUISVILLE AIRPORT POLICE	39	1	40	3	3	6	46
TOTAL	107	6	113	19	15	34	147

#### **COLLEGES / SCHOOLS / UNIVERSITIES**


AGENCY	FULL TIME	E LAW ENFO OFFICERS	RCEMENT	FULL TIME CIVILIAN EMPLOYEES			TOTAL
AGENCI	MALE	FEMALE	TOTAL	MALE	FEMALE	TOTAL	EMPLOYEES
CLARK CO. SHOOLS	4	0	4	0	0	0	4
GRAVES CO. SCHOOLS	2	0	2	0	0	0	2
EASTERN KY UNIV.	21	3	24	1	5	6	30
FAYETTE CO. SCHOOLS (DEPT OF							
LAW ENFORCEMENT)	24	5	29	4	5	9	38
JEFFERSON CO. SCHOOLS	18	2	20	2	5	7	27
KENTUCKY STATE UNIV.	7	0	7	3	3	6	13
MCCRACKEN CO. PUBLIC							
SCHOOLS	8	0	8	0	0	0	8
MONTGOMERY CO. SCHOOLS	2	0	2	1	0	1	3
MORGAN CO BOARD OF							
EDUCATION	1	0	1	0	0	0	1
MCCLEAN CO. SCHOOLS	1	0	1	0	0	0	1
NICHOLAS CO. SCHOOLS	0	0	0	0	0	0	0
MOREHEAD STATE UNIV.	15	1	16	6	3	9	25
MURRAY STATE UNIV.	15	1	16	0	0	0	16
NORTHERN KY UNIV.	15	0	15	3	2	5	20
SOUTHERN BAPTIST CAMPUS	11	0	11	5	0	5	16
TRANSYLVANIA UNIVERSITY	9	0	9	2	0	2	11
UNIV. OF KENTUCKY	48	7	55	71	35	106	161
UNIV. OF LOUISVILLE	40	4	44	7	6	13	57
WESTERN KY UNIV.	20	1	21	3	6	9	30
TOTAL	261	24	285	108	70	178	463

#### STATE AGENCIES

AGENCY	FULL TIME	FULL TIME LAW ENFORCEMENT OFFICERS			FULL TIME CIVILIAN EMPLOYEES			
AULICI	MALE	FEMALE	TOTAL	MALE	FEMALE	TOTAL	EMPLOYEES	
ABC	33	2	35	8	27	35	70	
ABC-LOUISVILLE	7	0	7	2	4	6	13	
KY DEPT OF AGRICULTURE	4	0	4	0	0	0	4	
KY DEPT OF INSURANCE FRAUD	9	1	10	1	3	4	14	
FISH & WILDLIFE	123	1	124	2	2	4	128	
KY HORSE PARK	7	2	9	0	0	0	9	
KY STATE POLICE	956	30	986	299	327	626	1,612	
OFFICE OF ATTORNEY GENERAL	37	4	41	0	3	3	44	
PARK RANGERS	40	1	41	1	1	2	43	
OFFICE OF CHARITABLE GAMING	4	1	5	4	2	6	11	
TOTAL	1,220	42	1,262	317	369	686	1,948	

	TOTAL OF ALL AGENCIES	7,743	529	8,272	886	1,340	2,226	10,498
--	-----------------------	-------	-----	-------	-----	-------	-------	--------

THIS PAGE INTENTIONALLY LEFT BLANK



LEOKA Law Enforcement Officers Killed or Assaulted

#### LAW ENFORCEMENT OFFICERS ASSAULTED

A total of **1,732** police officers were reported to be assaulted in Kentucky during 2016. The chart below shows the type of officer activity being performed, type of weapon used in the assault, and type of officer assignment.

Out of the total number of officers assaulted, 615 received personal injury. This number represents 36% of the total number of officers assaulted.

TYPE OF ACTIVITY		TYPE OF WEAPON					ТҮР	E OF AS	SIGNM	IENT			
	TOTAL ASSAULT	FIRE-	KNIFE OR OTHER CUTTING	OTHER DANGER-	HANDS, FISTS,	TWO- OFFICER	ONE-OI VEHI		DETECT SPEC ASSIGN	CIAL		OTHER	
	BY WEAPON	ARM	INSTR- UMENT	OUS WEAPONS	FEET, ETC.	VEHICLE	ALONE	ASSIS- TED	ALONE	ASSIS- TED	ALONE	ASSIS- TED	NOT INDICA- TED
Ambush, no warning	4	0	0	2	2	2	2	0	0	0	6	8	1
Attempting other arrests	272	8	4	40	220	11	113	77	12	5	1	3	16
Burglaries in progress or pursuing burglary suspects	17	0	1	4	12	13	10	4	1	0	9	13	1
Civil disorder (Riot, mass disobedience)	8	0	0	1	7	1	4	1	0	0	0	0	0
Handling, transporting, custody of prisoners	136	1	0	16	119	9	49	45	0	1	0	3	19
Investigating suspicious persons or circumstances	183	16	2	34	131	20	93	43	3	3	2	12	4
Mentally deranged	27	2	0	2	23	7	10	9	1	1	8	3	1
Responding to "Disturbance" calls (Family quarrels, man with gun, etc.)	519	44	9	41	425	134	183	120	5	1	7	6	34
Robberies in progress or pursuing robbery suspects	12	0	0	2	10	24	3	2	0	0	8	4	3
Traffic pursuits and stops	221	8	2	107	104	24	98	52	10	10	0	0	7
All other	333	8	5	96	224	50	102	33	15	10	6	17	104
TOTAL	1,732	87	23	345	1,277	295	667	386	47	31	47	69	190



# ELECTRONIC FINGERPRINTS

#### **Fingerprint Submissions by Facility**

KRS 441.046 mandates that persons in adult or juvenile detention facilities be fingerprinted. KAR 14:010 further defines the responsibility of the Kentucky State Police Automated Fingerprint Identification Section (AFIS) to maintain and store all fingerprint submissions.

When a person is arrested in the state of Kentucky, fingerprint data is captured to populate the individual's criminal history. Within seconds of using a LiveScan machine to submit a set of fingerprints, the person's identity/alias is confirmed and their criminal arrest information is added to any previous record. Their fingerprints are searched against the state wide "Unsolved Cases" latent file, the FBI's federal unsolved latent file, warrants from other states, and the federal criminal database. It is absolutely crucial to submit the best quality fingerprints possible accompanied by arrest data that is accurate. If an arrested individual goes without being fingerprinted or the submitted fingerprints are of poor quality, the arrest will never be added to their criminal record.

The list below shows the number of fingerprints submitted to the Kentucky State Police in 2016 and the facilities that submitted them.

Location	Fingerprinted	Location	Fingerprinted
Adair County Regional Jail	749	Kentucky State Reformatory	324
Adair Youth Development Center	157	Knox County Jail	1,824
Allen County Detention Center	561	LaRue County Detention Center	713
Ballard County Jail	497	Laurel County Detention Center	4,517
Barren County Detention Center	2,375	Leslie Co Detention Center	1,865
Bell County Jail	1,512	Letcher County Jail	551
Big Sandy Regional Detention Center	3,431	Lewis County Jail	445
Boone County Jail	6,466	Lincoln County Jail	2,183
Bourbon County Detention Center	1,618	Lincoln Village Youth Development Center	198
Boyd County Detention Center	2,170	Little Sandy Correctional Complex	80
Boyd Juvenile Detention Center	78	Logan County Jail	1,833
Boyle County Detention Center	2,784	Louisville Metro Corrections	1,560
Breathitt Regional Juvenile Detention Center	151	Louisville Metro Corrections	29,546
Breckinridge County Jail	633	Louisville Metro Corrections	381
Bullitt County Jail	2,852	Luther Luckett Correctional Complex	94
Butler County Jail	434	Madison County Detention Center	3,722
Caldwell County Detention Center	661	Marion County Detention Center	1,520
Calloway County Jail	1,195	Marshall County Detention Center	846
Campbell County Detention Center	8,041	Mason County Detention Center	1,540
Campbell County Regional Juvenile Detention	277	McCracken County Jail	5,139
Carroll County Regional Detention Center	1,360	McCracken Juvenile Detention Center	391
Carter County Jail	759	Meade County Jail	1,115
Casey County Detention Center	850	Monroe County Correctional Center	460
Christian County Jail	4,929	Montgomery County Regional Jail	2,567
Clark County Detention Center	2,241	Muhlenberg County Jail	1,034
Clay Co Detention Center	1,858	Nelson County Jail	1,752
Clinton County Jail	586	Northpoint Training Center	317
Crittenden County Jail	438	Ohio County Jail	991
Daviess County Detention Center	6,247	Oldham County Jail	1,978
Eastern KY Correctional Complex	120	PeeWee Valley Correctional Complex	340
Estill County Jail	600	Pike County Detention Center	2,482

#### Fingerprint Submissions by Facility

Location	Fingerprinted
Fayette County Detention Center	13,143
Fayette County Juvenile Detention	278
Floyd County Detention Center	1,529
Franklin County Detention Center	3,002
Fulton County Detention Center	598
Grant County Detention Center	1,732
Graves County Detention Center	2,266
Grayson County Jail	1,470
Green River Development Correctional Complex	75
Greenup County Detention Center	1,020
Hardin County Detention Center	5,467
Harlan Co Detention Center	1,046
Harrodsburg Police Dept	2
Hart County Jail	968
Henderson County Detention Center	3,337
Hopkins County Detention Center	3,571
Jackson County Jail	389
Jefferson County Youth Center	1,017
Jessamine County Detention Center	2,567
Kenton County Detention Center	9,114
Kentucky River Regional Detention Center	1,023

Location	Fingerprinted
Powell County Jail	744
Pulaski County Detention Center	3,776
Rockcastle County Detention Center	712
Roederer Correctional Complex	3,443
Ross Cash Correctional Complex	262
Rowan County Detention Center	1,169
Russell County Detention Center	725
Scott County Detention Center	2,315
Shelby County Detention Center	2,804
Simpson County Detention Center	1,048
Taylor County Jail	1,241
Three Forks Detention Center	2,039
Todd County Jail	587
Union County Jail	618
Warren County Detention Center	7,014
Warren County Regional Juvenile	211
Wayne County Jail	1,352
Webster County Detention Center	315
Western Kentucky Correctional Complex	159
Whitley County Jail	1,851
Woodford County Detention Center	1,166

Total:

216,103

405

THIS PAGE INTENTIONALLY LEFT BLANK



The following language may be found throughout this publication and should be interpreted as defined below:

All Other Agencies: Other law enforcement personnel that submitted data in a county or jurisdiction.

All Other Offenses (Group-B Crimes): All crimes that are not Group "A" offenses and not included in one of the specifically named Group "B" crime categories.

**Animal Cruelty Offenses:** Intentionally, knowingly, or recklessly taking an action that mistreats or kills any animal without just cause, such as torturing, tormenting, mutilation, maiming, poisoning, or abandonment. Included are instances of duty to provide care, e.g., shelter, food, water, care if sick or injured; transporting or confining an animal in a manner likely to cause injury or death; causing an animal to fight with another; inflicting excessive or repeated unnecessary pain or suffering, e.g., uses objects to beat or injure an animal.

**Arson:** To unlawfully and intentionally damage or attempt to damage any real or personal property by fire or incendiary device.

Assault Offenses: An unlawful attack by one person upon another.

**Bad Checks:** Knowingly and intentionally writing and/or negotiating checks drawn against insufficient or nonexistent funds.

**Bribery:** The offering, giving, receiving, or soliciting of anything of value (i.e., a bribe, gratuity, or kickback) to sway the judgment or action of a person in a position of trust or influence.

**Burglary / Breaking and Entering:** The unlawful entry into a building or other structure with the intent to commit a felony or a theft.

**Cleared by Arrest:** Offense reports in NIBRS may be closed by an agency, but not necessarily cleared. For federal reporting purposes, agencies can only clear a case by the following: (1) Cleared by an Arrest, or (2) Exceptionally Cleared due to Death of Offender, Prosecution Declined, In Custody of Other Jurisdiction, Victim Refused to Cooperate, or Juvenile/No Custody.

**Counterfeiting / Forgery:** The altering, copying, or imitation of something, without authority or right, with the intent to deceive or defraud by passing the copy or thing altered or imitated as that which is original or genuine or the selling, buying, or possession of an altered, copied, or imitated thing with the intent to deceive or defraud.

**Curfew/Loitering/Vagrancy Violations:** The violation of a court order, regulation, ordinance, or law requiring the withdrawal of persons from the streets or other specified areas; prohibiting persons from remaining in an area or place in an idle or aimless manner; or prohibiting persons from going from place to place without visible means of support.

Day: Concerning criminal activity, the term "Day" is considered to be between the hours of 6:00am and 6:00pm.

<sup>\*</sup>Many of the definitions within this glossary were acquired from the U.S. Department of Justice publication: August 2000 National Incident Based Reporting System – Volume 1

**Destruction / Damage / Vandalism of Property:** To willfully or maliciously destroy, damage, deface, or otherwise injure real or personal property without the consent of the owner or the person having custody or control of it.

**Disorderly Conduct:** Any behavior that tends to disturb the public peace or decorum, scandalize the community, or shock the public sense of morality.

**Driving Under the Influence:** Driving or operating a motor vehicle or common carrier while mentally or physically impaired as the result of consuming an alcoholic beverage or using a drug or narcotic.

**Drug / Narcotic Offenses:** The violation of laws prohibiting the production, distribution, and/or use of certain controlled substances and the equipment or devices utilized in their preparation and/or use.

**Drunkenness:** To drink alcoholic beverages to the extent that one's mental faculties and physical coordination are substantially impaired.

**Embezzlement:** The unlawful misappropriation by an offender to his/her own use or purpose of money, property, or some other thing of value entrusted to his/her care, custody, or control.

**Extortion / Blackmail:** To unlawfully obtain money, property, or any other thing of value, either tangible or intangible, through the use or threat of force, misuse of authority, threat of criminal prosecution, threat of destruction of reputation or social standing, or through other coercive means.

**Family Offenses, Nonviolent:** Unlawful, nonviolent acts by a family member (or legal guardian) that threaten the physical, mental, or economic well-being or morals of another family member and that are not classifiable as other offenses, such as Assault, Incest, Statutory Rape, etc.

**Fraud Offenses:** The intentional perversion of the truth for the purpose of inducing another person or other entity in reliance upon it to part with something of value or to surrender a legal right.

**Gambling Offenses:** To unlawfully bet or wager money or something else of value; assist, promote, or operate a game of chance for money or some other stake; possess or transmit wagering information; manufacture, sell, purchase, possess, or transport gambling equipment, devices, or goods; or tamper with the outcome of a sporting event or contest to gain a gambling advantage.

**Group–A Crimes:** The offenses in this group fall within NIBRS format and consist of twenty-two categories that are considered to be more serious crimes:

- Arson, Assault Offenses, Bribery, Burglary/Braking and Entering, Counterfeiting/Forgery,

Destruction/Damage/Vandalism of Property, Drug/Narcotic Offenses, Embezzlement, Extortion/Blackmail, Fraud Offenses, Gambling Offenses, Homicide Offenses, Kidnapping/Abduction, Larceny/Theft Offenses, Motor Vehicle Theft, Pornography/Obscene Material, Prostitution Offenses, Robbery, Sex Offenses – Forcible, Sex Offenses – NonForcible, Stolen Property Offenses (Receiving, etc.), and Weapon Law Violations.

\*Many of the definitions within this glossary were acquired from the U.S. Department of Justice publication: August 2000 National Incident Based Reporting System – Volume 1

**Group–B Crimes:** The offenses in this group fall within NIBRS format and consist of eleven categories that are considered to be less severe crimes:

- Bad Checks, Curfew/Loitering/Vagrancy Violations, Disorderly Conduct, Driving Under the Influence, Drunkenness, Family Offenses–Nonviolent, Liquor Law Violations, Peeping Tom, Runaway, Trespass of Real Property, and All Other Offenses.

Homicide Offenses: The killing of one human being by another.

In NIBRS, law enforcement agencies collect detailed data regarding individual crime incidents and arrests and submit them in separate reports using prescribed data elements and data values to describe each incident and arrest. Therefore, NIBRS involves incident-based reporting.

**Human Trafficking Offenses:** The inducement of a person to perform a commercial sex act, or labor, or services, through force, fraud, or coercion. Human trafficking has also occurred if a person under 18 years of age has been induced, or enticed, regardless of force, fraud, or coercion, to perform a commercial sex act.

Jurisdiction: Jurisdiction means any particular area in which an agency works.

**Kidnapping / Abduction:** The unlawful seizure, transportation, and/or detention of a person against his/her will or of a minor without the consent of his/her custodial parent(s) or legal guardian.

**Larceny / Theft Offenses:** The unlawful taking, carrying, leading, or riding away of property from the possession or constructive possession of another person.

**Liquor Law Violations:** The violation of laws or ordinances prohibiting the manufacture, sale, purchase, transportation, possession, or use of alcoholic beverages.

Motor Vehicle Theft: The theft of a motor vehicle.

**NIBRS Agencies:** National Incident Based Reporting agencies – These agencies have met the FBI requirements for NIBRS based crime data submission. This is based on Group A and Group B crimes as defined by the FBI. These agencies send their information in electronic format to the Kentucky State Police.

Night: Concerning criminal activity, the term "Night" is considered to be between the hours of 6:00pm and 6:00am.

**Part I Crimes:** The offenses in this group fall within Summary format and consist of eight categories that are considered to be more serious crimes:

- Aggravated Assault, Arson, Auto Theft, Burglary, Forcible Rape, Larceny–Theft (Except Auto), Murder, and Robbery.

\*Many of the definitions within this glossary were acquired from the U.S. Department of Justice publication: August 2000 National Incident Based Reporting System – Volume 1

**Part II Crimes:** The offenses in this group fall within Summary format and consist of twenty categories that are considered to be less severe crimes:

- Curfew & Loitering Laws, Disorderly Conduct, Driving Under Influence, Drunkenness, Embezzlement, Forgery & Counterfeiting, Fraud, Gambling, Liquor Laws, Manslaughter by Negligence, Narcotic Drug Laws, Offenses Against Family, Other Assaults, Prostitution & Commercialized Vice, Runaways, Sex Offenses (Except Forcible Rape & Prostitution), Possession, Vandalism, Weapons–Carrying, Possession, etc., and All Other Offenses (Except Traffic).

Peeping Tom: To secretly look through a window, doorway, keyhole, or other aperture for the purpose of voyeurism.

**Pornography** / **Obscene Material:** The violation of laws or ordinances prohibiting the manufacture, publishing, sale, purchase, or possession of sexually explicit material, e.g., literature or photographs.

Prostitution Offenses: To unlawfully engage in or promote sexual activities for profit.

**Robbery:** The taking or attempting to take anything of value under confrontational circumstances from the control, custody, or care of another person by force or threat of force or violence and/or by putting the victim in fear of immediate harm.

**Runaway:** A person under 18 years of age who has left home without the permission of his/her parent(s) or legal guardian.

**Sex Offenses – Forcible:** Any sexual act directed against another person, forcibly and/or against that person's will or not forcibly or against the person's will in instances where the victim is incapable of giving consent.

Sex Offenses – Non-Forcible: Unlawful, non-forcible sexual intercourse.

**Stolen Property Offenses (Receiving, etc.):** Receiving, buying, selling, possessing, concealing, or transporting any property with the knowledge that it has been unlawfully taken, as by Burglary, Embezzlement, Fraud, Larceny, Robbery, etc.

**Summary Agencies:** Agencies that have not met the FBI NIBRS certification. These agencies submit their statistical crime data to the Kentucky State Police as Part I and Part II crimes.

**Weapon Law Violations:** The violation of laws or ordinances prohibiting the manufacture, sale, purchase, transportation, possession, concealment, or use of firearms, cutting instruments, explosives, incendiary devices, or other deadly weapons.

\*Many of the definitions within this glossary were acquired from the U.S. Department of Justice publication: August 2000 National Incident Based Reporting System – Volume 1